imall

Chipsmall Limited consists of a professional team with an average of over 10 year of expertise in the distribution of electronic components. Based in Hongkong, we have already established firm and mutual-benefit business relationships with customers from, Europe, America and south Asia, supplying obsolete and hard-to-find components to meet their specific needs.

With the principle of "Quality Parts, Customers Priority, Honest Operation, and Considerate Service", our business mainly focus on the distribution of electronic components. Line cards we deal with include Microchip, ALPS, ROHM, Xilinx, Pulse, ON, Everlight and Freescale. Main products comprise IC, Modules, Potentiometer, IC Socket, Relay, Connector. Our parts cover such applications as commercial, industrial, and automotives areas.

We are looking forward to setting up business relationship with you and hope to provide you with the best service and solution. Let us make a better world for our industry!



Contact us

Tel: +86-755-8981 8866 Fax: +86-755-8427 6832 Email & Skype: info@chipsmall.com Web: www.chipsmall.com Address: A1208, Overseas Decoration Building, #122 Zhenhua RD., Futian, Shenzhen, China



ABBTM-NVC-EVK



RoHS

Compliant

HARDWARE DESCRIPTION:

ABBTM-NVC-EVK Bluetooth module evaluation kit is designed to facilitate engineering evaluation of Abracon's ABBTM-NVC-MDCSxx Bluetooth modules. The kit includes one main board, one Bluetooth module at the customer's choice and the corresponding adaptor board.

Ordering Information:

Description
Kit includes 1 main board;1 ABBTM-NVC-MDCS42A adaptor board with 1pc ABBTM-NVC-MDCS42A mounted on the adaptor board; Mini B USB cable
Kit includes 1 main board;1 ABBTM-NVC-MDCS56 adaptor board with 1pc ABBTM-NVC-MDCS56 mounted on the adaptor board; Mini B USB cable
Kit includes 1 main board;1 ABBTM-NVC-MDCS71 adaptor board with 1pc ABBTM-NVC-MDCS71 mounted on the adaptor board; Mini B USB cable
Kit includes 1 main board;1 ABBTM-NVC-MDCS71-MESH adaptor board with 1pc ABBTM-NVC-MDCS71-MESH mounted on the adaptor board; Mini B USB cable
Evaluation kit main board
ABBTM-NVC-MDCS42A adaptor board, BT module is mounted on board
ABBTM-NVC-MDCS56 adaptor board, BT module is mounted on board
ABBTM-NVC-MDCS71 adaptor board, BT module is mounted on board
ABBTM-NVC-MDCS71-MESH adaptor board, BT module is mounted on board

Note *: In order to evaluate the functionality of the CSR mesh Network, multiple devices need to be pair necessitating the procurement of multiple Evaluation units.

EVALUATION KIT MAIN BOARD:

The interfaces of the evaluation kit main board (ABBTM-NVC-BM-EVK) includes: DB9 RS232, USB UART (please visit http://www.ftdichip.com/Drivers/VCP.htm for latest driver), 3.5mm jack audio input/output, several buttons, LEDs.

In addition, mounting places are reserved on the main board for soldering the Apple authentication coprocessor (2.0B or 2.0C). So it can also be used as a demo or test platform of Abracon's iAP over Bluetooth solutions.

The main board also contains SPK_OUT and MIC_IN jack. There's audio amplifier converting the differential audio output from the Bluetooth module to single-ended, which can be output directly to a common 3.5mm headphone. And with on board MIC bias circuits, a microphone can be inserted directly




Figure 1: Evaluation Kit Main Board: ABBTM-NVC-MB-EVK





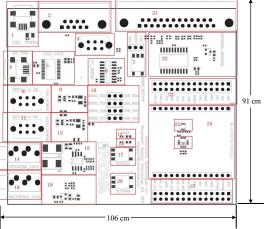
ABBTM-NVC-EVK





COMPONENT DESCRIPTION:

Figure 2: Evaluation Kit Main Board Layou



- 1. USB power & virtual COM: Mini B socket to power the board. And if USB to COM chip (label by 4) is mounted, it also acts as a virtual COM port (USB to COM, a driver for Windows is needed).
- 2. DB9 port: This can be used to connect to a RS232 COM port.
- 3. DCE, DTE switch: Switches the connections of the TX and RX signals to the DB9's pin 2&3.
- 4. USB connection to the adapter board: Mini B socket connect the USB D+/- to the adapter board sockets. With proper firmware, the Bluetooth module can act as a USB HID device, or USB CDC device (so a virtual COM port to Bluetooth SPP is achieved). And DFU (device firmware update) works on this port.
- 5. USB UART IC, FTDI's FT232.
- 6. RS232 level shift chip for the DB9 RS232 port.
- 7. Reset button and Jumper: Reset button to reset the Bluetooth module on adapter board. The jumper set if it's a high level or low level trigger reset. Please also connect the "RESET" jumper in connector "23".
- 8. Digital power switch: Switch for main 3.3v power supply. When switched to "ON" position, the corresponding LED will light.
- 9. Digital power circuits: Power supply to adapter board and on board digital circuits.
- 10. Jumper selector for COM connection: Route the UART from the adapter board to DB9 or USB UART port.
- 11. Audio power switch: Switch for the 3.3v power supply of the audio headphone amplifier. It is also used as the mic bias. When switched to "ON" position, the corresponding LED will light.
- 12. Audio power circuits. Power the on board audio amplifier and MIC Bias.
- 13. AUX LED 1: Connect to PIO2 of the adapter board. The function depends on firmware.
- 14. 3.5mm audio output jack.
- 15. Audio headphone amplifier. The differential audio output from the adapter board (connector labeled as 27) is amplified and output to the 3.5mm jack
- 16. AUX LED 2: Connect to PIO3 of the adapter board. The function depends on firmware..
- 17. Button1: Connect to PIO3 of the adapter board.
- 18. Audio input jack: mic input
- 19. Microphone Bias circuit: Connect a microphone in 3.5mm jack and the signals are processed and routed to MIC_LN,MIC_LP of the adapter board.
- 20. Button2: Connect to PIO4 of the daughter board.
- 21. DB25 parallel connector, for Abracon internal use only.
- 22. Parallel port circuits.
- 23. Jumpers to connect/disconnect signals to adapter board.
- 24. The socket of adapter board.
- 25. Mount place for Apple's Authentication Coprocessor: 2.0C.
- 26. Mount place for Apple's Authentication Coprocessor: 2.0B.
- 27. Jumpers to connect/disconnect signals to adapter board.





ABBTM-NVC-EVK



RoHS

Compliant

FUNCTIONAL DESCRIPTION – SWITCH AND JUMPER SETTIN

Power Switch (As shown in the red line to toggle switch)




Figure 3: Power switch

DB9 or USB-COM selection (jumper connections as shown in red line connect to DB9)



Figure 4: RS232 jumper connect

DB9 or USB-COM selection (jumper connections as shown in red line connect to USB-COM)



Figure 5: USB to serial jumper connect

When use DB9, Switch to "DTE" if the EVK acts as a DTE




Figure 6: RS232 toggle switch (DTE)

ABRACON IS ISO 9001:2008 CERTIFIED





ABBTM-NVC-EVK



When use DB9, Switch to "DTE" if the EVK acts as a DTE




Figure 7 : RS232 toggle switch (DCE)

Jumper for feeding a high level to the daughter board's RESET when push RESET button.



Figure 8: Jumper setting for high effective RESET

Jumper for feeding a low level to the daughter board's RESET when push RESET button



Figure 9: Jumper setting for low effective RESET

ABRACON IS ISO 9001:2008 CERTIFIED

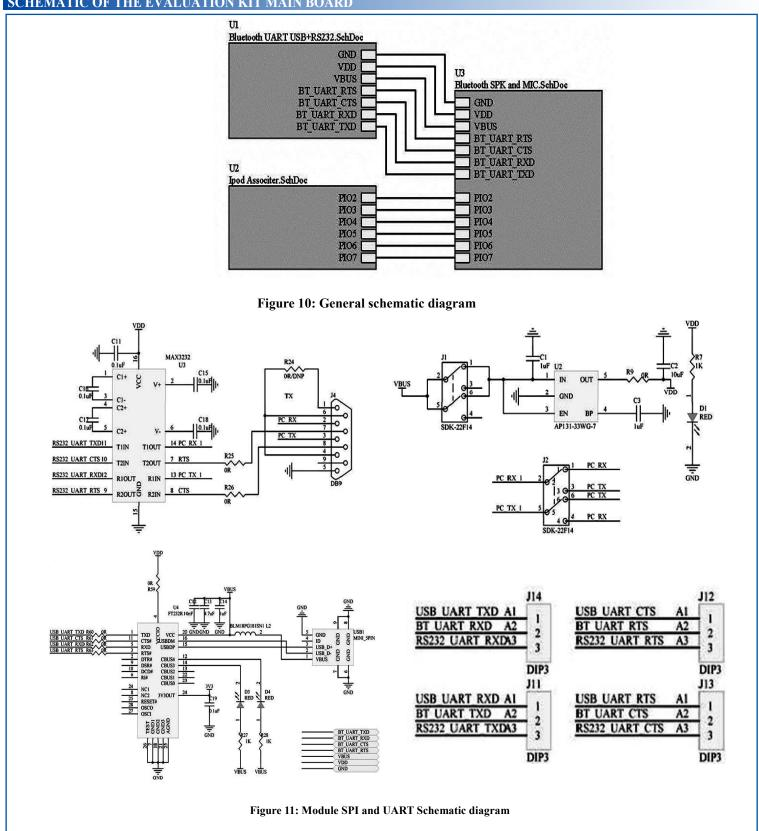


ABBTM-NVC-EVK



Pb

 \triangleright SCHEMATIC OF THE EVALUATION KI BOAR



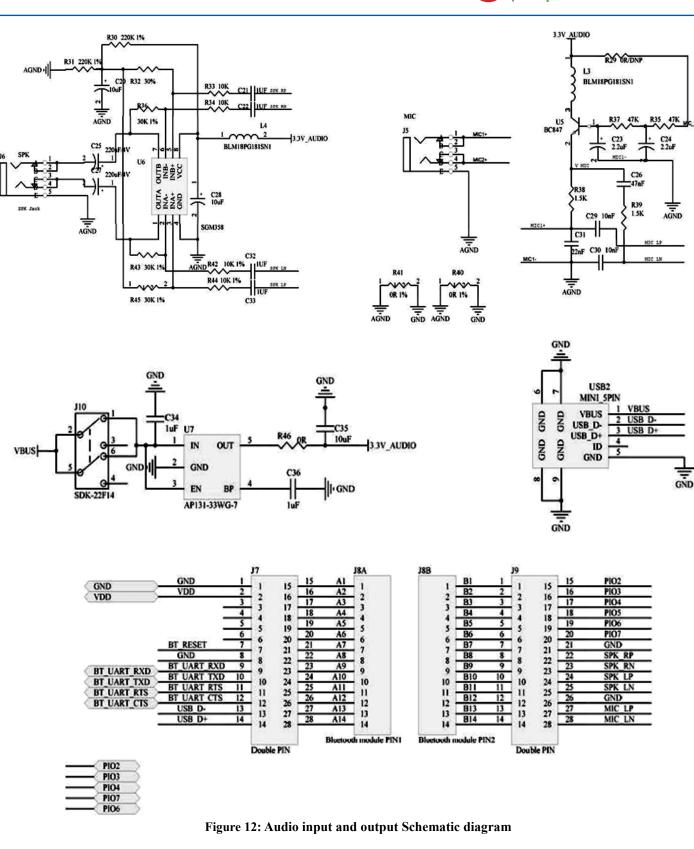
ABRACON IS ISO 9001:2008 CERTIFIED





ABBTM-NVC-EVK





ABRACON IS ISO 9001:2008 CERTIFIED



ABBTM-NVC-EVK



RoHS

Compliant

(Pb

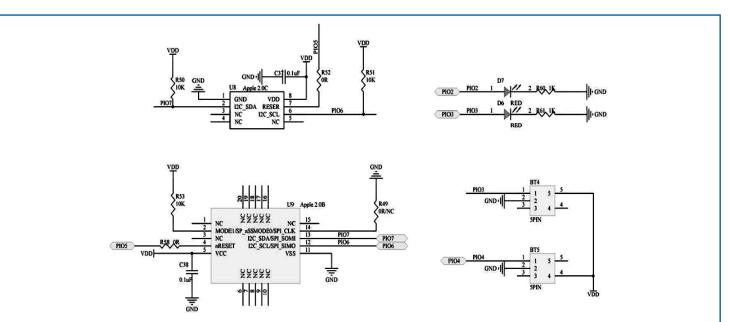



Figure 13: Apple authentication, button and LED Apple authentication

TOP SILK-SCREEN FIGURE



ISO 9001:2008 CERTIFIED



Ph. 949.546.8000 | Fax. 949.546.8001 Visit www.abracon.com for Terms and Conditions of Sale

ABBTM-NVC-EVK



ADAPTOR BOARDS

Different adaptor boards are used to mate with the evaluation kit main board.



Figure 15: ABBTM-NVC-MDCS42A-CON (47.5 x 33mm)



Figure 17: ABBTM-NVC-MDCS71-MESH-CON (41 x 33mm)



RoHS

Compliant

Figure 16: ABBTM-NVC-MDCS71-CON (41 x 33mm)



Figure 18: ABBTM-NVC-MDCS56-CON (49 x 33.5mm)





ABBTM-NVC-EVK



SERIAL INTERFACE COMMUNICATION

In this demo we use a tool "AccessPort" (Freeware, can be downloaded here http://www.sudt.com/en/ap/index.html) to access the COM ports in Windows. Customers can use other tools (such as HypterTerminal) in a similar way.

1. Set the proper settings of the RS232 port.

AccessPort - COM84(256000,N,8,1) Closed	S AccessPort - COM1(9600,N,8,1) Opened
File Edit View Monitor Tools Operation Help	File 😘 Options
File Configuration Configuration Configuration Configuration Hex Char Send-> Hex Bain Text Real Time Send Clear DTR	General Byent Control Flow Control Timeout Control Monitor Control Serial Port Settings Port: COMI Baud Rate Parity Bit: Buta Bit: Buffer Sire: Bits: Buffer Sire: Buffer Sire: Bits: But Bit: Buffer Sire: Sent Sent
Configurate the application parameter Tx 0 Rx 0 COM84(25)	OK Prompt for saving when application start Cancel

Figure 19: Access port main window

Figure 20: "COM" port settings

RoHS

Compliant

2. When an adapter board (a ABBTM-NVC-MDCS42-CON is used here) plugged and the power is switch on, it might show,

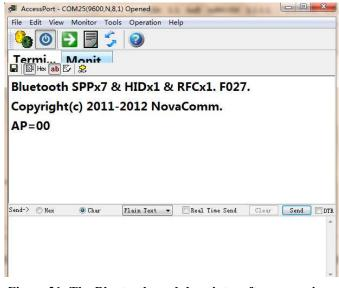


Figure 21: The Bluetooth module prints software version and status when power on



3. Send a command to make the module discoverable. ("BC:MD=01", refer to ACCI documents)





ABBTM-NVC-EVK

	AccessPort - COM25(9600,N,8,1) Opened	
	Termi Monit	
	Bluetooth SPPx7 & HIDx1 & RFCx1. F027.	
	Copyright(c) 2011-2012 NovaComm.	
	AP=00	
	Send-> Hex OChar Flain Text - Real Time Send Clear Send DIR	
	BC:MD=01	
	Comm Status CTS JDSR KING RLSD (CD) CTS Hold DSR Hold RLSD Hold	
	Ready Tx 10 Rx 166 COM25(96)	
	Figure 22: In send box type "BC:MD=01 <return>" and click "Send" bu</return>	tton
	AccessPort - COM25(9600,N,8,1) Opened File Edit View Monitor Tools Operation Help	
	Termi Monit ■ ■ +∞ ab ♡ 2	
	Bluetooth SPPx7 & HIDx1 & RFCx1. F027.	
	Copyright(c) 2011-2012 NovaComm.	
	AP=00 OK	
	Send-> Hex @ Char Plain Text - Real Time Send Clear Send DIR	
	BC: MD=01	
	Comm Status CTS JDSR RING RLSD (CD) CTS Hold DSR Hold RLSD Hold	
	Ready Tx 20 Rx 170 COM25(96(
	Figure 23: The Blutooth module reports "OK<cr><lf>" so it's discovera</lf></cr> Note: <cr><fl> is the terminator of command line</fl></cr>	ble now
Abracc failure	CENTION: Abracon Corporation's products are COTS – Commercial-Off-The-Shelf products; suitable for Commercial, Industrial and, who acon's products are not specifically designed for Military, Aviation, Aerospace, Life-dependant Medical applications or any application require could result in loss of life and/or property. For applications requiring high reliability and/or presenting an extreme operating environment acon Corporation is required. Please contact Abracon Corporation for more information.	uiring high reliability where component
1101400	2 Foreday, Suite# D Imina C/	92618 Revised: 03.10.15
	ABRACON IS ISO 9001:2008 CERTIFIED ABRACON LLC Ph. 949.546.8000 Fax. 949.546 Visit www.abracon.com for Te	5.8001