

Chipsmall Limited consists of a professional team with an average of over 10 year of expertise in the distribution of electronic components. Based in Hongkong, we have already established firm and mutual-benefit business relationships with customers from, Europe, America and south Asia, supplying obsolete and hard-to-find components to meet their specific needs.

With the principle of "Quality Parts, Customers Priority, Honest Operation, and Considerate Service", our business mainly focus on the distribution of electronic components. Line cards we deal with include Microchip, ALPS, ROHM, Xilinx, Pulse, ON, Everlight and Freescale. Main products comprise IC, Modules, Potentiometer, IC Socket, Relay, Connector. Our parts cover such applications as commercial, industrial, and automotives areas.

We are looking forward to setting up business relationship with you and hope to provide you with the best service and solution. Let us make a better world for our industry!



Contact us

Tel: +86-755-8981 8866 Fax: +86-755-8427 6832

Email & Skype: info@chipsmall.com Web: www.chipsmall.com

Address: A1208, Overseas Decoration Building, #122 Zhenhua RD., Futian, Shenzhen, China









SURFACE MOUNT DISPLAY

Part Number: ACDA03-41SEKWA-F01

Super Bright Orange

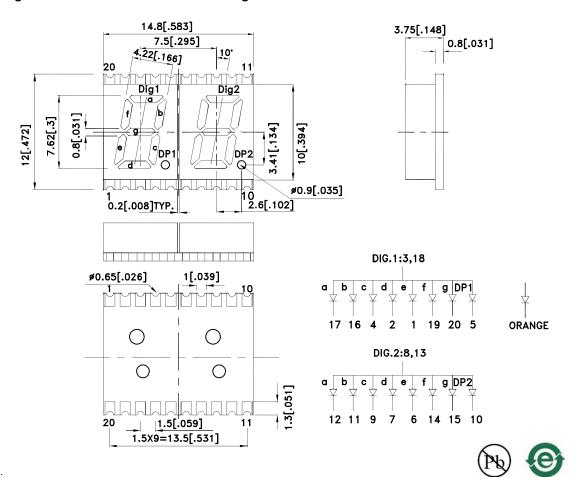
Features

- 0.3 inch digit height.
- Low current operation.
- Excellent character appearance.
- Mechanically rugged.
- Package :300pcs / reel.
- Gray face, white segment.
- Moisture sensitivity level : level 2a.
- RoHS compliant.

Description

The Super Bright Orange device is made with AlGaInP (on GaAs substrate) light emitting diode chip.

Package Dimensions& Internal Circuit Diagram



Notes:

- 1. All dimensions are in millimeters (inches), Tolerance is ±0.25(0.01")unless otherwise noted.
- 2. The specifications, characteristics and technical data described in the datasheet are subject to change without prior notice.

3. The gap between the reflector and PCB shall not exceed 0.25mm.

 SPEC NO: DSAG0221
 REV NO: V.10A
 DATE: NOV/08/2011
 PAGE: 1 OF 5

 APPROVED: WYNEC
 CHECKED: Joe Lee
 DRAWN: Y.H.Wu
 ERP: 1352000309

Selection Guide

Part No.	Dice	Lens Type	lv (ucd) [1] @ 10mA		Description	
			Min.	Тур.		
ACDA03-41SEKWA-F01	Super Bright Orange (AlGaInP)	White Diffused	21000	46000	Common Anode, Rt.	
Nebrico Free North	cape: 1.ig.it c.a.i.gc (: i.ca.ii.)		*5600	*11000	Hand Decimal.	

Electrical / Optical Characteristics at TA=25°C

Symbol	Parameter	Device	Тур.	Max.	Units	Test Conditions
λpeak	Peak Wavelength	Super Bright Orange	610		nm	IF=20mA
λD [1]	Dominant Wavelength	Super Bright Orange	601		nm	IF=20mA
Δλ1/2	Spectral Line Half-width	Super Bright Orange	29		nm	IF=20mA
С	Capacitance	Super Bright Orange	15		pF	VF=0V;f=1MHz
VF [2]	Forward Voltage	Super Bright Orange	2.1	2.5	V	I=20mA
lR	Reverse Current	Super Bright Orange		10	uA	V _R =5V

- Notes:
 1.Wavelength: +/-1nm.
 2. Forward Voltage: +/-0.1V.
 3. Wavelength value is traceable to the CIE127-2007 compliant national standards.

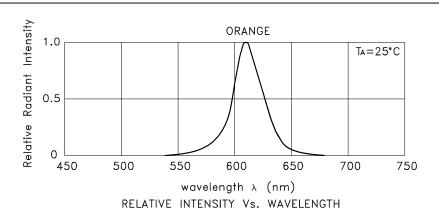
Absolute Maximum Ratings at TA=25°C

Parameter	Super Bright Orange	Units	
Power dissipation	75	mW	
DC Forward Current	30	mA	
Peak Forward Current [1]	195	mA	
Reverse Voltage	5	V	
Operating / Storage Temperature	-40°C To +85°C		

Note: 1. 1/10 Duty Cycle, 0.1ms Pulse Width.

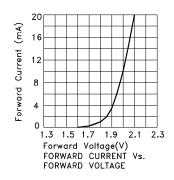
SPEC NO: DSAG0221 **REV NO: V.10A DATE: NOV/08/2011** PAGE: 2 OF 5 APPROVED: WYNEC **CHECKED:** Joe Lee DRAWN: Y.H.Wu ERP: 1352000309

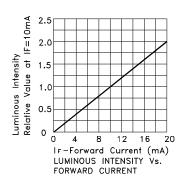
^{1.} Luminous intensity/ luminous Flux: +/-15%.
*Luminous intensity value is traceable to the CIE127-2007 compliant national standards.

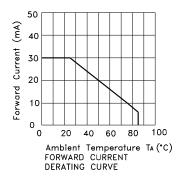


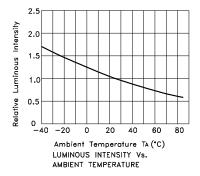
Super Bright Orange

ACDA03-41SEKWA-F01



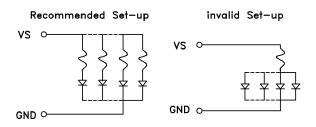






CIRCUIT DESIGN NOTES

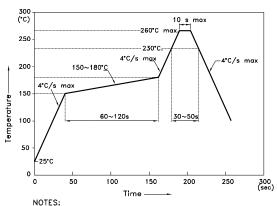
- 1.Protective current—limiting resistors may be necessary to operate the Displays.
- 2.LEDs mounted in parallel should each be placed in series with its own current—limiting resistor.



SPEC NO: DSAG0221 APPROVED: WYNEC REV NO: V.10A CHECKED: Joe Lee DATE: NOV/08/2011 DRAWN: Y.H.Wu PAGE: 3 OF 5 ERP: 1352000309

ACDA03-41SEKWA-F01

Reflow Soldering Profile For Lead-free SMT Process.



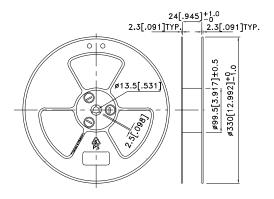
- NOTES:

 1.We recommend the reflow temperature 245°C(+/-5°C).The maximum soldering temperature should be limited to 260°C. 2.Don't cause stress to the epoxy resin while it is exposed to high temperature.
 3.Number of reflow process shall be 2 times or less.

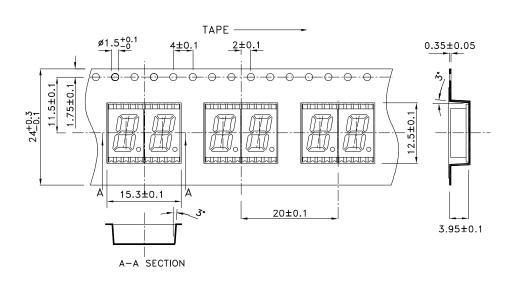
Recommended Soldering Pattern (Units: mm; Tolerance: ± 0.15)

1.5X9 = 13.5

Reel Dimension



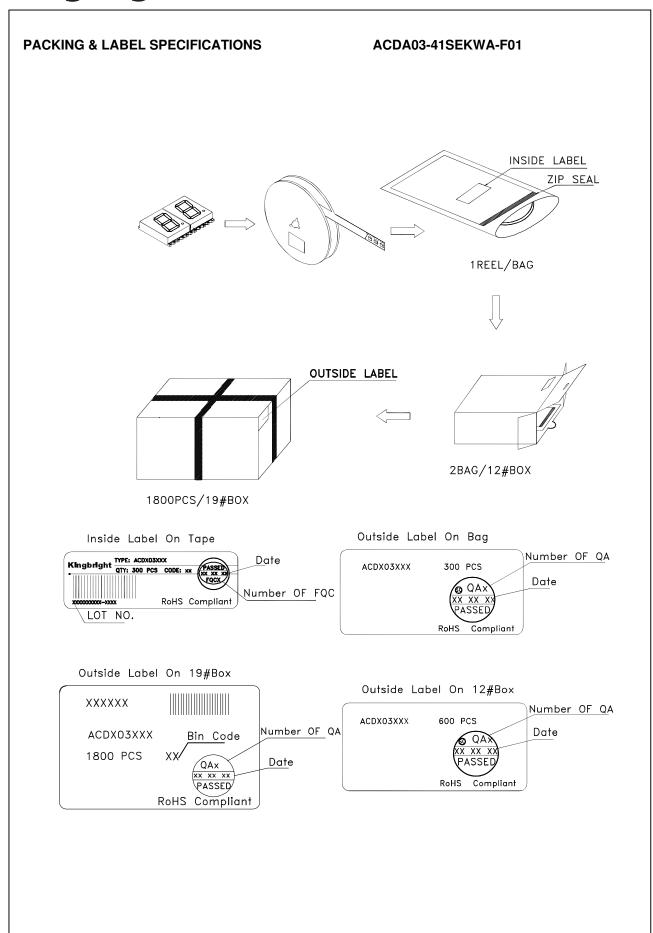
Tape Specifications (Units:mm)



SPEC NO: DSAG0221 **APPROVED: WYNEC**

REV NO: V.10A CHECKED: Joe Lee **DATE: NOV/08/2011** DRAWN: Y.H.Wu

PAGE: 4 OF 5 ERP: 1352000309



SPEC NO: DSAG0221 APPROVED: WYNEC REV NO: V.10A CHECKED: Joe Lee DATE: NOV/08/2011 DRAWN: Y.H.Wu PAGE: 5 OF 5 ERP: 1352000309