imall

Chipsmall Limited consists of a professional team with an average of over 10 year of expertise in the distribution of electronic components. Based in Hongkong, we have already established firm and mutual-benefit business relationships with customers from, Europe, America and south Asia, supplying obsolete and hard-to-find components to meet their specific needs.

With the principle of "Quality Parts, Customers Priority, Honest Operation, and Considerate Service", our business mainly focus on the distribution of electronic components. Line cards we deal with include Microchip, ALPS, ROHM, Xilinx, Pulse, ON, Everlight and Freescale. Main products comprise IC, Modules, Potentiometer, IC Socket, Relay, Connector. Our parts cover such applications as commercial, industrial, and automotives areas.

We are looking forward to setting up business relationship with you and hope to provide you with the best service and solution. Let us make a better world for our industry!



Contact us

Tel: +86-755-8981 8866 Fax: +86-755-8427 6832 Email & Skype: info@chipsmall.com Web: www.chipsmall.com Address: A1208, Overseas Decoration Building, #122 Zhenhua RD., Futian, Shenzhen, China





Data Sheet

Total Power: 40 Watts Input Voltage: 12 V, 24 V or 48 V # of Outputs: Single, Dual

SPECIAL FEATURES

- Encapsulated
- Wide 4:1 input range
- 1" x 2" DIP package
- 1500 Vdc I/O isolation
- Single and Dual output
- OCP, OVP, OTP protection
- Remote On/Off
- High efficiency 91%
- Operating temp. range –40°C to +85 °C (with derating)

SAFETY

- UL/cUL 60950-1 (CSA)
- IEC/EN 60950-1



Electrical Specifications

Input		
Input range	9 to 36 Vdc; 18 to 75 Vdc	
Efficiency ²	90% @ 5 Vo	
Output		
Voltage tolerance	±1.0%	
Line regulation	±0.5%	
Load regulation	Single output: ±0.5% Dual output: ±1.0%	
Noise/ripple	3.3 Vo, 5 Vo: 100 mV Others: 150 mV	
OCP and S/C protection	Hiccup	
Over voltage protection	Latched	
OTP protection	Latched	
Switching frequency	24 Vdc: 286 KHz Others: 320 KHz	
Temperature coefficient	±0.02 /°C	
Isolation		
I/O isolation	1500 Vdc min.	
Insulation resistance	1000 Mohm	
Insulation capacitance	1500 pF	

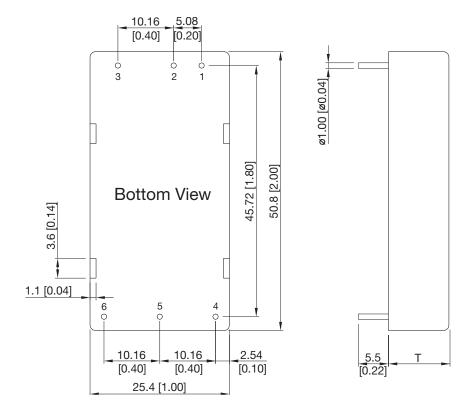
Environmental Specifications		
Operating ambient temperature range -40 °C to +85 °C		
Storage temperature	-50 °C to +125 °C	
Humidity 5% to 95% (non-condensing)		
Calculated MTBF	328 Khrs	



40 Watts



Mechanical Drawings



Pin Connectors			
Pin No.	Single Output Dual Output		
1	+Vin +Vin		
2	-Vin	-Vin	
3	Remote On/Off	Remote On/Off	
4	+Vout	+Vout	
5	-Vout	Common	
6	Trim	-Vout	

T: 11.0 mm (0.43 inch) for 24 V Output Models T: 10.2 mm (0.40 inch) for Other Output Models

All dimensions in mm (inches)Tolerance: X.X±0.25 (X.XX±0.01)

V.XX±0.13 (X.XXX±0.005)
Pin diameter Ø 1.0 ±0.05 (0.04±0.002)

Physical Characteristics		
Case Size (24 V Output) 50.8 x 25.4 x 11 mm (2.0 x 1.0 x 0.43 inches)		
Case Size (Other Output) 50.8 x 25.4 x 10.2 mm (2.0 x 1.0 x 0.40 inches)		
Case Material Aluminium Alloy, Black Anodized Coating		
Base Material	FR4 PCB (flammability to UL 94V-0 rated)	
in Material Copper Alloy with Gold Plate Over Nickel Subplate		
Weight	30 g	

Ordering Information

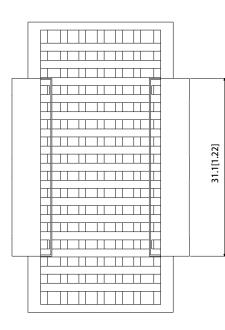
Ordening information				
Model Number	Input Voltage	Output 1 Voltage	Output 2 Voltage	Maximum Power
AEE08F18-L	9 - 36 V	3.3 V @ 8 A		26.4 W
AEE08A18-L	9 - 36 V	5 V @ 8 A		40 W
AEE03B18-L	9 - 36 V	12 V @ 3.33 A		40 W
AEE02C18-L	9 - 36 V	15 V @ 2.67 A		40 W
AEE01H18-L	9 - 36 V	24 V @ 1.67 A		40 W
AEE01BB18-L	9 - 36 V	12 V @ 1.67 A	-12 V @ 1.67 A	40 W
AEE01CC18-L	9 - 36 V	15 V @ 1.33 A	-15 V @ 1.33 A	40 W
AEE08F36-L	18 - 75 V	3.3 V @ 8 A		26.4 W
AEE08A36-L	18 - 75 V	5 V @ 8 A		40 W
AEE03B36-L	18 - 75 V	12 V @ 3.33 A		40 W
AEE02C36-L	18 - 75 V	15 V @ 2.67 A		40 W
AEE01H36-L	18 - 75 V	24 V @ 1.67 A		40 W
AEE01BB36-L	18 - 75 V	12 V @ 1.67 A	-12 V @ 1.67 A	40 W
AEE01CC36-L	18 - 75 V	15 V @ 1.33 A	-15 V @ 1.33 A	40 W

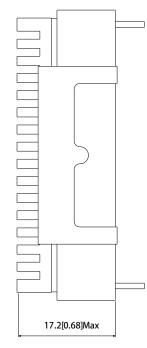
To order the converter with heatsink, please add a suffix –HS (e.g. AEE08F18-LHS) to order code.



Mechanical Drawings

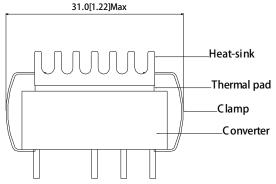
Heatsink (Option -HS)





The advantages of adding a heatsink are:

- 1. To help heat dissipation and increase the stability and reliability of DC/DC converters at high operating temperature atmosphere.
- 2. To upgrade the operating temperature of DC/DC converters, please refer to Derating Curve.



Physical Characteristics		
Heatsink Material:	Aluminum	
Finish:	Black Anodized Coating	
Weight:	9 g	

Notes:

1. All specifications are subject to change without notice. Mechanical drawings are for reference only. 2. Warranty: 3 yr

3. Label and logo appearance may vary from what is shown on mechanical drawings.

WORLDWIDE OFFICES

Europe (UK)

Americas

2900 S.Diablo Way

Tempe, AZ 85282

+1 888 412 7832

USA

Waterfront Business Park Merry Hill, Dudley West Midlands, DY5 1LX United Kingdom +44 (0) 1384 842 211

Asia (HK)

14/F, Lu Plaza 2 Wing Yip Street Kwun Tong, Kowloon Hong Kong +852 2176 3333

While every precaution has been taken to ensure accuracy and completeness in this literature, Artesyn Embedded Technologies assumes no responsibility, and disclaims all liability for damages resulting from use of this information or for any errors or omissions. Artesyn Embedded Technologies, Artesyn and the Artesyn Embedded Technologies logo are trademarks and service marks of Artesyn Embedded Technologies, Inc. All other names and logos referred to are trade names, trademarks, or registered trademarks of their respective owners. © 2015 Artesyn Embedded Technologies, Inc.



www.artesyn.com

For more information: www.artesyn.com/power For support: productsupport.ep@artesyn.com