# imall

Chipsmall Limited consists of a professional team with an average of over 10 year of expertise in the distribution of electronic components. Based in Hongkong, we have already established firm and mutual-benefit business relationships with customers from, Europe, America and south Asia, supplying obsolete and hard-to-find components to meet their specific needs.

With the principle of "Quality Parts, Customers Priority, Honest Operation, and Considerate Service", our business mainly focus on the distribution of electronic components. Line cards we deal with include Microchip, ALPS, ROHM, Xilinx, Pulse, ON, Everlight and Freescale. Main products comprise IC, Modules, Potentiometer, IC Socket, Relay, Connector. Our parts cover such applications as commercial, industrial, and automotives areas.

We are looking forward to setting up business relationship with you and hope to provide you with the best service and solution. Let us make a better world for our industry!



# Contact us

Tel: +86-755-8981 8866 Fax: +86-755-8427 6832 Email & Skype: info@chipsmall.com Web: www.chipsmall.com Address: A1208, Overseas Decoration Building, #122 Zhenhua RD., Futian, Shenzhen, China



## AFBR-S10PS010Z and AFBR-S10PS011Z

Point Sensor for Light Detection and Plastic Optical Fiber Connector for Point Sensor

### **Data Sheet**



**...** BROADCOM°

### Description

AFBR-S10PS010Z is an optical point sensor with self-supervision functionality. The light that meets the point sensor is captured and fed into a plastic optical fiber (POF). The self-supervision functionality is achieved by an in-built coupling between two fibers. AFBR-S10PS011Z is a miniature connector used to connect a duplex POF cable to the point sensor. The special POF-based sensor design allows the system engineer to avoid any galvanic contact between the arc flash area and the detection electronics.

Both AFBR-S10PS010Z and AFBR-S10PS011Z are part of the Broadcom's comprehensive arc flash detection portfolio. In combination with Broadcom's sensor transceiver AFBR-S10TR001Z, they are intended to be used for the detection of arc flash events in electrical power grids.

#### Features

- Light capturing through the translucent head of the point sensor
- Light coupling into a plastic optical fiber by means of the plastic optical fiber connector
- Optical link self-supervision supported (heartbeat signal)
- Low Halogen and RoHS compliance
- UL flammability UL94HB
- Good chemical resistance
- Operating temperature range –40°C to 85°C
- Acceptance cone exceeds 180° spherical with high homogeneity
- Suitable for 1.0/2.2-mm diameter duplex plastic optical fiber (POF)

#### **Applications**

- Arc flash event detection
- Light detection

#### **Absolute Maximum Ratings**

Stresses in excess of the absolute maximum ratings can cause catastrophic damage to the device. Limits apply to each parameter in isolation, all other parameters having values within the recommended operation conditions. It should not be assumed that limiting values of more than one parameter can be applied to the products at the same time. Exposure to the absolute maximum ratings for extended periods can adversely affect device reliability.

Parameter	Symbol	Min.	Max.	Unit	Notes
Storage Temperature	Τ <sub>S</sub>	-40	+85	°C	a
Installation Temperature	Τ <sub>i</sub>	0	+40	°C	a

a. Storage and operating temperatures refer to the ranges over which the connectors can be used when not subjected to mechanical stress. Installation temperature refers to the ranges over which connectors may be installed onto the fiber and over which connectors can be connected and disconnected from the transceiver.

#### **Recommended Operating Conditions**

Parameter	Symbol	Min.	Max.	Unit	Notes
Operating Temperature	т <sub>о</sub>	-40	+85	°C	—

#### **Mechanical Characteristics**

Parameter	Min.	Тур.	Max.	Unit	Note
Retention force, connector to point sensor	—	14		Ν	а
Insertion force, connector to point sensor	—	15	—	Ν	a
Tensile force, connector to cable	—	35	—	Ν	a
Screw tightening torque	—	0.7	—	Nm	b

a. Typical data is at 25°C.

b. Values applicable when an M3 screw and an M3 washer are used.

### **Optical Characteristics**

Parameter	Symbol	Min.	Тур.	Max.	Unit	Notes
Capturing Constant	Ср	1.1 × 10 <sup>-8</sup>	$1.8 \times 10^{-8}$	—	m <sup>2</sup>	a, b
Insertion Loss	aT	_	13	20	dB	c

a. Values measured with 10 m of POF duplex cable (1.0-mm core diameter, 2.2-mm jacket diameter, NA 0.5).

b. Cp definition: The capturing properties of a point sensor are characterized by Cp, called "Capturing Constant" of the point sensor, which is defined as follows: The optical power P at the photo detector can be calculated as P = Cp × E / K

P: Optical power on photo detector (W).

Cp: Capturing constant (m<sup>2</sup>)

E: Optical power density in illuminated area (W /  $m^2$ ), halogen lamp used as a light source.

K: Correction factor for transmission losses, calculated as:  $K = 10^{(A \times L2 / 10)}$ .

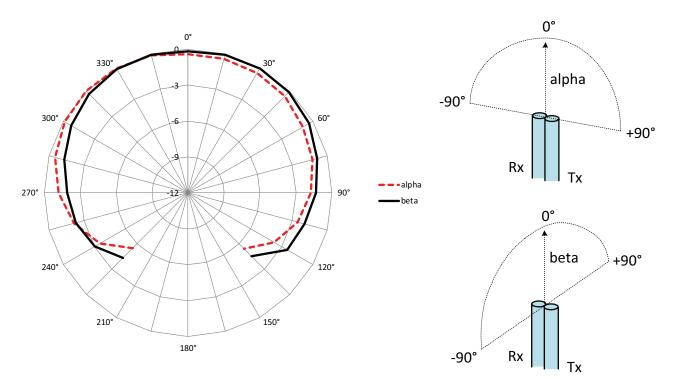
A: Fiber transmission loss 0.34 dB/m.

L2: Length of fiber between illuminated area and photo detector (m).

c. For heartbeat signal at 650 nm coupled from one fiber to the other fiber in a duplex cable.

Minimum 180° spherical.

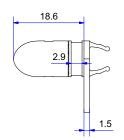
#### Figure 1 Typical Acceptance Cone

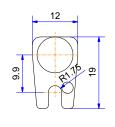


**NOTE** The values in the vertical axis are in dB.

#### **Mechanical Dimensions**

#### Figure 2 AFBR-S10PS010Z





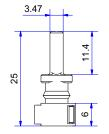
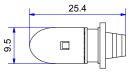
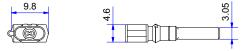
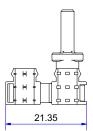


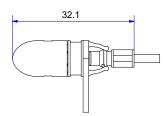
Figure 3 AFBR-S10PS11Z







#### Figure 4 AFBR-S10PS010Z and AFBR-S10PSZ Assembled



**NOTE** All dimensions in mm.

For product information and a complete list of distributors, please go to our web site: www.broadcom.com.

Broadcom, the pulse logo, Connecting everything, Avago Technologies, Avago, and the A logo are among the trademarks of Broadcom and/or its affiliates in the United States, certain other countries and/or the EU.

Copyright © 2017 by Broadcom. All Rights Reserved.

The term "Broadcom" refers to Broadcom Limited and/or its subsidiaries. For more information, please visit www.broadcom.com.

Broadcom reserves the right to make changes without further notice to any products or data herein to improve reliability, function, or design.

Information furnished by Broadcom is believed to be accurate and reliable. However, Broadcom does not assume any liability arising out of the application or use of this information, nor the application or use of any product or circuit described herein, neither does it convey any license under its patent rights nor the rights of others.

AFBR-S10PS01XZ-DS100 - April 3, 2017

# BROADCOM<sup>°</sup>

