imall

Chipsmall Limited consists of a professional team with an average of over 10 year of expertise in the distribution of electronic components. Based in Hongkong, we have already established firm and mutual-benefit business relationships with customers from, Europe, America and south Asia, supplying obsolete and hard-to-find components to meet their specific needs.

With the principle of "Quality Parts, Customers Priority, Honest Operation, and Considerate Service", our business mainly focus on the distribution of electronic components. Line cards we deal with include Microchip, ALPS, ROHM, Xilinx, Pulse, ON, Everlight and Freescale. Main products comprise IC, Modules, Potentiometer, IC Socket, Relay, Connector. Our parts cover such applications as commercial, industrial, and automotives areas.

We are looking forward to setting up business relationship with you and hope to provide you with the best service and solution. Let us make a better world for our industry!



Contact us

Tel: +86-755-8981 8866 Fax: +86-755-8427 6832 Email & Skype: info@chipsmall.com Web: www.chipsmall.com Address: A1208, Overseas Decoration Building, #122 Zhenhua RD., Futian, Shenzhen, China



Panasonic

NEW Programmable Controller

FP0R series

Makeover for FP0R Analog Units



NEW Analog Input Unit Input: 4 channels AFP0RAD4



NEW Analog Input Unit Input: 8 channels AFP0RAD8



NEW Analog Output Unit Output: 4 channels AFP0RDA4



NEW Analog I/O Unit Input: 2 channels / Output: 1 channel AFP0RA21



Analog I/O Unit Input: 4 channels / Output: 2 channels AFP0RA42

Higher resolution: 14 bits (previously 12 bits)

Higher resolution: 12 bits \rightarrow 14 bits (analog input, output)

Higher precision: $\pm 0.6 \% \rightarrow \pm 0.2 \%$ (at 25 °C 77 °F) Achieve high-resolution analog control in applications such as film winding, tension control, winding speed control, and other operations.



Can also be used with other PLCs outside the FP0R series

Use in connection with $FP\Sigma$, FP-X, and FP-X0 series PLCs is possible.

Enables move to multi-channel systems and optimization

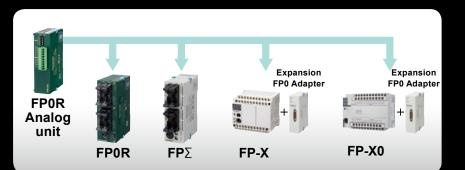
Up to 8-channel input: Easier transition to multi-channel systems And, with free combination of input/output, systems can be optimized.

Select among 5 input ranges and 6 output ranges

Five selectable input settings: $\pm 10 \text{ V}$, $\pm 5 \text{ V}$, 0 to $\pm 10 \text{ V}$, 0 to $\pm 5 \text{ V}$, 0 to 20 mA Sixth output setting: $\pm 10 \text{ V}$, $\pm 5 \text{ V}$, 0 to $\pm 10 \text{ V}$, 0 to $\pm 5 \text{ V}$, 0 to 20 mA, 4 to 20 mA With $\pm 10 \text{ V}$ support it is even possible to control the rotation of motors.

Easy backward compatibility

Use compatibility mode to retain existing ladder programming. You can use a DIP switch to enable compatibility mode, which allows operation at 12-bit resolution (using program resources).



Programmable **FPOR** SERIES

FP0R series Control unit Features

- Large capacity program/data memory Program capacity: 32 k steps max., Data register: 32 k words max.
- USB tool port provided as standard equipment Capable of high-speed program transfer with USB 2.0
- Ultra-high speed processing 80 ns / step (ST instruction) * Within a range of 0 to 3,000 program steps
- Multi-axis control available without expansion units Built-in pulse outputs for four axes (50 kHz max. each)
- Battery-less automatic backup of all data The F type has a built-in FeRAM, industry's first, that allows the automatic saving of all data without a backup battery.

SPECIFICATIONS

| Product name | | Analog input units | | Analog I/O units (Only input section) | | |
|-----------------------------------|--|--------------------|---|--|----------|--|
| Item Part No. | | AFP0RAD4 | AFP0RAD8 | AFP0RA21 | AFP0RA42 | |
| Number of input / output channels | | 4 / 0 | 8 / 0 | 2 / 1 | 4 / 2 | |
| Input (digit input rang | t | Voltage | -10 to +10 V 14 bits (-8,000 to +8,000) -5 to +5 V 14 bits (-8,000 to +8,000) 0 to +10 V 14 bits (0 to +16,000) 0 to +5 V 14 bits (0 to +16,000) | | | |
| rang | je) | Current | 0 to 20 mA 14 bits (0 to +16,000) | | | |
| Absol | | | | | | |
| maxim | num input | Current | ±30 mA | | | |
| Inpu | it edance | Voltage | 1 MΩ approx. | | | |
| impe | | Current | 250 Ω approx. | | | |
| Max. resolution | | 14 bits (1/16,000) | | | | |
| Over | rall | Voltage | ±0.2 % F.S. or less ±0.4 % F.S. or less (at 0 to | | | |
| accuracy | | Current | ±0.3 % F.S. or less (at +25°C +77°F) ±0.6 % F.S. or less (at 0 to +50°C +32 to +122°F) | | | |
| Conversion speed | | | 2 ms/all channels | | | |
| Other functions | | | Averaging processing (moving, number of times) Compatibility function for existing programs (12 bits) | | | |
| Insulation method | Between input terminals and internal circuit | | Photocoupler and isolated DC/DC converter | | | |
| sul m | Between channels | | Not insulated | | | |

| Product name | | Analog output unit | Analog I/O units (Only output section) | | |
|---|----------|---|---|----------|--|
| Item Part No. | | AFP0RDA4 | AFP0RA21 | AFP0RA42 | |
| Number of input / output channels | | 0 / 4 | 2 / 1 | 4 / 2 | |
| Output range (analog output | Voltage | -10 to +10 V 14 bits (-8,000 to +8,000) -5 to +5 V 14 bits (-8,000 to +8,000) 0 to +10 V 14 bits (0 to +16,000) 0 to +5 V 14 bits (0 to +16,000) | | | |
| setting range) | Current | 0 to 20mA 14 bits (0 to +16,000) 4 to 20mA 14 bits (0 to +16,000) | | | |
| Output impedance Voltage 0.5 Ω or less | | or less | less | | |
| Max. output Voltage | | ±10 mA | | | |
| Permissible output load resistance | | 500 Ω or less | | | |
| Max. resolution | | 14 bits (1/16,000) | | | |
| Overall | Voltage | ±0.2 % F.S. or less (at +25°C +77°F) ±0.4 % F.S. or less (at 0 to +50°C +32 to +122°F) | | | |
| accuracy | Current | ±0.3 % F.S. or less (at +25°C +77°F) ±0.6 % F.S. or less (at 0 to +50°C +32 to +122° | | | |
| Conversion speed | | 500 µs/all channels | | | |
| Other functions | | Compatibility function for existing programs (12 bits) | | | |
| Between Between Between | minals | Photocoupler and isolated DC/DC converter | | | |
| ≝ E Between | channels | Not insulated | | | |

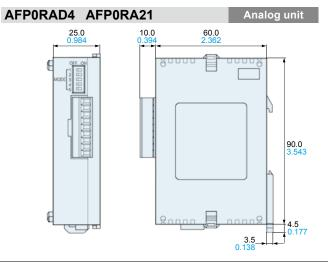
PRODUCT TYPES

| Product name | Number of channels | Part No. |
|-------------------------|--|----------|
| FP0R Analog input unit | Input: 4 channels | AFP0RAD4 |
| FP0R Analog input unit | Input: 8 channels | AFP0RAD8 |
| FP0R Analog I/O unit | Input: 2 channels / Output: 1 channel | AFP0RA21 |
| FP0R Analog I/O unit | Input: 4 channels / Output: 2 channels | AFP0RA42 |
| FP0R Analog output unit | Output: 4 channels | AFP0RDA4 |

PREVIOUS MODEL SUBSTITUTION TABLE

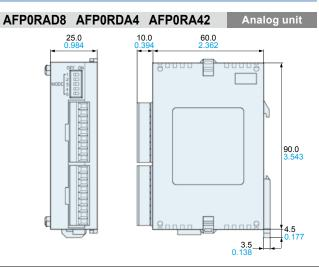
| Analog type | | Previous model | New model | |
|----------------|---------|----------------|-----------|--|
| Input | | | AFP0RAD4 | |
| | | AFP0401 | AFP0RAD8 | |
| Output | Voltage | AFP04121 | AFP0RDA4 | |
| | Current | AFP04123 | AFFURDA4 | |
| Input / Output | | AFP0480 | AFP0RA21 | |
| | | | AFP0RA42 | |

DIMENSIONS (Unit: mm in)



2015.06 panasonic.net/id/pidsx/global

The CAD data can be downloaded from our website.



Panasonic Industrial Devices SUNX Co., Ltd. Global Sales Department

2431-1 Ushiyama-cho, Kasugai-shi, Aichi, 486-0901, Japan ■Telephone: +81-568-33-7861 ■Facsimile: +81-568-33-8591 All Rights Reserved ©Panasonic Industrial Devices SUNX Co., Ltd. 2015