imall

Chipsmall Limited consists of a professional team with an average of over 10 year of expertise in the distribution of electronic components. Based in Hongkong, we have already established firm and mutual-benefit business relationships with customers from, Europe, America and south Asia, supplying obsolete and hard-to-find components to meet their specific needs.

With the principle of "Quality Parts, Customers Priority, Honest Operation, and Considerate Service", our business mainly focus on the distribution of electronic components. Line cards we deal with include Microchip, ALPS, ROHM, Xilinx, Pulse, ON, Everlight and Freescale. Main products comprise IC, Modules, Potentiometer, IC Socket, Relay, Connector. Our parts cover such applications as commercial, industrial, and automotives areas.

We are looking forward to setting up business relationship with you and hope to provide you with the best service and solution. Let us make a better world for our industry!



Contact us

Tel: +86-755-8981 8866 Fax: +86-755-8427 6832 Email & Skype: info@chipsmall.com Web: www.chipsmall.com Address: A1208, Overseas Decoration Building, #122 Zhenhua RD., Futian, Shenzhen, China





Features

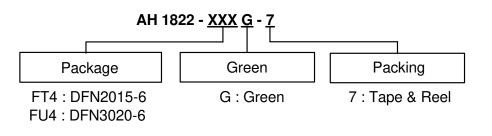
Micropower operation

- Operation with magnetic field of either north or south pole (omnipolar)
- 2.5V to 5.5V battery operation
- Chopper stabilized
 - Superior temperature stability
 - Extremely Low Switch-Point Drift
 - Insensitive to Physical Stress
 - Good RF noise immunity
- -40°C to 85°C operating temperature
- ESD (HBM) > 5KV
- DFN2015-6 and DFN3020-6: Available in "Green"
- Molding Compound (No Br, Sb)
 Lead Free Finish/ RoHS Compliant (Note 1)

Applications

- Cover switch in clam-shell cellular phones
- Cover switch in Notebook PC/PDA
- Contact-less switch in consumer products

Ordering Information



	Device	Package Package		7" Tape and Reel			
	Device	Code	(Note 2)	Quantity	Part Number Suffix		
Pb	AH1822-FT4G-7	FT4	DFN2015H4-6	3000/Tape & Reel	-7		
Pb ,	AH1822-FU4G-7	FU4	DFN3020H4-6	3000/Tape & Reel	-7		

Notes: 1. EU Directive 2002/95/EC (RoHS). All applicable RoHS exemptions applied, see EU Directive 2002/95/EC Annex Notes.
 Pad layout as shown on Diodes Inc. suggested pad layout document AP02001, which can be found on our website at http://www.diodes.com/datasheets/ap02001.pdf.

General Description

AH1822 is comprised of two Hall effect plates and an open-drain output driver, mainly designed for battery-operation, hand-held equipment (such as Cellular and Cordless Phone, PDA). The total power consumption in normal operation is typically $24\mu W$ with a 3V power source.

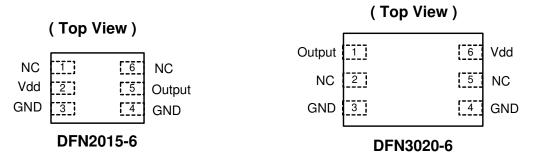
AH1822

Either north or south pole of sufficient strength will turn the output on. The output will be turned off under no magnetic field. While the magnetic flux density (**B**) is larger than operating point (**Bop**), the output will be turned on (low), the output is held until **B** is lower than release point (**Brp**), then turned off.



MICROPOWER OMNIPOLAR HALL-EFFECT SENSOR SWITCH

Pin Assignments

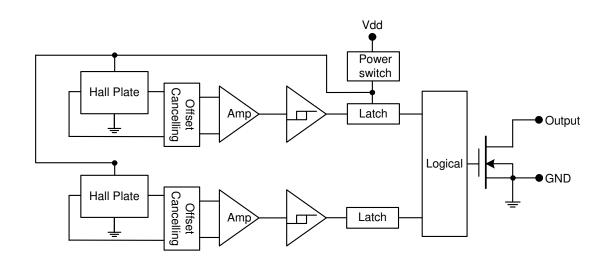


Notes: 3. NC is "No Connection" which is recommended to be tied to ground.

Pin Descriptions

Pin Name	P/I/O	Description
Vdd	P/I	Power Supply Input
GND	P/I	Ground
Output	0	Output Pin
NC	NC	No Connected

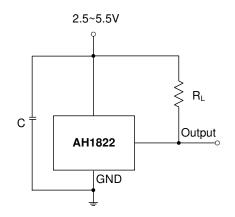
Block Diagram





MICROPOWER OMNIPOLAR HALL-EFFECT SENSOR SWITCH

Typical Circuit



Notes: 4. C is for power stabilization and to strengthen the noise immunity, the recommended capacitance is $10nF \sim 100nF$. R_L is the pull-up resistor, the recommended resistance is $10K\Omega \sim 100K\Omega$.

Absolute Maximum Ratings (at TA= 25°C)

Symbol	Characteristics	Values	Unit
Vdd	Supply voltage	7	V
В	Magnetic flux density	Unlimited	
T _{ST}	Storage Temperature Range	-65 to +150	°C
PD	Package Power Dissipation	230	mW
TJ	Maximum Junction Temperature	150	°C

Recommended Operating Conditions

Symbol	Parameter	Conditions	Rating	Unit
Vdd	Supply Voltage	Operating	2.5~5.5	V
T _A	Operating Temperature Range	Operating	-40 to +85	°C

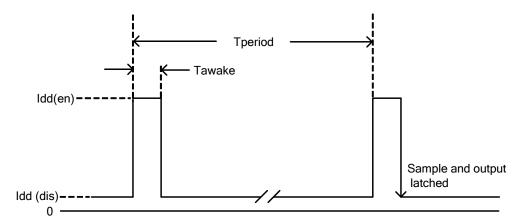


AH1822

Electrical Characteristics (TA = +25°C, Vdd = 3V; unless otherwise specified)

Symbol	Characteristic	Conditions		Тур.	Max	Unit
Vout	Output On Voltage	lout=1mA	_	0.1	0.3	V
loff	Output Leakage Current	Vout=5.5V, Output off		<0.1	1	μA
ldd(en)		Chip enable , Ta= 25°C , Vdd = 3V		3	6	mA
ldd(en)		Chip enable , TA= -40~85°C , Vdd = 2.5~5.5V		3	10	mA
ldd(dis)		Chip disable , TA= 25°C , Vdd = 3V	_	5	10	μA
ldd(dis)	Supply Current	Chip disable,TA= -40~85°C, Vdd = 2.5~5.5V		5	18	μA
ldd(avg)		Average supply current , TA= 25°C , Vdd = 3V		8	16	μA
ldd(avg)		Average supply current, TA= -40~85°C,Vdd = 2.5~5.5V		8	28	μA
Fc	Chopping Frequency	For design information only	_	300		KHz
Tawake	Awake Time	(Note 5)		75	150	μs
Tperiod	Period	(Note 5)	_	75	150	ms
D.C.	Duty Cycle			0.1		%

Notes: 5. When power is initially on, the operating Vdd (2.5V to 5.5V) must be applied to be guaranteed for the output sampling. The output state is valid after the second operating phase (typical 150ms).



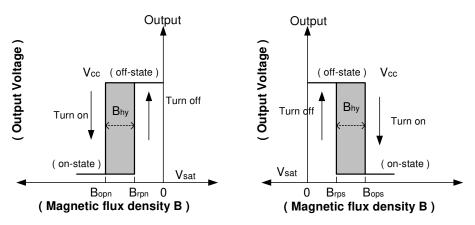


Magnetic Characteristics (TA=25°C, Vdd=3V, Note 6, 7)

				(1m	T=T0 Gauss)
Symbol	Characteristic	Min	Тур.	Max	Unit
Bops(south pole to brand side)	Operate Daint	-	28	55	
Bopn(north pole to brand side)	Operate Point	-55	-28	-	
Brps(south pole to brand side)	Release Point	10	20	-	Gauss
Brpn(north pole to brand side)	nelease roint	-	-20	-10	Gaudoo
Bhy(Bopx – Brpx)	Hysteresis	5	8	-	

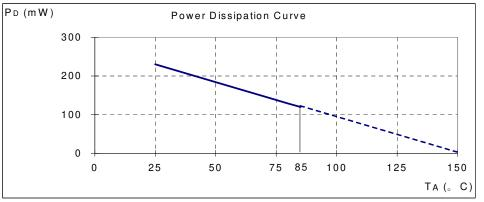
Notes:

6. Typical data is at Ta = 25°C, Vdd = 3V, and for design information only. 7. Operating point and release point will vary with supply voltage and operating temperature.



Performance Characteristics

TA (°C)	25	50	60	70	80	85	90	100	110	120	130	140	150
PD (mW)	230	184	166	147	129	120	110	92	74	55	37	18	0



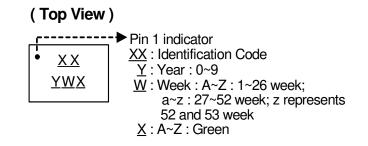
14

T 40 0-



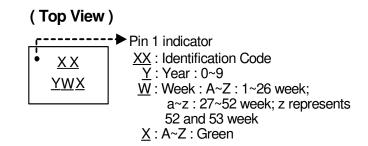
Marking Information

(1) DFN2015-6



Part Number	Package	Identification Code
AH1822	DFN2015-6	K7

(2) DFN3020-6



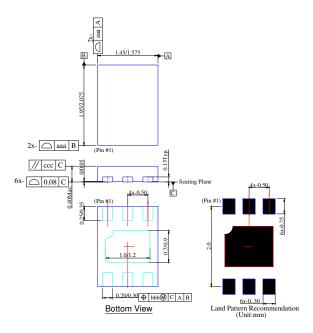
Part Number	Package	Identification Code
AH1822	DFN3020-6	K8



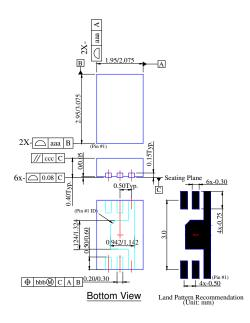
MICROPOWER OMNIPOLAR HALL-EFFECT SENSOR SWITCH

Package Information (All Dimensions in mm)

(1) Package type: DFN2015-6



(2) Package type: DFN3020-6

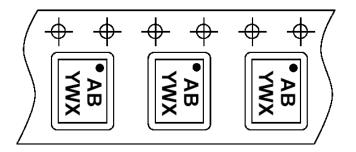




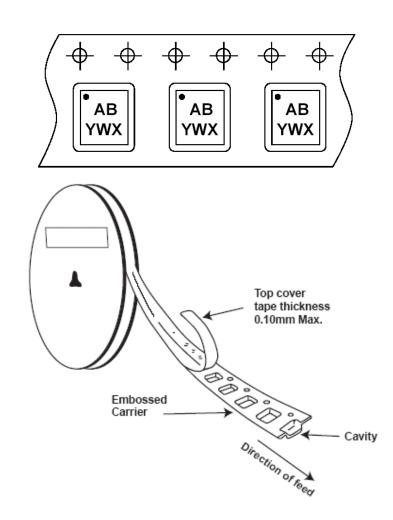
MICROPOWER OMNIPOLAR HALL-EFFECT SENSOR SWITCH

Taping Orientation

(1) DFN2015-6



(2) DFN3020-6



Notes: 8. The taping orientation of the other package type can be found on our website at http://www.diodes.com/datasheets/ap02007.pdf.



IMPORTANT NOTICE

Diodes Incorporated and its subsidiaries reserve the right to make modifications, enhancements, improvements, corrections or other changes without further notice to any product herein. Diodes Incorporated does not assume any liability arising out of the application or use of any product described herein; neither does it convey any license under its patent rights, nor the rights of others. The user of products in such applications shall assume all risks of such use and will agree to hold Diodes Incorporated and all the companies whose products are represented on our website, harmless against all damages.

LIFE SUPPORT

Diodes Incorporated products are not authorized for use as critical components in life support devices or systems without the expressed written approval of the President of Diodes Incorporated.