# imall

Chipsmall Limited consists of a professional team with an average of over 10 year of expertise in the distribution of electronic components. Based in Hongkong, we have already established firm and mutual-benefit business relationships with customers from, Europe, America and south Asia, supplying obsolete and hard-to-find components to meet their specific needs.

With the principle of "Quality Parts, Customers Priority, Honest Operation, and Considerate Service", our business mainly focus on the distribution of electronic components. Line cards we deal with include Microchip, ALPS, ROHM, Xilinx, Pulse, ON, Everlight and Freescale. Main products comprise IC, Modules, Potentiometer, IC Socket, Relay, Connector. Our parts cover such applications as commercial, industrial, and automotives areas.

We are looking forward to setting up business relationship with you and hope to provide you with the best service and solution. Let us make a better world for our industry!



# Contact us

Tel: +86-755-8981 8866 Fax: +86-755-8427 6832 Email & Skype: info@chipsmall.com Web: www.chipsmall.com Address: A1208, Overseas Decoration Building, #122 Zhenhua RD., Futian, Shenzhen, China





### AM4951/R/2

### **General Description**

The AM4951/R/2 series is a single-phase BTL output fan motor driver designed by bipolar process. This IC features high efficiency, silent operation and includes lock shutdown and automatic restart functions. When the motor is under lock condition, the lock shutdown function turns off the output current. When the lock condition is removed, the IC will restart automatically and allow DC fan to run. It is applied for high reliability and low noise application, such as personal computers, notebook, car audio, CPU cooling systems and power supplies in consumer electronics systems.

The AM4951/R series is available in MSOP-8 (12V application only) or PSOP-8 (24V application only) package. The AM4952 is available in MSOP-10 package.

### Features

- BTL Output Single-phase Full-wave Linear Drive (Gain Resistor=1k to 360kΩ, Gain=51dB)
- Support Low-voltage Drive and Feature a Wide Usable Voltage Range (2.2V to 24V)
- Low Saturation Output (High Side and Low Side Saturation Voltage): V<sub>SAT\_TOTAL</sub>=1.2V (typical, I<sub>OUT</sub>=200mA)
- Built-in Lock Protection and Automatic Restart Circuits
- Built-in FG/RD Output
- Built-in Hall Sensor Bias (AM4952 Only,  $V_{HB}$ =1.5V)
- Thermal Protection Circuit
- Small-sized, High Thermal Capacity Package
- FG Output (AM4951), RD Output (AM4951R), FG and RD Output (AM4952)

# **Applications**

- Notebook, Personal Computers
- Power Supplies in Consumer Electronics, Car Audio and Office Peripherals
- CPU Cooling Systems

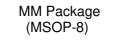


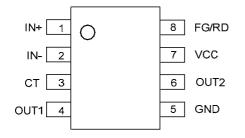
Figure 1. Package Types of AM4951/R/2




AM4951/R/2

# **Pin Configuration**







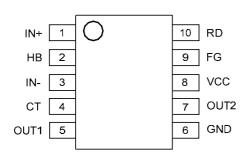


**MP** Package



For AM4951/R 24V Application

MM Package (MSOP-10)



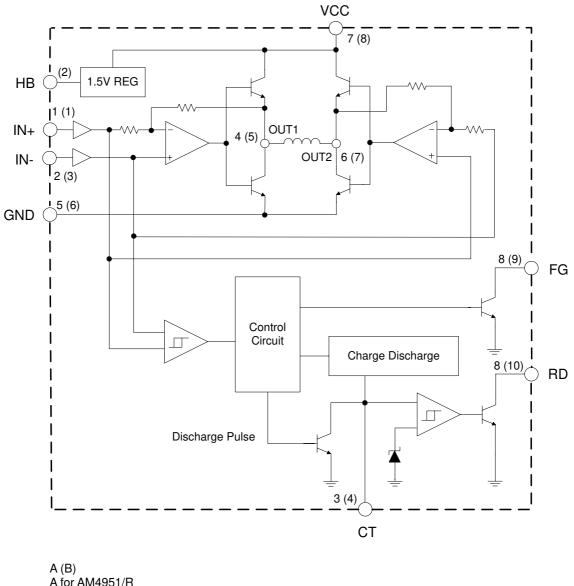
For AM4952

Figure 2. Pin Configuration of AM4951/R/2 (Top View)



AM4951/R/2

# Functional Block Diagram



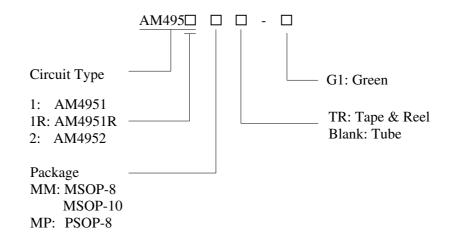
A for AM4951/R B for AM4952

Figure 3. Functional Block Diagram of AM4951/R/2



AM4951/R/2

# **Ordering Information**



Package	Temperature Range	Output Signal	Part Number	Marking ID	Packing Type	
MSOP-8	FG RD -40 to 105°C FG RD FG & RD	FG	AM4951MM-G1	4951MM-G1	Tube	
			AM4951MMTR-G1	4951MM-G1	Tape & Reel	
		RD	AM4951RMM-G1	4951RMM-G1	Tube	
			AM4951RMMTR-G1	4951RMM-G1	Tape & Reel	
PSOP-8		FG	AM4951MP-G1	4951MP-G1	Tube	
			AM4951MPTR-G1	4951MP-G1	Tape & Reel	
		RD	AM4951RMP-G1	4951RMP-G1	Tube	
			AM4951RMPTR-G1	4951RMP-G1	Tape & Reel	
MSOP-10		EC € DD	AM4952MM-G1	4952MM-G1	Tube	
		FU & KD	AM4952MMTR-G1	4952MM-G1	Tape & Reel	

BCD Semiconductor's Pb-free products, as designated with "G1" suffix in the part number, are RoHS compliant and green.



AM4951/R/2

# Absolute Maximum Ratings (Note 1, T<sub>A</sub>=25°C)

Parameter	Symbol	Value		Unit	
Supply Voltage	V <sub>CC</sub>	28		V	
Peak Output Current	I <sub>OUT</sub>	500		mA	
FG/RD Pull-up Voltage	V <sub>FG</sub> /V <sub>RD</sub>	28		V	
FG/RD Output Current	I <sub>FG</sub> /I <sub>RD</sub>	10		mA	
		MSOP-8	205		
Thermal Resistance (Junction to Ambient)	$\theta_{\mathrm{JA}}$	PSOP-8	110	°C/W	
(Junction to Amolent)		MSOP-10	195		
		MSOP-8	48		
Thermal Resistance (Junction to Case)	$\theta_{JC}$	PSOP-8	36	°C/W	
(Junction to Case)		MSOP-10	46		
	P <sub>D</sub>	MSOP-8	585	mW	
Power Dissipation		PSOP-8	960	mW	
		MSOP-10	585	mW	
Operating Temperature	T <sub>OP</sub>	-40 to 125		°C	
Storage Temperature	T <sub>STG</sub>	-55 to 150		°C	

Note 1: Stresses greater than those listed under "Absolute Maximum Ratings" may cause permanent damage to the device. These are stress ratings only, and functional operation of the device at these or any other conditions beyond those indicated under "Recommended Operating Conditions" is not implied. Exposure to "Absolute Maximum Ratings" for extended periods may affect device reliability.

# **Recommended Operating Conditions**

Parameter	Symbol	Min	Max	Unit	
Supply Voltage	V <sub>CC</sub>	2.2	24	V	
Hall Input Voltage	V <sub>ICM</sub>	0	V <sub>CC</sub> -1.5	V	
Operating Ambient Temperature	T <sub>A</sub>	-40	105	°C	



# AM4951/R/2

# **Electrical Characteristics**

 $V_{CC}$ =12V,  $T_A$ =25°C, unless otherwise specified.

Parameter	Symbol	Conditions	Min	Тур	Max	Unit
	I <sub>CC1</sub>	V <sub>CT</sub> =L	3	6	9	mA
Supply Current	I <sub>CC2</sub>	V <sub>CT</sub> =H	2.5	5	7.5	mA
CT Charge Current	I <sub>CHG</sub>		0.9	1.3	1.5	μΑ
CT Discharge Current	I <sub>DHG</sub>		0.1	0.15	0.25	μΑ
CT Charge/Discharge Current Ratio	R <sub>CT</sub>	I <sub>CHG</sub> / I <sub>DHG</sub>	6	8	10	
CT Clamp Voltage	V <sub>CL</sub>		1.3	1.5	1.7	V
CT Comparator Voltage	V <sub>CP</sub>		0.3	0.5	0.7	V
OUT Low Saturation Voltage	V <sub>SAT_L</sub>	I <sub>OUT</sub> =200mA		0.25	0.45	V
OUT High Saturation Voltage	V <sub>SAT_H</sub>	I <sub>OUT</sub> =200mA		0.95	1.2	V
Hall Input Sensitivity	V <sub>HN</sub>			7	15	mV
FG Low Level Voltage (For AM4951/2)	V <sub>FG</sub>	I <sub>FG</sub> =5mA		0.15	0.3	V
FG Leakage Current (For AM4951/2)	I <sub>FGL</sub>	V <sub>FG</sub> =15V		1	30	μΑ
RD Low Level Voltage (For AM4951R/2)	V <sub>RD</sub>	I <sub>RD</sub> =5mA		0.15	0.3	V
RD Leakage Current (For AM4951R/2)	I <sub>RDL</sub>	V <sub>RD</sub> =15V		1	30	μΑ
HB Voltage (For AM4952)	V <sub>HB</sub>	I <sub>HB</sub> =1mA	1.35	1.5	1.65	V



AM4951/R/2

# **Typical Performance Characteristics**

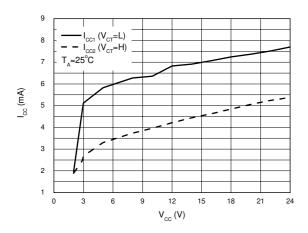
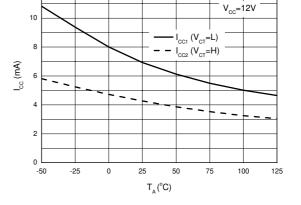


Figure 4. Supply Current vs. Supply Voltage



12

Figure 5. Supply Current vs. Ambient Temperature

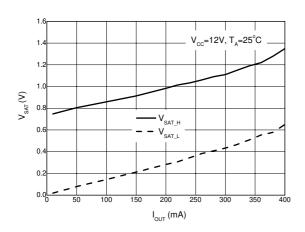


Figure 6. Saturation Voltage vs. Output Current

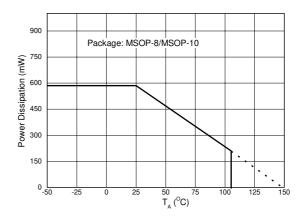


Figure 7. Power Dissipation vs. Ambient Temperature



**Typical Performance Characteristics (Continued)** 

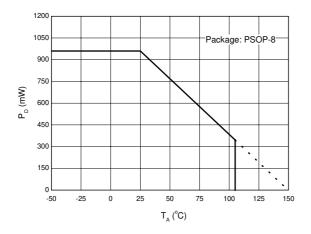
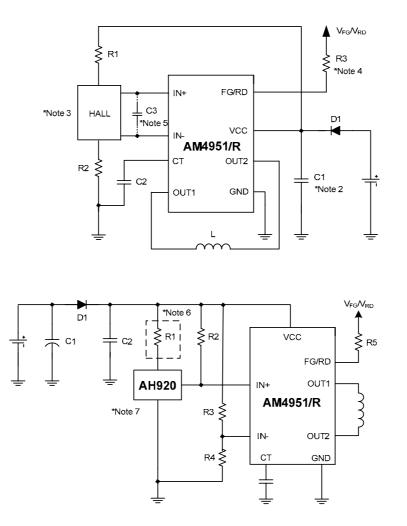


Figure 8. Power Dissipation vs. Ambient Temperature



AM4951/R/2

# **Typical Application**



Note 2: Adding D1 can protect the IC from destruction by reverse connection. If D1 is used, it is necessary to insert a capacitor C1 to provide a regenerative current route. Similarly, if there is no nearby capacitor on the fan power supply line, C1 will also be necessary to improve reliability. Its capacity should be larger than  $2.2\mu$ F.

Note 3: If the Hall sensor bias is taken from  $V_{CC}$ , A 1/2  $V_{CC}$  bias, as shown in the figure must be used. Adjusting the value of R1 and R2 may achieve better startup characteristics and efficiency, even quiet operation.

Note 4: This pin must be left open if unused.

Note 5: If the line between Hall sensor output and Hall sensor input of IC is long, the noise may occur in this line. But it can be eliminated by adding a capacitor C3.

Note 6: Each of R2, R3, R4 and R5 (AM4951/R only) is recommended to be  $51k\Omega$  typical. R1 is recommended to be 2k and must be added when  $V_{CC}$  is larger than 20V.

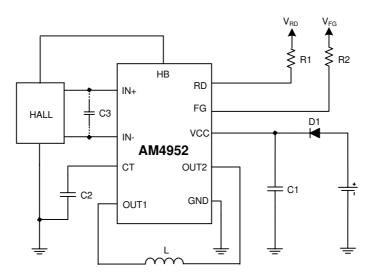
Note 7: The package of AH920 is SOT-23-3. If it is packaged in TO-92S-3, please exchange IN- with IN+.

Figure 9. Typical Application of AM4951/R



AM4951/R/2

# Typical Application (Continued)



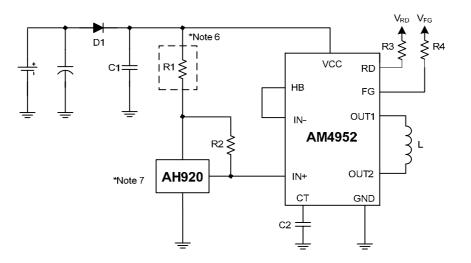


Figure 10. Typical Application of AM4952



Data Sheet

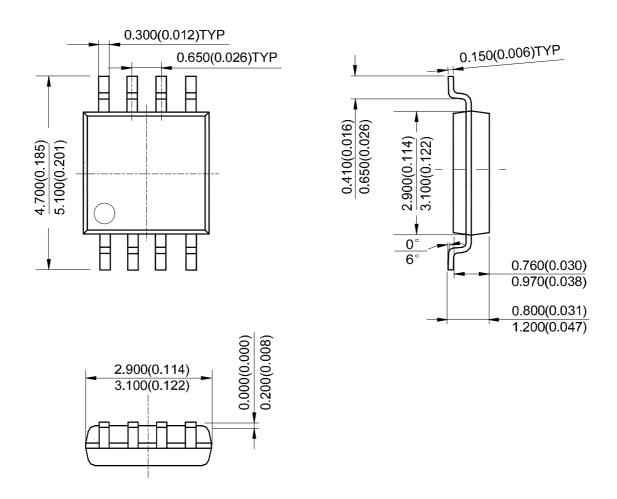
BTL Drive Single-phase Full-wave Fan Motor Driver

AM4951/R/2

# **Mechanical Dimensions**

**MSOP-8** 

Unit: mm(inch)



Note: Eject hole, oriented hole and mold mark is optional.



Data Sheet

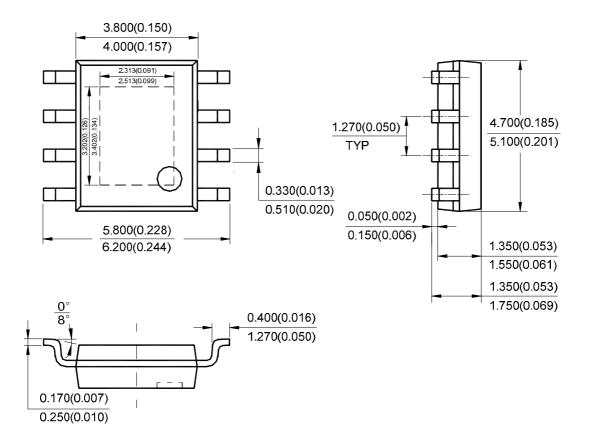
BTL Drive Single-phase Full-wave Fan Motor Driver

AM4951/R/2

**Mechanical Dimensions (Continued)** 

PSOP-8

Unit: mm(inch)



Note: Eject hole, oriented hole and mold mark is optional.



Data Sheet

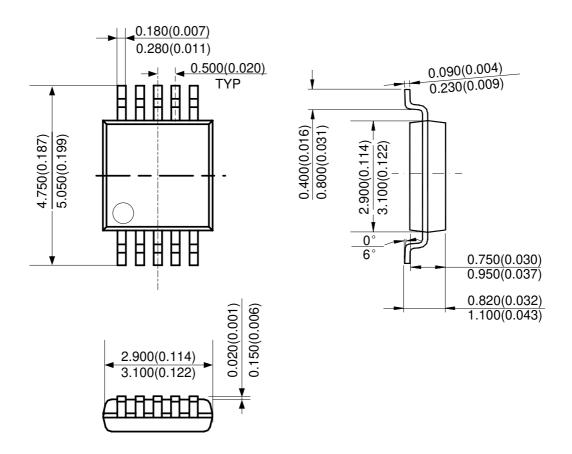
BTL Drive Single-phase Full-wave Fan Motor Driver

AM4951/R/2

# **Mechanical Dimensions (Continued)**

MSOP-10

Unit: mm(inch)



Note: Eject hole, oriented hole and mold mark is optional.



#### **BCD Semiconductor Manufacturing Limited**

http://www.bcdsemi.com

#### IMPORTANT NOTICE

BCD Semiconductor Manufacturing Limited reserves the right to make changes without further notice to any products or specifications herein. BCD Semiconductor Manufacturing Limited does not assume any responsibility for use of any its products for any particular purpose, nor does BCD Semiconductor Manufacturing Limited assume any liability arising out of the application or use of any its products or circuits. BCD Semiconductor Manufacturing Limited does not convey any license under its patent rights or other rights nor the rights of others.

#### MAIN SITE

- Headquarters

BCD (Shanghai) Micro-electronics Limited No. 1600, Zi Xing Road, Shanghai ZiZhu Science-based Industrial Park, 200241, P. R.C. Tel: +86-021-2416-2266, Fax: +86-021-2416-2277

#### REGIONAL SALES OFFICE Shenzhen Office

Shanghai SIM-BCD Semiconductor Manufacturing Co., Ltd., Shenzhen Office Unit A Room 1203, Skyworth Bldg., Gaoxin Ave.1.S., Nanshan District Shenzhen 518057, China Tel: +86-0755-8660-4900, Fax: +86-0755-8660-4958

Taiwan Office (Hsinchu) BCD Semiconductor (Taiwan) Company Limited 8F, No.176, Sec. 2, Gong-Dao 5th Road, East District HsinChu City 300, Taiwan, R.O.C Tel: +886-3-5160181, Fax: +886-3-5160181

#### - Wafer Fab

Shanghai SIM-BCD Semiconductor Manufacturing Co., Ltd. 800 Yishan Road, Shanghai 200233, China Tel: +021-6485-1491, Fax: +86-021-5450-0008

Taiwan Office (Taipei) BCD Semiconductor (Taiwan) Company Limited 3F, No.17, Lane 171, Sec. 2, Jiu-Zong Rd., Nei-Hu Dist., Taipei(114), Taiwan, R.O.C Tel: +886-2-2656 2808 Fax: +886-2-2656-2806/26562950

USA Office BCD Semiconductor Corp. 48460 Kato Road, Fremont, CA 94538, USA Tel: +1-510-668-1950 Fax: +1-510-668-1990

Korea Office BCD Semiconductor Limited Korea office. Room 101-1112, Digital-Empire II, 486 Sin-dong, Yeongtong-Gu, Suwon-city, Gyeonggi-do, Korea Tel: +82-31-695-8430