imall

Chipsmall Limited consists of a professional team with an average of over 10 year of expertise in the distribution of electronic components. Based in Hongkong, we have already established firm and mutual-benefit business relationships with customers from, Europe, America and south Asia, supplying obsolete and hard-to-find components to meet their specific needs.

With the principle of "Quality Parts, Customers Priority, Honest Operation, and Considerate Service", our business mainly focus on the distribution of electronic components. Line cards we deal with include Microchip, ALPS, ROHM, Xilinx, Pulse, ON, Everlight and Freescale. Main products comprise IC, Modules, Potentiometer, IC Socket, Relay, Connector. Our parts cover such applications as commercial, industrial, and automotives areas.

We are looking forward to setting up business relationship with you and hope to provide you with the best service and solution. Let us make a better world for our industry!

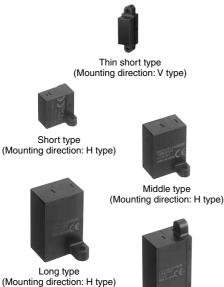


Contact us

Tel: +86-755-8981 8866 Fax: +86-755-8427 6832 Email & Skype: info@chipsmall.com Web: www.chipsmall.com Address: A1208, Overseas Decoration Building, #122 Zhenhua RD., Futian, Shenzhen, China



Panasonic



Long type (Mounting direction: V type)

RoHS compliant

ORDERING INFORMATION

Active infrared (area reflective) human detection sensor

FEATURES

1. Now even more miniature.

The new thin type cuts 35% from the thickness of the previous short type. Device installing is now easier than ever. 2. Certain detection unaffected by the reflectance of the object

The sensor can provide stable detection that is not affected by the condition (color or material of the clothing) or parts (skin, hair, etc.) of the object being monitored. (Reflectance 18% to 90%). Excellent performance even when the detection surface is dirty.

3. Only connecting DC power supply for operating

Built-in oscillation circuit type obviates the hitherto existing need for start signal input.

4. Use in adjacent positions is possible

These sensors can be located in adjacent positions, because the timing of the external trigger signals can be adjusted so that the beam frequency of each adjacent sensor will not interfere with the other.

MA MOTION SENSOR

APPLICATIONS

- 1. Water-based product market
- Automatic lighting of wash basin units Toilets
- Automatic water flow from faucets 2. Stores and financial instructions
- Automatic doors
- Automatic lighting
- Cash dispensing machines
- Automatic teller machines
- Visitor detecting sensors
- 3. Amusement market
- Automatic lighting for game display 4. Medical field
- Non-contact switch

A: Thin short BA: MA Motior			ion sen	sor															
Detection dista 1: Short type 2: Middle type 3: Long type	ince ty	pe (sha	ape)																
Friggering func 1: External trig 4: Built-in oscil	gering		ype (In	ternal t	rigger)														
Classification b D: NPN open c	ollecto	r/H typ	е	nountir	ng diree	ction													
5: PNP open c Operating volta 2: Free-ranging	ollecto age g powe	r/V type	e (5.5 to	27V D0	C)														
5: NPN open c 5: PNP open c Operating volta 2: Free-ranging 9: 5V DC type Rated detectio	ollecto age g powe (4.5 to	r/V type er type 5.5V [e (5.5 to	27V D(C)														cm inc
5: PNP open c Operating volta 2: Free-ranging 9: 5V DC type Rated detectio Part No.	ollecto age g powe (4.5 to	r/V type er type 5.5V [e (5.5 to	27V D0 05	C) 06	07	08 (Middle type dees not need 08)	09	10 (Short type does not need 10)	11	12	13	14	15	16	17	18	19	cm inc 20 (Long typ does not need 20)
S: PNP open c Operating volta 2: Free-ranging 3: 5V DC type Rated detectio Part No.	ollecto age g powe (4.5 to n dista	r/V type 5.5V [nce	e (5.5 to DC)			07	(Middle type does not	09	(Short type does not	11	12	13	14	15 5.906	16	17	18		20 (Long typ does not
PNP open c Deperating volta Free-ranging 5V DC type Rated detectio Part No. ype Thin short type	ollecto age g powe (4.5 to n dista 02	r/V type 5.5V [nce	e (5.5 to DC)	05		07 — 2.756	(Middle type does not need 08) 	09 3.543	(Short type does not need 10) 10	11	12 — —	13 — —	14	15	16 —	17	18		20 (Long typ does not
5: PNP open c Operating volta 2: Free-ranging 5: 5V DC type Rated detectio	ollecto age g powe (4.5 to n dista 02 —	r/V type 5.5V [nce	e (5.5 to DC)	05 5 1.969 5 1.969 50	06	- 7	(Middle type does not need 08)	9	(Short type does not need 10) 10 3.937 10	_	_	13 — —	14 — —	15	16 — —	17 — —	18 — —		20 (Long typ does not

PRODUCT TYPES

1. Detection distance type (distance limited)

1) Thin short type (V type)

Operating valtage	Output mathed	Rated detection	Built-in oscillation circuit type	External triggering type
Operating voltage	Output method	distance	Part No.	Part No.
		5 cm 1.969 inch	AMA145905	AMA115905
	NPN open collector output	10 cm 3.937 inch	AMA1459	AMA1159
	concerer output	15 cm 5.906 inch	AMA145915	AMA115915
4.5 to 5.5 V DC	PNP open collector output	5 cm 1.969 inch	AMA146905	AMA116905
		10 cm 3.937 inch	AMA1469	AMA1169
		15 cm 5.906 inch	AMA146915	AMA116915

Standard packing: Carton: 20 pcs.; Case: 200 pcs. Note: If you plan to use multiple sensors side-by-side, or you wish to keep the current consumption small, inquire for details about external trigger type, which is suitable for such applications.

2) Short type (H type)

		Mounting direct	ction: H type
Rated operating	Rated detection	Short	type
voltage	distance	Built-in oscillation circuit type	External triggering type
		Part No.	Part No.
	5 cm 1.969 inch	AMBA140905	AMBA110905
	6 cm 2.362 inch	AMBA140906	AMBA110906
	7 cm 2.756 inch	AMBA140907	AMBA110907
4.5 to 5.5 V DC	8 cm 3.150 inch	AMBA140908	AMBA110908
	9 cm 3.543 inch	AMBA140909	AMBA110909
	10 cm 3.937 inch	AMBA1409	AMBA1109
	5 cm 1.969 inch	AMBA140205	AMBA110205
	6 cm 2.362 inch	AMBA140206	AMBA110206
5.5 to 27 V DC	7 cm 2.756 inch	AMBA140207	AMBA110207
5.5 10 27 V DC	8 cm 3.150 inch	AMBA140208	AMBA110208
Ē	9 cm 3.543 inch	AMBA140209	AMBA110209
	10 cm 3.937 inch	AMBA1402	AMBA1102

Standard packing: Carton: 20 pcs.; Case: 200 pcs. Note: If you plan to use multiple sensors side-by-side, or you wish to keep the current consumption small, inquire for details about external trigger type, which is suitable for such applications.

3) Middle type (H type)

		Mounting direct	ction: H type
Rated operating	Rated detection	Middle	type
voltage	distance	Built-in oscillation circuit type	External triggering type
		Part No.	Part No.
	20 cm 7.874 inch	AMBA240902	AMBA210902
	30 cm 11.811 inch	AMBA240903	AMBA210903
	40 cm 15.748 inch	AMBA240904	AMBA210904
4.5 to 5.5 V DC	50 cm 19.685 inch	AMBA240905	AMBA210905
	60 cm 23.622 inch	AMBA240906	AMBA210906
	70 cm 27.559 inch	AMBA240907	AMBA210907
	80 cm 31.496 inch	AMBA2409	AMBA2109
	20 cm 7.874 inch	AMBA240202	AMBA210202
	30 cm 11.811 inch	AMBA240203	AMBA210203
	40 cm 15.748 inch	AMBA240204	AMBA210204
5.5 to 27 V DC	50 cm 19.685 inch	AMBA240205	AMBA210205
	60 cm 23.622 inch	AMBA240206	AMBA210206
	70 cm 27.559 inch	AMBA240207	AMBA210207
	80 cm 31.496 inch	AMBA2402	AMBA2102

Standard packing: Carton: 20 pcs.; Case: 200 pcs.

Note: If you plan to use multiple sensors side-by-side, or you wish to keep the current consumption small, inquire for details about external trigger type, which is suitable for such applications

		Mounting dire		Mounting direct	ction: V type
Rated operating	Rated detection			ig type	
voltage	distance	Built-in oscillation circuit type	External triggering type	Built-in oscillation circuit type	External triggering type
		Part No.	Part No.	Part No.	Part No.
-	30 cm 11.811 inch	AMBA340903	AMBA310903	AMBA345903	AMBA315903
	40 cm 15.748 inch	AMBA340904	AMBA310904	AMBA345904	AMBA315904
_	50 cm 19.685 inch	AMBA340905	AMBA310905	AMBA345905	AMBA315905
	60 cm 23.622 inch	AMBA340906	AMBA310906	AMBA345906	AMBA315906
	70 cm 27.559 inch	AMBA340907	AMBA310907	AMBA345907	AMBA315907
	80 cm 31.496 inch	AMBA340908	AMBA310908	AMBA345908	AMBA315908
	90 cm 35.433 inch	AMBA340909	AMBA310909	AMBA345909	AMBA315909
	100 cm 39.370 inch	AMBA340910	AMBA310910	AMBA345910	AMBA315910
4.5 to 5.5 V DC	110 cm 43.307 inch	AMBA340911	AMBA310911	AMBA345911	AMBA315911
4.5 10 5.5 V DC	120 cm 47.244 inch	AMBA340912	AMBA310912	AMBA345912	AMBA315912
	130 cm 51.181 inch	AMBA340913	AMBA310913	AMBA345913	AMBA315913
	140 cm 55.118 inch	AMBA340914	AMBA310914	AMBA345914	AMBA315914
	150 cm 59.055 inch	AMBA340915	AMBA310915	AMBA345915	AMBA315915
-	160 cm 62.992 inch	AMBA340916	AMBA310916	AMBA345916	AMBA315916
	170 cm 66.929 inch	AMBA340917	AMBA310917	AMBA345917	AMBA315917
	180 cm 70.866 inch	AMBA340918	AMBA310918	AMBA345918	AMBA315918
	190 cm 74.803 inch	AMBA340919	AMBA310919	AMBA345919	AMBA315919
	200 cm 78.740 inch	AMBA3409	AMBA3109	AMBA3459	AMBA3159
	30 cm 11.811 inch	AMBA340203	AMBA310203	AMBA345203	AMBA315203
	40 cm 15.748 inch	AMBA340204	AMBA310204	AMBA345204	AMBA315204
	50 cm 19.685 inch	AMBA340205	AMBA310205	AMBA345205	AMBA315205
-	60 cm 23.622 inch	AMBA340206	AMBA310206	AMBA345206	AMBA315206
-	70 cm 27.559 inch	AMBA340207	AMBA310207	AMBA345207	AMBA315207
-	80 cm 31.496 inch	AMBA340208	AMBA310208	AMBA345208	AMBA315208
	90 cm 35.433 inch	AMBA340209	AMBA310209	AMBA345209	AMBA315209
=	100 cm 39.370 inch	AMBA340210	AMBA310210	AMBA345210	AMBA315210
	110 cm 43.307 inch	AMBA340211	AMBA310211	AMBA345211	AMBA315211
5.5 to 27 V DC	120 cm 47.244 inch	AMBA340212	AMBA310212	AMBA345212	AMBA315212
-	130 cm 51.181 inch	AMBA340213	AMBA310213	AMBA345213	AMBA315213
-	140 cm 55.118 inch	AMBA340214	AMBA310214	AMBA345214	AMBA315214
	150 cm 59.055 inch	AMBA340215	AMBA310215	AMBA345215	AMBA315215
-	160 cm 62.992 inch	AMBA340216	AMBA310216	AMBA345216	AMBA315216
-	170 cm 66.929 inch	AMBA340217	AMBA310217	AMBA345217	AMBA315217
ŀ	180 cm 70.866 inch	AMBA340218	AMBA310218	AMBA345218	AMBA315218
-	190 cm 74.803 inch	AMBA340219	AMBA310219	AMBA345219	AMBA315219
-	200 cm 78.740 inch	AMBA3402	AMBA3102	AMBA3452	AMBA3152

Standard packing: Carton: 20 pcs.; Case: 200 pcs. Note: If you plan to use multiple sensors side-by-side, or you wish to keep the current consumption small, inquire for details about external trigger type, which is suitable for such applications.

RATING

1. Detection performance

1) Thin short type (Measuring conditions: ambient temp.: 25°C 77°F; operating voltage: 5 V DC)

				Thin short type		
	Items		5 cm 1.969 inch	10 cm 3.937 inch	15 cm 3.937 inch	Measured conditions
Rated detection distance		Minimum Typical Maximum	45 mm 1.772 inch 50 mm 1.969 inch 55 mm 2.165 inch	90 mm 3.543 inch 100 mm 3.937 inch 110 mm 4.331 inch	135 mm 5.315 inch 150 mm 5.906 inch 165 mm 6.496 inch	with a standard reflection board*1
Measuring to	lerance	Typical	10%	25%	35%	Reflection rate: 90 to 18%
Usable ambient brightness	Brightness of sensor surface	Maximum		30,000 lx		See the drawing
(Resistance to ambient light)*2	Brightness of reflection surface	Maximum		(Fig. 1) on the next page.		

Notes: *1. Ambient brightness: 500 lx *2. Install so that light from direct light sources does not enter the sensor (within 30° of the sensor light beam).

Indicates brightness detectible enough for sensor operation.

				Maggurad									
	Items		5 cm 1.969 inch	6 cm 2.362 inch	7 cm 2.756 inch	8 cm 3.150 inch	9 cm 3.543 inch	10 cm 3.937 inch	 Measured conditions 				
		Minimum	45 mm 1.772 inch	54 mm 2.126 inch	63 mm 2.480 inch	72 mm 2.835 inch	81 mm 3.189 inch	90 mm 3.543 inch					
Rated detecti	ated detection distance		50 mm 1.969 inch 55 mm 2.165 inch	60 mm 3.362 inch 66 mm 2.598 inch	70 mm 2.756 inch 77 mm 3.031 inch	80 mm 3.150 inch 88 mm 3.465 inch	90 mm 3.543 inch 99 mm 3.898 inch	100 mm 3.937 inch 110 mm 4.331 inch	with a standard reflection board				
Measuring to	lerance	Typical	10% 15% 20% 25%						Reflection rate: 90 to 18%				
Usable Brightness ambient of sensor brightness surface		Maximum			See the drawing (Fig. 1) on the								
(Resistance to ambient light)*2	Brightness of reflection surface	Maximum		24,000 lx									

Notes: *1. After receipt of order, average rated detection distance to 15 cm 5.906 inch is possible. Please inquire. *2. Install so that light from direct light sources does not enter the sensor (within 30° of the sensor light beam).

3) Middle type (Measuring conditions: ambient temp.: 25°C 77°F; operating voltage: 5 V DC type 5V, Free-ranging power type 24V DC)

				Middle type*1								
	Items		20 cm 7.874 inch	30 cm 11.811 inch	40 cm 15.748 inch	50 cm 19.685 inch	60 cm 23.622 inch	70 cm 27.559 inch	80 cm 31.496 inch	Measured conditions		
Rated detecti	on distance	Minimum Typical Maximum	190 mm 7.480 inch 200 mm 7.874 inch 210 mm 8.268 inch	285 mm 11.220 inch 300 mm 11.811 inch 315 mm 12.402 inch	380 mm 14.961 inch 400 mm 15.748 inch 420 mm 16.535 inch	475 mm 18.701 inch 500 mm 19.685 inch 525 mm 20.669 inch	570 mm 22.441 inch 600 mm 23.622 inch 630 mm 24.803 inch	665 mm 26.181 inch 700 mm 27.559 inch 735 mm 28.937 inch	760 mm 29.921 inch 800 mm 31.496 inch 840 mm 33.071 inch	with a standard reflection board		
Measuring to	lerance	Typical		3%		5	%	10)%	Reflection rate: 90 to 18%		
Usable ambient brightness	Brightness of sensor surface	Maximum				30,000 lx				See the drawing		
(Resistance to ambient light)*2	Brightness of reflection surface	Maximum				24,000 lx				(Fig. 1) on the next page.		

Notes: *1. After receipt of order, average rated detection distance to 110 cm 43.307 inch is possible. Please inquire. *2. Install so that light from direct light sources does not enter the sensor (within 30° of the sensor light beam).

4) Long type (Measuring conditions: ambient temp.: 25°C 77°F; operating voltage: 5 V DC type 5V, Free-ranging power type 24V DC)

/ 0 /1	`	0				· •	0 0		<i>,</i>	9	51	21
				Long type								Maggurad
	Items		30 cm 11.811 inch	40 cm 15.748 inch	50 cm 19.685 inch	60 cm 23.622 inch	70 cm 27.559 inch	80 cm 31.496 inch	90 cm 35.433 inch	100 cm 39.37 inch	110 cm 43.307 inch	Measured conditions
		Minimum	285 mm 11.220 inch	380 mm 14.961 inch	475 mm 18.701 inch	570 mm 22.441 inch	665 mm 26.181 inch	760 mm 29.921 inch	855 mm 33.661 inch	950 mm 37.402 inch	1045 mm 41.142 inch	
Rated detecti	on distance	Typical	300 mm	400 mm 15.748 inch	500 mm 19.685 inch	600 mm 23.622 inch	700 mm 27.559 inch	800 mm 31.496 inch	900 mm 34.433 inch	1000 mm 39.37 inch	1100 mm 43.307 inch	with a standard reflection board
ſ		Maximum	315 mm 12.402 inch	420 mm 16.535 inch	525 mm 20.669 inch	630 mm 24.803 inch	735 mm 28.937 inch	840 mm 33.071 inch	945 mm 37.205 inch	1050 mm 41.339 inch	1155 mm 45.472 inch	
Measuring tol	erance	Typical	3% 5%								Reflection rate: 90 to 18%	
Usable Brightness ambient of sensor brightness surface Maximum 30,000 lx									See the drawing			
(Resistance to ambient light)*	Brightness of reflection surface	Maximum					24,000 lx					(Fig. 1) on the next page.

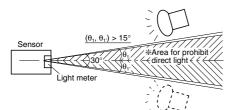
			Long type									Measured
	Items		120 cm 47.244 inch	130 cm 51.181 inch	140 cm 55.118 inch	150 cm 49.055 inch	160 cm 62.992 inch	170 cm 66.929 inch	180 cm 70.866 inch	190 cm 74.803 inch	200 cm 78.74 inch	conditions
		Minimum	1140 mm	1235 mm	1330 mm	1425 mm	1520 mm	1615 mm	1710 mm	1805 mm	1900 mm	
Data d data at		Typical	44.882 inch 1200 mm	48.622 inch 1300 mm	52.362 inch 1400 mm	56.102 inch 1500 mm	59.842 inch 1600 mm	63.583 inch 1700 mm	67.323 inch 1800 mm	71.063 inch 1900 mm	74.803 inch 2000 mm	with a standard
Rated detecti	on distance	Maximum	47.244 inch 1260 mm	51.181 inch 1365 mm	55.118 inch 1470 mm	59.055 inch 1575 mm	62.992 inch 1680 mm	66.929 inch 1785 mm	70.866 inch 1890 mm	74.803 inch 1995 mm	78.74 inch 2100 mm	reflection board
			49.606 inch	53.740 inch	57.874 inch	62.008 inch	66.142 inch	70.275 inch	74.409 inch	78.543 inch	82.677 inch	
Measuring to	lerance	Typical	5%	5% 10% 15%							Reflection rate: 90 to 18%	
Usable ambient brightness	Brightness of sensor surface	Maximum					30,000 lx					See the drawing
(Resistance to ambient light)*	Brightness of reflection surface	Maximum					24,000 lx					(Fig. 1) on the next page.

Note: * Install so that light from direct light sources does not enter the sensor (within 30° of the sensor light beam).

• For thin short type: Standard reflection board: 150 mm 5.906 inch square area, 90% reflection rate.

- For short type: Standard reflection board: 100 mm 3.937 inch square area, 90% reflection rate.
- For middle type: Standard reflection board: 200 mm 7.874 inch square area, 90% reflection rate.
- For long type: Standard reflection board: 500 mm 19.685 inch square area, 90% reflection rate.

<Fig. 1> [Brightness of sensor surface]



Note: Light from direct light sources (sunlight, strobe light, inverter illumination, reflected light from glass or mirrors etc.) that enters the sensor from within the prohibited range can cause the sensor to operate erroneously.

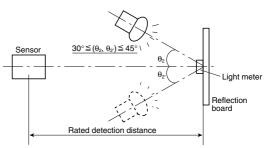
Notes: 1. Detecting an object within the maximum preset detection distance.

2. Distance deviation = $\frac{a - b}{a} \times 100$ (%)

(a: detection distance of detection target with reflectance of 90%.

b: detection distance of standard detection target with reflectance of 18%.

[Brightness of reflection surface]



Туре	Absolute maximum rating							
	Built-in osci	llation circuit type	External	triggering type				
Items	5 V DC type	Free-ranging power type	5 V DC type	Free-ranging power type				
Power supply voltage	-0.3 to 6 V DC	-0.3 to 30 V DC	-0.3 to 6 V DC	-0.3 to 30 V DC				
Output dielectric strength		30 V	30 V					
Output flow current	1	00 mA	10 mA* -25 to +75°C +5 to +131°F (No freezing)					
Usable ambient temperature	-25 to +75°C +5 t	o +131°F (No freezing)						
Storage temperature	-30 to +85	°C –4 to +176°F	−30 to +85°C −4 to +176°F					

Note: * Thin short type is only: 100 mA

3. Electrical characteristics

(Measuring conditions: ambient temp.: 25°C 77°F; operating voltage: 5 V DC type =5V DC, free-ranging power type =24V DC) 1) Built-in oscillation circuit type

				Thin she	ort type*				
	Items		Symbol	NPN output type	PNP output type	Short type	Middle type	Long type	Measured conditions
	Minimum			5V DC	type: 4.5V/Free-ra	nging power type: 5	5.5V		
Rated operating	Rated operating voltage Typical					—			
	Maximum				5V D0	type: 5.5V/Free-ra	nging power type: 2	27V	
		Minimum							
	No detection	Typical	lt	4.5	mA	5V DC type: 4.5r	nA/Free-ranging po	wer type: 5.6mA	
Average current		Maximum		6.2	mA	5V DC type: 6.2r	nA/Free-ranging po	wer type: 7.8mA	
consumption (lout = 0 mA)		Minimum							
(,	Detection	Typical	lt	7.0mA	7.0mA 11.0mA 5V DC type: 7.0mA/Free-ranging power type: 9.1mA				
	Maximum			11.2mA 15.2mA 5V DC type: 11.2mA/Free-ranging power type: 14.2mA					
Measuring cycle	Neasuring cycle Minimum								
Output Remain voltage Maximum			Vr	1 V DC	1.2 V DC	1 V DC			lt = 100 mA
characteristics	eupui e				ιA		3μA		V = 30V

Note: * The thin short type is only available for 5V DC.

2) External tri	ggering type	e (trigger co	onditions:	trigger p	ulse wid	th = 20με	and trigger	synchronizat	ion = 5ms)			
Items					Thin short type Note 1			-				
				Symbol	NPN output type	PNP output type	Short type	Middle type	Long type	Measured conditions		
			Minimum			5V DC	type: 4.5V/Free-	ranging type: 5.5	5V			
Rated operating voltage Typical				Vdd	_							
Maximum			5V DC type: 5.5V/Free-ranging type: 27V									
Average current consumption	Without trigger input	Output OFF	Minimum		_							
			Typical	lb	0.1m 5V DC type: 0.1mA/Free-ranging type: 1.0mA		ng type: 1.0mA	Note 2: *b				
			Maximum		0.3	3m	5V DC type: 0.3mA/Free-ranging type: 1.8mA			-		
		Output ON	Minimum									
			Typical	ld	2.6mA	6.7mA	5V DC type: 0	.5mA/Free-rangi	ng type: 1.4mA	A Note 2: *d		
			Maximum	1	6.6mA	9.6mA	5V DC type: 3.4mA/Free-ranging type: 4.5mA			1		
	With trigger input	Output OFF	Minimum									
			Typical	la	2.2	2mA	5V DC type: 2.2mA/Free-ranging type: 3.1mA			Note 2: *a		
			Maximum		6.2	2mA	5V DC type: 6.2mA/Free-ranging type: 7.2mA					
		Output ON	Minimum									
			Typical	lc	4.2mA	8.5mA	5V DC type: 2	.4mA/Free-rangi	na type: 3.3mA	Note 2: *c		
			Maximum		8.2mA	12.5mA	,,	.2mA/Free-rangi	0 71			
Measuring cycle (Trigger interval)			Minimum	Tt	5ms/cycle							
External trigger	Pulse width		Minimum		20µs							
			Maximum	Tw	1/2Tt				Half off the distance perio			
	Level		Maximum	VTL	0.8V							
			Minimum	Vтн	3V				Note 3			
Besponse performance:			Maximum	Tr	5ms							
		Maximum	Vr	1 V DC 1.2 V DC 1 V			I = 10 mA					
Output characteristics	Leakage current		Maximum	1		uA	3μΑ		V = 30 mA			
Notes: 1. The thin short type is only available for 5V DC. 2. The ratio between the 4 operating modes (*a to *c external trigger period and detector time, and the corresponds with this varying ratio.					ends on the 4. The output transistor is open collector. The output transistor is turned ON by the s							
		varying fatto.	Π				Detection	atatua	Sensor	Output		
Trigger input Detection status: Detection status:												
	Operation		→ ◄		•				-			
Internal sensor operation OFE 2 ms 2 ms 2 ms 2 ms (approx.) (approx.)					rox.)				istor //// GND			
	(With OFF	trigger input) (Without tri	igger input); (With trig	ger input);(Witho !	ut trigger input);			(NPN ou	tput types of the Al	MA series and all of AMBA serie		
Output transistor	ON	on-detection sta	atus D	etection st	atus		Detection	atatuo	Sensor			
(The output is latched (The output is latched Other output is latched Other output is latched Other output transistor ON												

(The output is latched by the previous trigger.)
3. A high level is established in the open state due to pull-up by the internal circuit. (Refer to the connector wiring diagram.)

Output

Outpu

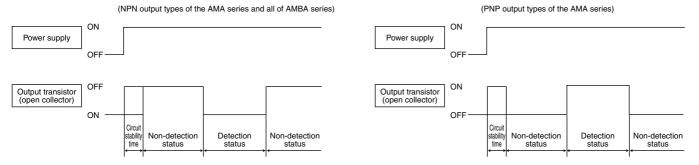
Non-detection status:

output transistor OFF

(PNP output types of the AMA series)

TIMING CHART

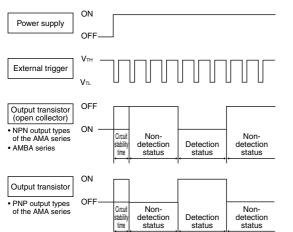
1. Built-in oscillation circuit type



Notes: 1. Circuit stability time : Max. 12 ms

2. During the time taken for the circuit to stabilize after the power is turned on, the ON/OFF status of the output transistor is not determined by whether the sensor is in the detection status or non-detection status.

2. External triggering type



 Tt: Min. 5ms

 Tr: Max. 5ms

 Vтн

 Vтн

 Vтн

 Vтн

 Utput

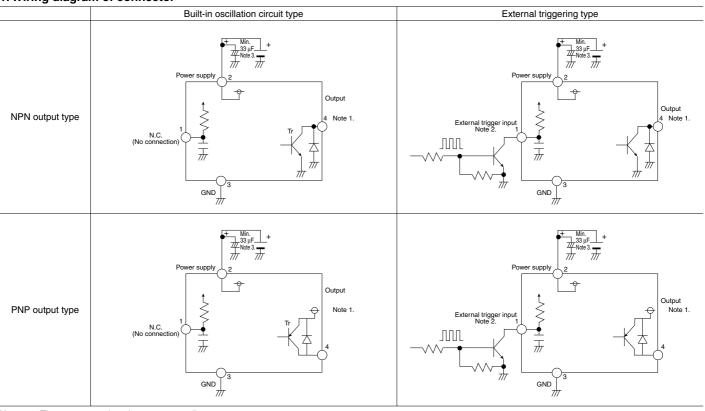
Note: The sensor recognizes at the $V_{\text{TH}} \rightarrow V_{\text{TL}}$ edge of an external trigger that the external trigger has been input.

Notes: 1. Circuit stability time: Max. 12 ms

During the time taken for the circuit to stabilize after the power is turned on, the ON/OFF status of the output transistor is not determined by whether the sensor is in the detection status or non-detection status.

HOW TO USE

1. Wiring diagram of connector



Notes: 1. The output transistor has an open collector structure.

Detection status: Output transistor ON (connected to GND)

• Non-detection status: Output transistor OFF (open state) 2. The status of the external trigger input is as follows:

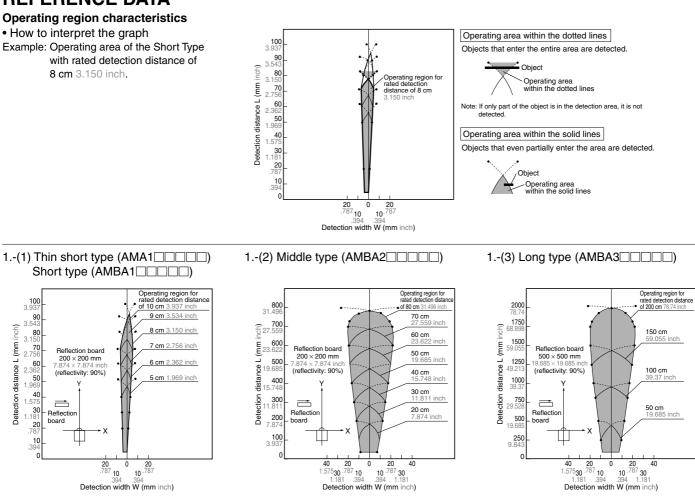
Open at the high level

• GND (less than 0.8V) at the low level

Under no circumstances must a high-level voltage be applied.

3. To maintain the power supply superimposed noise performance, be certain to connect a capacitor (33µF or more) to the sensor power supply input terminal in order to stabilize the power supply voltage.

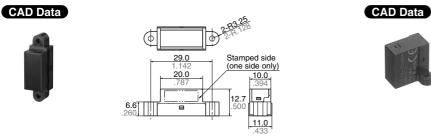
REFERENCE DATA



DIMENSIONS (mm inch) The CAD data of the products with a **CAD Data** mark can be downloaded from: http://industrial.panasonic.com (Common to the Built-in oscillation circuit type and External triggering type)


2. Short type (H type)

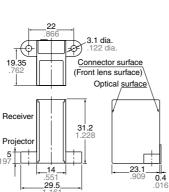
1. Thin short type (V type)



*Rear side connector protrusion: Max. 0.4mm

3. Middle type (H type) CAD Data





2.5 dia.

Connector surface (Front lens surface)

Optical surfac

19.5_

16.25

20

[특기] ·64

-10-

11

22.5

6.5

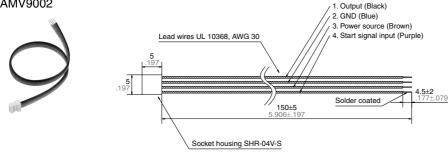
Receive

Projector

4. Long type (H type) 5. Long type (V type) CAD Data CAD Data 4 2 dia **10** .39⁄ (0 Connector surface 20 24.7 .972 Optical surface (Front lens surface) 4.2 dia 7 .276 10 Connector surface Optical surface Ø Receive П 55 Receiver 46 46 65 2. 1 811 Projector Projector .276 IC 20 297 (þ) 9.7_____ 169 Max. 29.7 1.169 .43 MAX. 1 WIRING DIAGRAM (Connector surface view) 2. Short type (H type) 1. Thin short type (V type) 3. Middle type (H type) DF13-4P-1.25DS (HIROSE ELECTRIC CO., LTD.) P BM04B-SRSS (J.S.T. Mfg. Co., Ltd.) DF13-4P-1.25DSA (HIROSE ELECTRIC CO., LTD.) 4: Output 3: GND 1: Output 32 20 1 4: Output 2: GND 2: Power source Į. Π Built-in oscillation circuit type: N.C. 3: GND 3: Power source External triggering type: Built-in oscillation circuit type: N.C. 2: Power source 4. φ. external trigger input Built-in oscillation circuit type: N.C. External triggering type: external trigger input External triggering type: external trigger input 4. Long type (H type) 5. Long type (V type) Θ DF13-4P-1.25DSA DF13-4P-1.25DSA (HIROSE ELECTRIC CO., LTD.) (HIROSE ELECTRIC CO., LTD.) 4: Output 4: Output 3: GND 3: GND 2: Power source 2: Power source 1. Built-in oscillation circuit type: N.C. 1. Built-in oscillation circuit type: N.C. External triggering type: External triggering type: external trigger input external trigger input 3000 ¢ **OPTIONS** (mm inch) 1. Connector with cable (for Short, Middle and Long type)

. Built-in oscillation circuit type: N.C. External triggering type: external trigger input (Purple)

- Lead wires AWG 28 4 4 4 4 4. Output (Black) 5.906±.197 Concerned to the termination of termination of the termination of termination of
- 2. Connector with cable (for Thin short type) AMV9002



AMV9003

NOTES

1. Environment

1) Avoid using the sensor in environments containing excessive amounts of steam, dust, corrosive gas, or where organic solvents are present. 2) When the sensor is used in noisy environments, implement a countermeasure such as connecting a capacitor (Min. 33 μ F) across the power input terminals. Only use the sensor after verifying actual operation.

2. Wiring

1) Check all wiring before applying power. Incorrect wiring may damage the internal circuit (in particular, check that the connection to the power supply is not reversed.)

2) Avoid excessive removing and replacing of the connector.

3. Detector surface (Optical surface)

1) Keep the detector surface clean. Excessive dust or dirt on the detector surface will deteriorate the sensing performance.

2) Do not allow condensation or freezing to occur on the surface of the sensor. If condensation or freezing does occur at low temperatures, the sensor may not detect objects correctly.

3) This product is designed to detect the existence of human bodies. The sensor may not detect properly or the detection distance may become unstable if the objects consist of a low reflective material (e.g., an object coated with black rubber, etc.) or of a highly reflective material (e.g., mirror, glass, coated paper, etc.).

4) The front surface of the lens and case are made of polycarbonate resin and can withstand water, alcohol, oils, salts and weak acids. Other fluids such as alkalines, aromatic hydrocarbons and halogenated hydrocarbons may melt or swell the lens and case, please do not have such fluids touch the lens and case. 5) If you use the sensor with a cover or filter connected to the front of the sensor, the sensor may detect the cover itself, the detection distance can change, and unstable operation can result. 6) If this sensor is used in a position where it will be facing another sensor, light will be received from the other

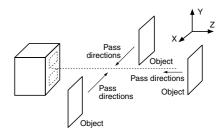
sensor which can cause mutual interference and malfunction. Therefore, please verify the installation conditions before use.

7) When multiple sensors are to be used side by side, please verify that there will be no mutual interference by installing them with the proper spacing, depending on the type as shown below.

Model number	Sensor spacing				
AMBA1 series	5 cm 1.969 inch				
AMA1 series	8 cm 3.150 inch				
AMBA2 series	10 cm 3.937 inch				
AMBA3 series	20 cm 7.874 inch				

4. Recommended installation procedure

Install the sensor so that it is orientated correctly in relation to the pass directions of the target objects as shown in the figure below.



 $* \rightarrow$ stands for pass direction of the target object.

For the general precautions, refer to "NOTES FOR USING MOTION SENSOR (Common)" on next page.