

Chipsmall Limited consists of a professional team with an average of over 10 year of expertise in the distribution of electronic components. Based in Hongkong, we have already established firm and mutual-benefit business relationships with customers from, Europe, America and south Asia, supplying obsolete and hard-to-find components to meet their specific needs.

With the principle of "Quality Parts, Customers Priority, Honest Operation, and Considerate Service", our business mainly focus on the distribution of electronic components. Line cards we deal with include Microchip, ALPS, ROHM, Xilinx, Pulse, ON, Everlight and Freescale. Main products comprise IC, Modules, Potentiometer, IC Socket, Relay, Connector. Our parts cover such applications as commercial, industrial, and automotives areas.

We are looking forward to setting up business relationship with you and hope to provide you with the best service and solution. Let us make a better world for our industry!



Contact us

Tel: +86-755-8981 8866 Fax: +86-755-8427 6832

Email & Skype: info@chipsmall.com Web: www.chipsmall.com

Address: A1208, Overseas Decoration Building, #122 Zhenhua RD., Futian, Shenzhen, China








AMCV-0201

RoHS Compliant



> FEATURES:

- SMD type, small size suitable for high density mounting
- Excellent clamping ratio and strong capability of voltage surge suppression
- Excellent solderability (Ni, Sn plating)

> APPLICATIONS:

- Transient voltage protection and voltage surge suppression for LED lighting
- Suitable for LCD-TV, STB, Switch, Router, PLC, Security System, smart meters, mobile phones
- Suppressing Induced / switching over-voltage caused by lightning and power
- Protecting DC-DC Module, I/O ports, IC driver

> STANDARD SPECIFICATIONS:

Operating Temperature: -55°C ~ +125°C

Storage Temperature: -10° C $\sim +40^{\circ}$ C and RH 70% (Max.)

Part Number		Vorking Itage	Varistor Voltage	Max. Cl Volt		Rated Sing Trans		Typical Capacitance
Test Condition	<20 DC	0μA AC RMS	@1mA DC	8/20µs	ESD	Energy 10/1000μs	Peak Current 8/20µs	@0.5V _{rms} , 1MHz
Units	Volts	Volts	Volts	Volts	Volts	Joules	Amps	pF
Symbol	$V_{ m WDC}$	V_{WAC}	$ m V_{B}$	$V_{\rm C}^{*1}$	${ m V_C}^{*2}$	E_{T}	I_P	С
AMCV-0201-5R5-C150	5.5	4.0	10.0-14.0	18	23	0.005	1	15
AMCV-0201-5R5-C220	5.5	4.0	10.0-14.0	18	23	0.005	1	22
AMCV-0201-5R5-C330	5.5	4.0	10.0-14.0	18	23	0.01	3	33
AMCV-0201-5R5-C400	5.5	4.0	10.0-14.0	18	23	0.01	5	40
AMCV-0201-5R5-C500	5.5	4.0	10.0-14.0	18	23	0.01	5	50
AMCV-0201-090-C150	9.0	6.4	11.0-16.0	20	26	0.005	1	15
AMCV-0201-090-C220	9.0	6.4	11.0-16.0	20	26	0.005	1	22
AMCV-0201-090-C330	9.0	6.4	11.0-16.0	20	26	0.01	3	33
AMCV-0201-090-C400	9.0	6.4	11.0-16.0	20	26	0.01	5	40
AMCV-0201-090-C500	9.0	6.4	11.0-16.0	20	26	0.01	5	50
AMCV-0201-140-C150	14.0	10.0	16.0-22.0	30	39	0.005	1	15

*1: Vc, Maximum peak voltage across the varistor measured at a specified pulse current and waveform.

Energy Rating
0.00-0.05 Joule
0.10 Joule
Pulse & Waveform
1A, 8/20µs
2A, 8/20µs

*2: Vc, Maximum peak voltage across the varistor measured at 30ns after initiation of pulse on IEC61000-4-2 30A/8KV.

Test Conditions

Unless otherwise specified, the standard atmospheric conditions for measurement/test as:

a. Ambient Temperature: 20±15°C b. Relative Humidity: 65±20% c. Air Pressure: 86 kPa to 106 kPa





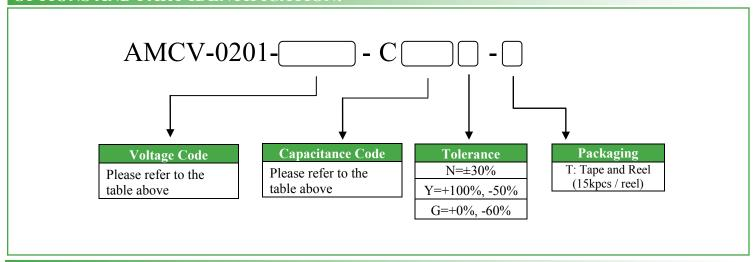
AMCV-0201



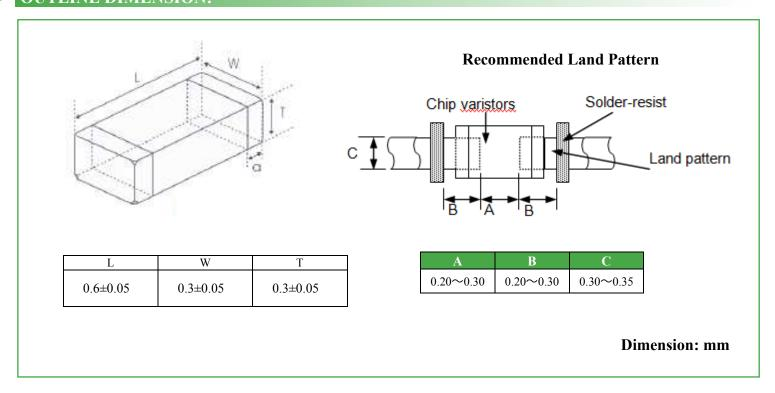


Items	Test Methods and Remarks
Varistor Voltage at 1mA DC (V _B)	Measuring current: 1mA DC Duration: 0.2 to 2 sec
Capacitance (C)	Measure source: 0.5 V _{RMS} Test frequency: 1MHz.
Leakage Current (I _L)	Measuring voltage: Maximum DC working voltage
Clamping Voltage (V _C)	Measuring source: 8/20us waveform, ESD waveform

○ OPTIONS AND PART IDENTIFICATION:



OUTLINE DIMENSION:







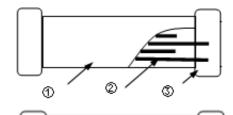
AMCV-0201





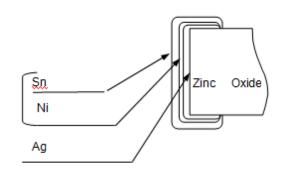
Materials

Side View

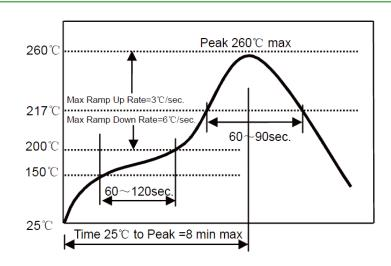


Top	View
-----	------

	Part Name	Material
1	Base Material	ZnO
2	Internal Conductor	Ag-Pd
3	Terminal Electrode	Ag (Inner layer) Ni-Sn (Outer layer)



▷ REFLOW PROFILE:



Preheat Condition	150 to 200 °C; 60 to 120 sec.
Allowed time above 217 °C	60 to 90 sec.
Max temperature	260 °C
Max time at max temperature	10 sec.
Solder paste	Sn/3.0Ag/0.5Cu
Allowed Reflow time	2x max.



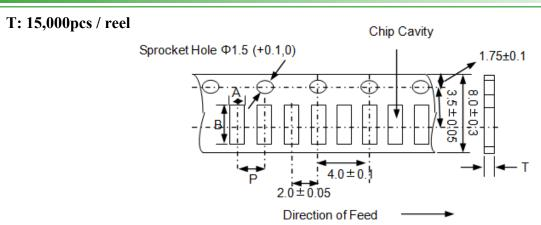


AMCV-0201

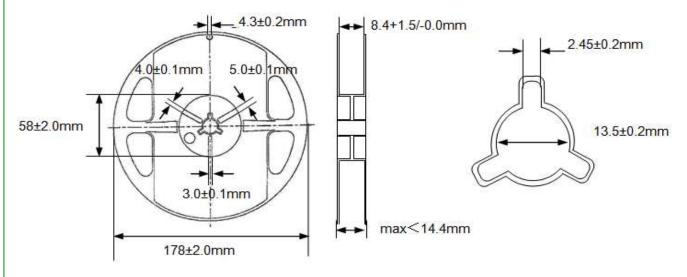




TAPE & REEL:



A	В	P	T (max)
0.40 ± 0.1	0.70 ± 0.1	2.0 ± 0.05	0.55



Storage Conditions

- a. The solderability of the external electrode may be deteriorated if packages are stored where they are exposed to high humidity Package must be stored at 40°Cor less and 70% RH or less.
- b. The solderability of the external electrode may be deteriorated if packages are stored where they are exposed to dust of harmful gas (e.g. HCI, sulfurous gas of H₂S).
- c. Packaging material may be deformed if package are stored where they are exposed to heat of direct sunlight.
- d. Solderability shall be guaranteed for 6 months from the date of delivery on condition that they are stored at the environment specified in a. The parts that are stored more than 6 months shall be checked solderability before use.

Dimension: mm

ATTENTION: Abracon Corporation's products are COTS – Commercial-Off-The-Shelf products; suitable for Commercial, Industrial and, where designated, Automotive Applications. Abracon's products are not specifically designed for Military, Aviation, Aerospace, Life-dependant Medical applications or any application requiring high reliability where component failure could result in loss of life and/or property. For applications requiring high reliability and/or presenting an extreme operating environment, written consent and authorization from Abracon Corporation is required. Please contact Abracon Corporation for more information.



