

Chipsmall Limited consists of a professional team with an average of over 10 year of expertise in the distribution of electronic components. Based in Hongkong, we have already established firm and mutual-benefit business relationships with customers from, Europe, America and south Asia, supplying obsolete and hard-to-find components to meet their specific needs.

With the principle of "Quality Parts, Customers Priority, Honest Operation, and Considerate Service", our business mainly focus on the distribution of electronic components. Line cards we deal with include Microchip, ALPS, ROHM, Xilinx, Pulse, ON, Everlight and Freescale. Main products comprise IC, Modules, Potentiometer, IC Socket, Relay, Connector. Our parts cover such applications as commercial, industrial, and automotives areas.

We are looking forward to setting up business relationship with you and hope to provide you with the best service and solution. Let us make a better world for our industry!



Contact us

Tel: +86-755-8981 8866 Fax: +86-755-8427 6832

Email & Skype: info@chipsmall.com Web: www.chipsmall.com

Address: A1208, Overseas Decoration Building, #122 Zhenhua RD., Futian, Shenzhen, China








Manuals

Manual Switches Rocker Switch Operators

COLOR DISPLAY OPTIONS



Rocker operators are assembled to the switches by simply snapping them into recesses in the switch operator sockets.

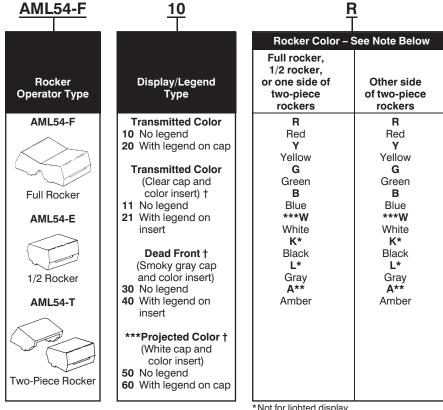
Transmitted color — Color is displayed whether lamp is On or Off. Choice of 1piece rockers (types 10 or 20) or rockers with clear cap and colored translucent insert (types 11 or 12).

Dead front hidden color/hidden legend — Rocker appears black with lamp Off. Legend and color appear when illuminated (types 30 or 40).

Projected color — Translucent white rocker with transparent colored insert (types 50 or 60). White rocker appears colored when illuminated.

AML54 ROCKER OPERATOR ORDER GUIDE (All possible color combinations may not be available.)

For AML14, AML24, AML34 incandescent or non-lighted display.



NOTE: AML54-F10 and AML54-F20 are one-piece, one-color full rockers. Thus only one color code letter is necessary when ordering. Include a two letter code for all other AML54-E (and AML54-T) catalog listings.

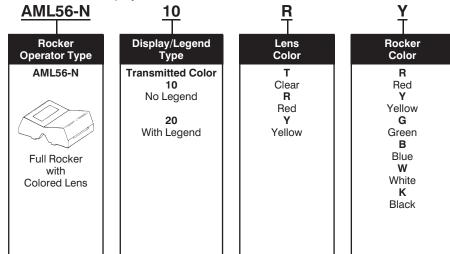
- *Not for lighted display.
 **Not available with projected color or dead
 - Insert is clear for projected color when "W"
- †Not available for use with AML34 power switches.

Example: AML54-F10R

Full rocker; with transmitted color, no legend; red.

AML56 ROCKER OPERATOR ORDER GUIDE

For AML36 neon display.



AML56-N rockers have a colored lenticular lens window which extends over the neon lamp.

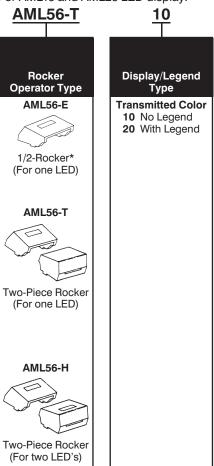
Example: AML56-N10RY

Full rocker; with transmitted color, no legend; yellow rocker and red lens.

Rocker Switch Operators

AML56 ORDER GUIDE

For AML16 and AML26 LED display.



Example: AML56-T10RB

Two-piece rocker; with LED window in one side, transmitted color, no legend; red (LED side) and blue (non-LED side).

	R T	<u>В</u> Т										
	Rocker Color -	See Notes Below										
	1/2-rocker or LED side of o-piece rockers	Other side of two piece rockers										
tw	R Red Y Yellow G Green B Blue W White K Black L Gray	R Red Y Yellow G Green B Blue W White K Black L Gray										

- * Notes:
- Only one color code letter is necessary for AML56-E 1/2-rockers. AML56-E, -T, and -H rockers have an open window which allows LEDs to be flush with the rocker surface.
- ² To order a 1/2-rocker without the LED "window," specify an AML54-E listing from the previous page.

HOW TO ORDER ROCKER LEGENDS

When specifying legended rockers, submit a legend order sheet to cover each catalog listing. These forms identify the maximum number of lines per area and the maximum characters per line, based on the type size you request. To insure proper legend orientation, rocker switch housings (when viewed from the panel front) should have the "MICRO SWITCH" identification facing UP or to the LEFT.

Rocker legend order sheets are shown on the following pages. Reproduce them on your office copier.

Legend Sheet	Form No.
AML54 Rockers	FO-63566
AML56 Rockers	FO-63564

Manuals

For Proper Legend Orientation, AML housings (when viewed from front of panel) should have "MICRO SWITCH" logo oriented "UP" on square devices and "UP" or to the"LEFT" on Honeywell త NOTE: Use this area to show special Legend Locations or Configurations NOT shown below. NON-STANDARD legends will involve addition charges and increased delivery time. Modified Gothic ж 8 Customer Dwg. No Fig. "B" AVAILABLE 11 @ ← CR1/41/23/4 1/3 2/3 SPECIAL LEGENDS Please use black ink in filling out this form to help us process your order. × Schedule No. = ·ŀ Modified Gothic lettering (A thru Z). numerals (0 thru 9) and Symbols below available in 5/64, 7/64, 9/64, STANDARD SYMBOLS +1 + ٥. Fill in appropriate catalog listing - one listing/sheet. Check proper figure #. Type size, Type color. Fill in quantity required. 0 Fig. "A" % 13/64 and 5/16. .. **→** # Indicate legends desired — Do not exceed maximums shown in legend order guide. ← Line Number ÷ ₩ 2nd Line rectangular devices. MICRO SWITCH Sales Order ustomer P.O. No. Customer: Catalog Listing AML54 -Address: Sequence: Left-to-Right or Top-to=Bottom 1st Line 5/16 9/64 13/64 2nd Line Max Characters/Line N All legends will be centered within the legendable areas. က AML Rocker Legend Sheet/Product Specification က (Date) Transmitted Color-Legend on outer shell (Button 2. Dead Front—Legend on insert 3. Projected Color - Legend on outer shell (Button) 4. Transmitted color with clear cap legend on insert. 5. All legends will be centered within the legendable Area 1 5 7/64 4 LEGEND ORDER CHART 2 S 1st Line 5/64 5 S Ŋ S Legend Order Guide But-ton Oty 5/16 Ink Color Black White 13/64 Max Lines/Area Black 9/64 Type Size 5/64 | 7/64 | 9/64 | 13/64 | 5/16 7/64 2 N 5/64 2 N Standard Legend Placement ิณ a **Jse Special Legends Section** Account NO 126-284 Figure ž *NOT AVAILABLE WITH AML 34 SERIES 2 3 4 lor other placements. 윤원 ш **Button Type** Orientation Customer Part No FO-63566-F _ A3RA|A3RA|A3RA

Honeywell				Customer Dwg. No.		Line Number Schedule No.			(State)	ting - one listing/sheet.	size, Type color.	Do not exceed order guide.	ote 1. For Proper Legend Orientation, AML housings (when viewed from front of panel) should	nave michology with high oneilieu of his square devices and of to the LEFT on rectangular devices. Please use black ink in filling out this form to help us process your order.	SPECIAL LEGENDS	NOTE: Use this area to show special Legend Locations or Configurations NOT shown below. NON-STANDARD legends will involve additional charges and increased delivery time.					Fig. "A" Fig. "B"		below available in 5/64, 7/64, 9/64, Modified Gothic	DARD SYMBOLS AVA	× () /	>	→↑
			Catalog Listing AML56 —	Customer P.O. No.		MICRO SWITCH Sales Order	Customer:	Address:	(city)	Instructions 1. Fill in appropriate catalog listing - one listing/sheet.	 Check proper figure #. Type size, Type color. Fill in quantity required. 	 Indicate legends desired — Do not exceed maximums shown in legend order guide. 	Note 1. For Proper Legend Orientati	rectangular devices. 2. Please use black ink in filling					Area 2	op-to=Bottom 1st Line 2nd Line							
				Je.	34 5/16	0	0	30		3	3					as.				Sequence: Left-to-Right or Top-to=Bottom							
	OU			ers/Lin	9/64 13/64	က	က	w		% c	2	\angle			\angle	are				ce: Left-to- 2nd Line							(Date)
	ati			aracte		2	2	5		2	5	<u>.</u>				ndable			Area 1	Sequence						_	ë
	cific			Max Characters/Line	7/64	5	5	5		ν C	5					e lege		HART	1 1								
	pe			2	5/64	7	7	7		-	1-	\angle			$\overline{\ }$	hin the		LEGEND ORDER CHART		1st Line							
	c	o_	uide					137		Sty.	A STEEL					red wi		D ORI	_	- >	_					_	
	npo	<u> </u>	ler G		91/9	0	0	1. 2. P.	>		***				$\overline{}$	cente		EGEN	But	ē Ş ç	-	H		-			(aue)
	VPr	Page_	d Orc	ea ea		0	0	0	> ////	-	<u>-</u>	$\overline{}$			<u> </u>	will be			Color	Black White ton Qty	-		-				(Signature)
	Jee		Legend Order G	Max Lines/Area	9/64 13/64			0	////	7	-	$\overline{}$			<u> </u>	1. All legends will be centered within the legendable areas.			-	6 Bla	_		_	_			4
	S		_	1ax Lir		-	-	-		7	2	$\overline{\ \ }$			$\overline{}$	All leg				64 5/16	-			-			+
	Jen				4 7/64	-	-	-/		\	-\	$\overline{}$			_	1			Size	/64 13/				<u> </u>		+	╣
	Leç	41			5/64	-	-	-/.		7	- 2	$\overline{}$				ment			Туре	7/64 9/64 13/64							1
	ker	6-28		Figure	Š	-	2	33		1	2					Place ds Sec	<u> </u>			5/64							
	30c	0 12		уре	u] E	Ш	I		Z						egend	cemen		Fig	8							
	AML Rocker Legend Sheet/Product Specification	Account NO 126-284		Button Type	Orientation	ABRA ———————————————————————————————————	AЭR/	MEA 6	A A3	84 A 2	ARE -					Standard Legend Placement Use Special Legends Section	for other placements.		Customer	Part No							FO-00664-E