imall

Chipsmall Limited consists of a professional team with an average of over 10 year of expertise in the distribution of electronic components. Based in Hongkong, we have already established firm and mutual-benefit business relationships with customers from, Europe, America and south Asia, supplying obsolete and hard-to-find components to meet their specific needs.

With the principle of "Quality Parts, Customers Priority, Honest Operation, and Considerate Service", our business mainly focus on the distribution of electronic components. Line cards we deal with include Microchip, ALPS, ROHM, Xilinx, Pulse, ON, Everlight and Freescale. Main products comprise IC, Modules, Potentiometer, IC Socket, Relay, Connector. Our parts cover such applications as commercial, industrial, and automotives areas.

We are looking forward to setting up business relationship with you and hope to provide you with the best service and solution. Let us make a better world for our industry!



Contact us

Tel: +86-755-8981 8866 Fax: +86-755-8427 6832 Email & Skype: info@chipsmall.com Web: www.chipsmall.com Address: A1208, Overseas Decoration Building, #122 Zhenhua RD., Futian, Shenzhen, China





SERIES: AMT30 | DESCRIPTION: MODULAR ENCODER

FEATURES

- U, V, W commutation lines
- small size 37 mm
- line count up to 1024 PPR
- optional line driver output (303LD)
- single pulse index
- capacitive ASIC technology
- modular locking hub design for ease of installation
- 2, 4, 6, 8, 10, 12, or 20 pole motors
- 6 programmable functions
- 'One Touch' commutation signal alignment



ELECTRICAL

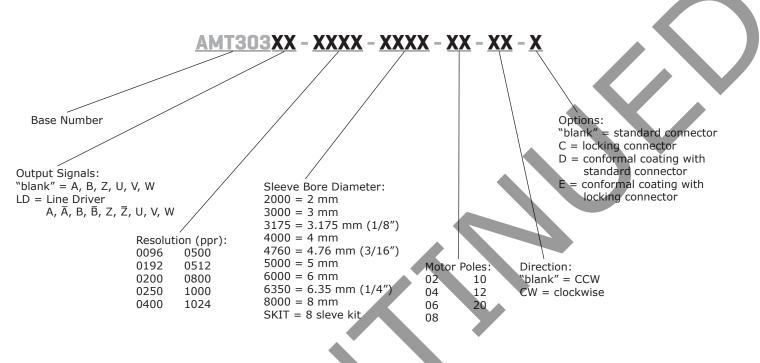
conditions/description	min	typ	max	units
	4,5	5	5.5	V
with unloaded outputs		8	10	mA
U, V, W phase				
2, 4, 6, 8, 10, 12, 20 (software programmable)				
A, B, Z (AMT303) A, Ā, B, Ē, Z, Z (AMT303LD)				
quadrature output square wave				
96, 192, 200, 250, 384, 400, 500, 512, 800, 1000, 1024				PPR
one pulse per 360 deg.				
AMT303 (single ended) sink/source AMT303LD (differential) sink/source			2 20	mA
		0.2		deg
conditions/description	min	typ	max	units
			8,000	RPM
 A) 2 x M1.6 on 16 mm (0.63") bolt circle B) 2 x #4 on 19.05 mm (0.75") bolt circle C) 2 x M1.6 or M2 on 20 mm (0.787") bolt circle D) 3 x M1.6 or M2 on 20.9 mm (0.823") bolt circle with washers in option B holes E) 3 x M1.6 or M2 on 22 mm (0.866") bolt circle F) 4 x M1.6 or M2 on 25.4 mm (1") bolt circle 				
			±0.4	mm
	with unloaded outputs U, V, W phase 2, 4, 6, 8, 10, 12, 20 (software programmable) A, B, Z (AMT303) A, A, B, B, Z, Z (AMT303LD) quadrature output square wave 96, 192, 200, 250, 384, 400, 500, 512, 800, 1000, 1024 one pulse per 360 deg. AMT303 (single ended) sink/source AMT303LD (differential) sink/source AMT303LD (differential) sink/source Conditions/description A) 2 x M1.6 on 16 mm (0.63") bolt circle B) 2 x #4 on 19.05 mm (0.75") bolt circle C) 2 x M1.6 or M2 on 20 mm (0.787") bolt circle D) 3 x M1.6 or M2 on 20.9 mm (0.823") bolt circle E) 3 x M1.6 or M2 on 22 mm (0.866") bolt circle E) 3 x M1.6 or M2 on 22 mm (0.866") bolt circle	4.5 with unloaded outputs U, V, W phase 2, 4, 6, 8, 10, 12, 20 (software programmable) A, B, Z (AMT303) A, A, B, B, Z, Z (AMT303LD) quadrature output square wave 96, 192, 200, 250, 384, 400, 500, 512, 800, 1000, 1024 one pulse per 360 deg. AMT303 (single ended) sink/source AMT303LD (differential) sink/source	4.5 5 with unloaded outputs 8 U, V, W phase 2, 4, 6, 8, 10, 12, 20 (software programmable) A, B, Z (AMT303) A, A, B, B, Z, Z (AMT303LD) quadrature output square wave 96, 192, 200, 250, 384, 400, 500, 512, 800, 1000, 1024 one pulse per 360 deg. AMT303 (single ended) sink/source AMT303 (single ended) sink/source 0.2 conditions/description min type 0.2	4,5 5 5.5 with unloaded outputs 8 10 U, V, W phase 2 4,6,8,10,12,20 (software programmable) 8 10 A, B, Z (AMT303) A, A, B, B, Z, Z (AMT303LD)

ENVIRONMENTAL

parameter	conditions/description	min	typ	max	units
operating temperature		-40		125	°C
humidity	non-condensing			85	%
vibration	10 ~ 500 Hz, 5 min. sweep, 2 hours each XYZ			5	G
shock	3 pulses, 6 ms, 3 each XYZ			200	G

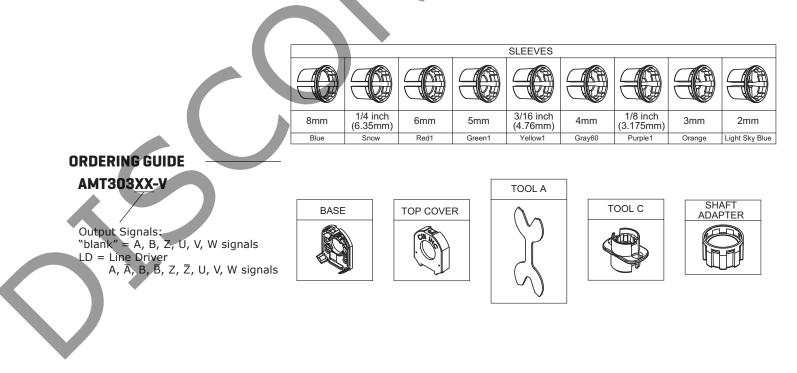
PART NUMBER KEY

For customers that prefer a specific AMT303 configuration, please reference the custom configuration key below.



AMT303 KITS

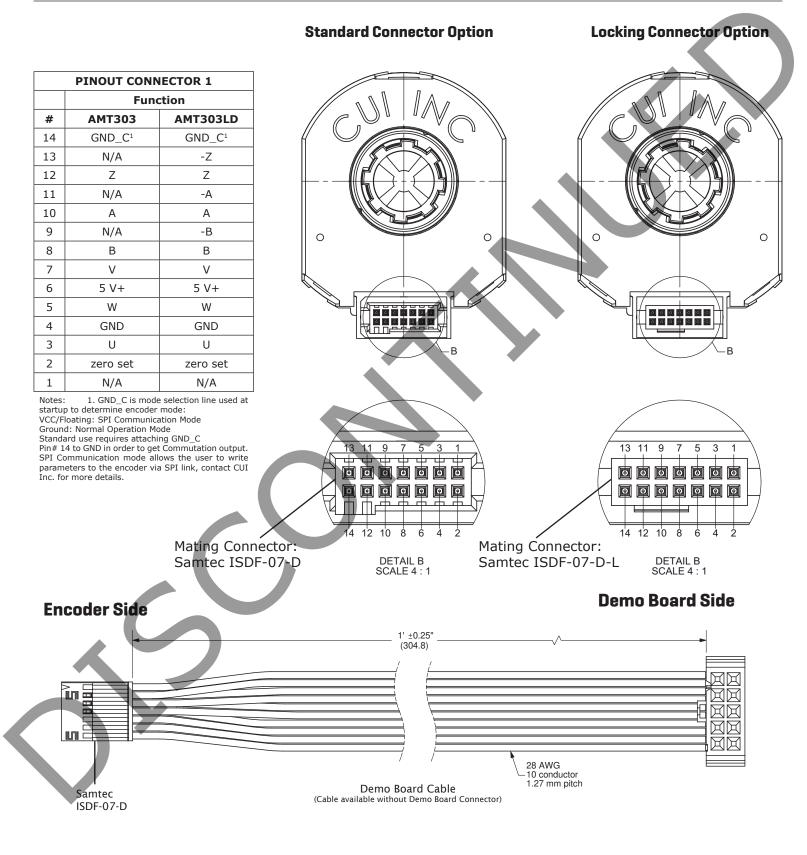
In order to provide maximum flexibility for our customers, the AMT303 series is provided in kit form standard. This allows the user to implement the encoder into a range of applications using one sku#, reducing engineering and inventory costs.



.....

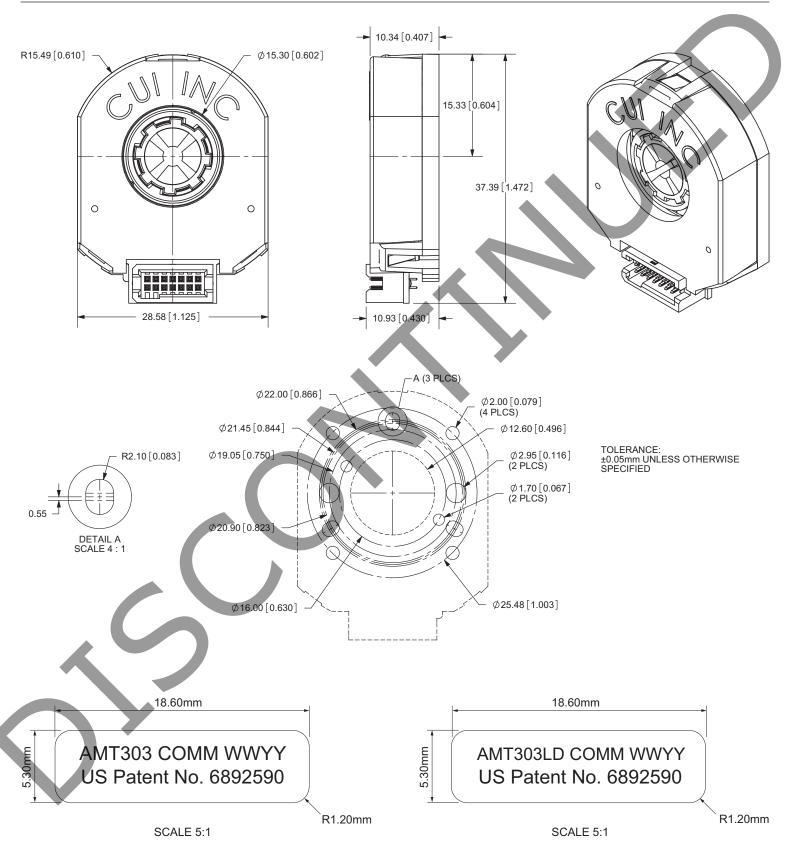
.....

ENCODER INTERFACE



.....

MECHANICAL DRAWING



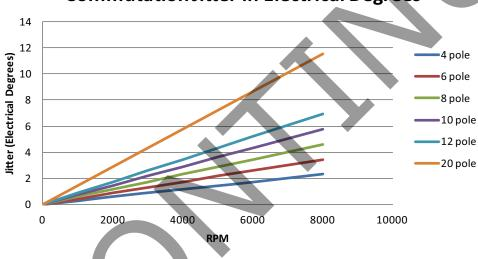
ENCODER OPERATIONAL MODE

Initialization mode:

 At power up the encoder goes through an initiation and stabilization procedure. This includes microprocessor stabilization and the program for combining Coarse and Fine channel of the encoder for getting the absolute start position. This takes less than 0.1 seconds.

Tracking mode:

- MCU 12 bit position register is updated from Fine Asic every 48 µs.
- The commutation program in the MCU has a compensation for the average delay caused by the update rate, leaving a remaining jitter of less than 24 μs RMS.
 - •The communication jitter expressed in electrical degrees will be proportional speed and does not reach 6 deg RMS until the speed reaches the following values:



Commutation Jitter in Electrical Degrees

COMMUTATION ALIGNMENT AND SETTING THE ZERO POINT

We strongly recommend the use of the AMT303 series demo board to set commutation zero. It greatly simplifies and expedites the process. The demo board also allows setting of resolution, # of motor poles, direction of quadrature increment, and commutation angle offset (when required). If you do not have or cannot obtain a **demo** board, use the following procedure to align the AMT303XX commutation angle with your motor:

- 1. Mount the AMT303 series encoder to the motor.
- 2. Put the motor in a 'locked rotor' condition. Consult your motor manufacturer if you are not certain how to lock the rotor for commutation alignment.
- 3. With the motor in a locked rotor position, pull pin# 2 (zero set) low, tie Pin 2 to Ground, to write the rotor position into non-volatile memory in the encoder.
- 4. Power cycle the encoder, i.e., remove power from it. The commutation position is now permanently aligned with the motor rotor zero position and will use this offset at initialization every time at startup.
 - Note: The procedure is based on the standard "WYE" motor phase connection configuration. If your motor uses other than the "WYE" phase connection, you must acquire the AMT303 series demo board to program the required offset to align encoder commutation signal zero with motor zero position.

REVISION HISTORY

rev.	description	date
1.0	initial release	05/04/2011
1.01	updated electrical specifications	06/10/2011
1.02	updated pin-out and speed specification	09/21/2011
1.03	addition of commutation jitter, shock, speed, and position accuracy, updated part number key	09/30/2011
1.04	updated Part Number Key	03/09/2012
1.05	clarification notes	08/17/2012
1.06	added locking connector drawing	03/29/2013
1.07	updated spec	01/30/2014
1.08	added axial play specification	03/25/2014

The revision history provided is for informational purposes only and is believed to be accurate.



Headquarters 20050 SW 112th Ave. Tualatin, OR 97062 800.275.4899

Fax 503.612.2383 cui.com techsupport@cui.com

.....

CUI offers a one (1) year limited warranty. Complete warranty information is listed on our website.

CUI reserves the right to make changes to the product at any time without notice. Information provided by CUI is believed to be accurate and reliable. However, no responsibility is assumed by CUI for its use, nor for any infringements of patents or other rights of third parties which may result from its use.

CUI products are not authorized or warranted for use as critical components in equipment that requires an extremely high level of reliability. A critical component is any component of a life support device or system whose failure to perform can be reasonably expected to cause the failure of the life support device or system, or to affect its safety or effectiveness.