imall

Chipsmall Limited consists of a professional team with an average of over 10 year of expertise in the distribution of electronic components. Based in Hongkong, we have already established firm and mutual-benefit business relationships with customers from, Europe, America and south Asia, supplying obsolete and hard-to-find components to meet their specific needs.

With the principle of "Quality Parts, Customers Priority, Honest Operation, and Considerate Service", our business mainly focus on the distribution of electronic components. Line cards we deal with include Microchip, ALPS, ROHM, Xilinx, Pulse, ON, Everlight and Freescale. Main products comprise IC, Modules, Potentiometer, IC Socket, Relay, Connector. Our parts cover such applications as commercial, industrial, and automotives areas.

We are looking forward to setting up business relationship with you and hope to provide you with the best service and solution. Let us make a better world for our industry!



Contact us

Tel: +86-755-8981 8866 Fax: +86-755-8427 6832 Email & Skype: info@chipsmall.com Web: www.chipsmall.com Address: A1208, Overseas Decoration Building, #122 Zhenhua RD., Futian, Shenzhen, China



BEAD Antenna

GSM 900/1800MHz

Features

- Omni directional Antenna
- Miniature Size:
 - Length = 16mm
 - DIA = 7mm
- VSWR <2
- 50Ω Impedance
- OdBi Gain (nominal)

Applications

- General Low Power Radio
- M2M Applications
- Telemetry

Description

The BEAD Antenna provides a compact PCB mounting solution where a high performance is required from a small space .

Available as straight or 90 degree mount this antenna is a general purpose omni-directional.

Ordering Information

PART No	Description	
ANT-BEAD-GSM	Miniature Bead Antenna	
ANT-BEAD-GSM90	Miniature Bead Antenna R/A Leg	







Technical Data



Parameter Description Frequency Band Nominal Impedance Polarization Return Loss Please See Data	900 / 1800MHz 50 ohm Vertical	
V.S.W.R Mechanical		2.5: 1
Antenna Type Antenna Material	POM	External Antenna
Antenna Dimensions Antenna Color Operating Temperature Range Storage Temperature Range		22.7mm ±2 Black ~+60°C ~+70°C

Notes

Optimum antenna performance is achieved with a Ground Plane. The following data was characterised with the setup as below

Test PCB, Size: $137(L) \times 57(W) \times 1(H)$ mm (for ref.)

Customisation

We are able to provide custom tuning of these antenna for specific customer applications. Please contact our sales dept for further information

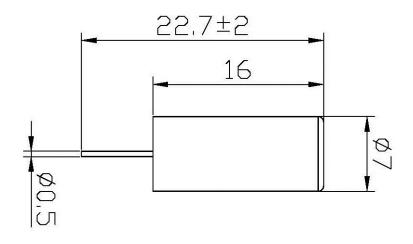




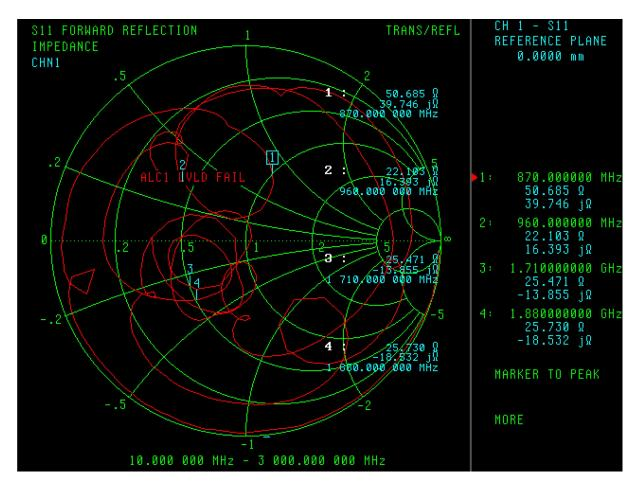


Straight Leg Version

Mechanical Detail

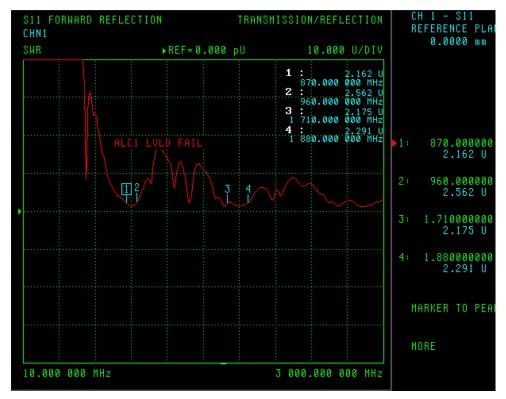


Performance Data — SMITH CHART

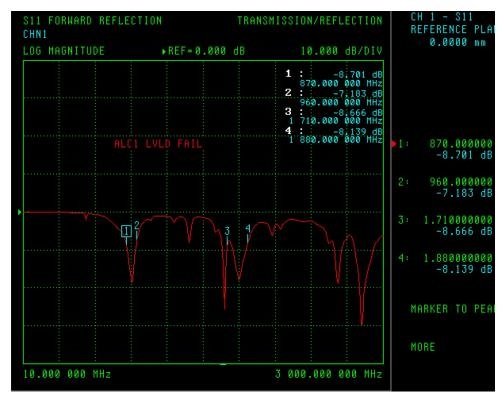




Performance Data – VSWR



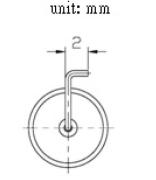
Performance Data — RETURN LOSS

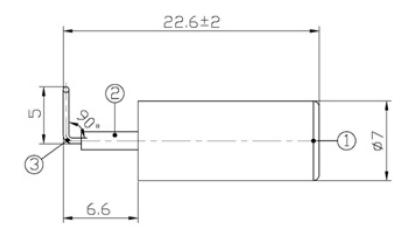




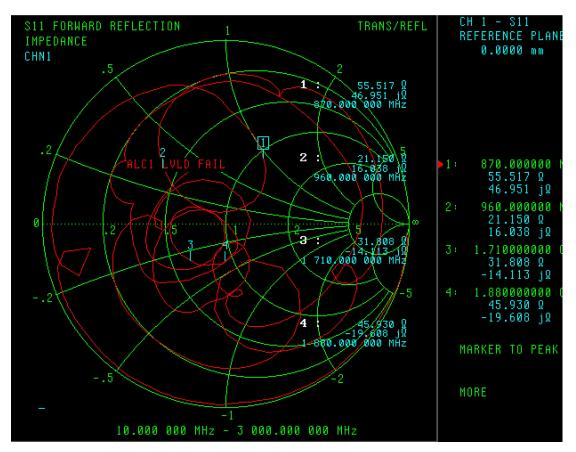
Bent Leg Version

Mechanical Detail



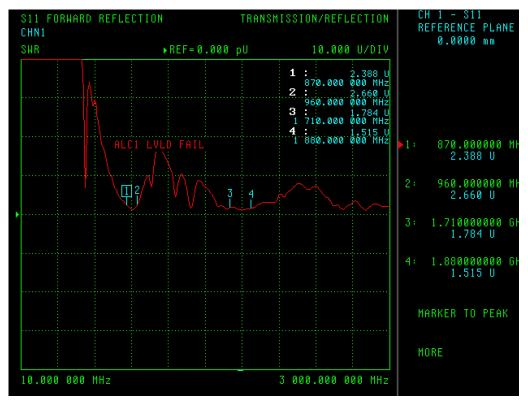


Performance Data — SMITH CHART

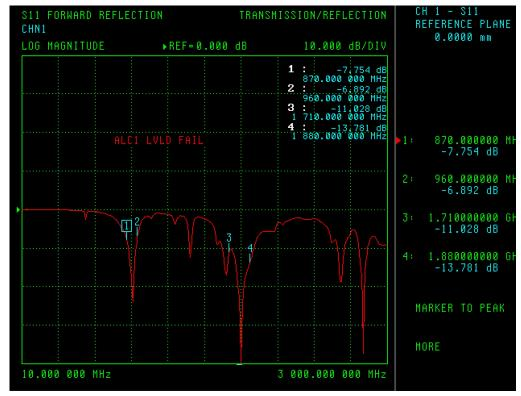




Performance Data – VSWR



Performance Data — RETURN LOSS





RF Solutions Ltd. Recycling Notice

Meets the following EC Directives:

DO NOT

Discard with normal waste, please recycle.

ROHS Directive 2002/95/EC

Specifies certain limits for hazardous substances.

WEEE Directive 2002/96/EC

Waste electrical & electronic equipment. This product must be disposed of through a licensed WEEE collection point. RF Solutions Ltd., fulfills its WEEE obligations by membership of an approved compliance scheme.

Waste Batteries and Accumulators Directive 2006/66/EC

Where batteries are fitted, before recycling the product, the batteries must be

removed and disposed of at a licensed collection point.

Environment Agency producer registration number: WEE/JB0104WV.

Disclaimer

Whilst the information in this document is believed to be correct at the time of issue, RF Solutions Ltd does not accept any liability whatsoever for its accuracy, adequacy or completeness. No express or implied warranty or representation is given relating to the information contained in this document. RF Solutions Ltd reserves the right to make changes and improvements to the product(s) described herein without notice. Buyers and other users should determine for themselves the suitability of any such information or products for their own particular requirements or specification(s). RF Solutions Ltd shall not be liable for any loss or damage caused as a result of user's own determination of how to deploy or use RF Solutions Ltd's products. Use of RF Solutions Ltd products or components in life support and/or safety applications is not authorised except with express written approval. No licences are created, implicitly or otherwise, under any of RF Solutions Ltd's intellectual property rights. Liability for loss or damage resulting or caused by reliance on the information contained herein or from the use of the product (s) liability for death or personal injury resulting from its negligence.

'n

www.rfsolutions.co.uk

RF Solutions Ltd William Alexander House, William Way, Burgess Hill, West Sussex, RH15 9AG Sales: +44(0)1444 227 910 Tech Support: +44(0)1444 227909