imall

Chipsmall Limited consists of a professional team with an average of over 10 year of expertise in the distribution of electronic components. Based in Hongkong, we have already established firm and mutual-benefit business relationships with customers from, Europe, America and south Asia, supplying obsolete and hard-to-find components to meet their specific needs.

With the principle of "Quality Parts, Customers Priority, Honest Operation, and Considerate Service", our business mainly focus on the distribution of electronic components. Line cards we deal with include Microchip, ALPS, ROHM, Xilinx, Pulse, ON, Everlight and Freescale. Main products comprise IC, Modules, Potentiometer, IC Socket, Relay, Connector. Our parts cover such applications as commercial, industrial, and automotives areas.

We are looking forward to setting up business relationship with you and hope to provide you with the best service and solution. Let us make a better world for our industry!



Contact us

Tel: +86-755-8981 8866 Fax: +86-755-8427 6832 Email & Skype: info@chipsmall.com Web: www.chipsmall.com Address: A1208, Overseas Decoration Building, #122 Zhenhua RD., Futian, Shenzhen, China



Model A Series

Features:

- 1-13/16" diameter
- 10-turn
- Wirewound





ELECTRICAL

Resistance Range, Ohms	10 to 500K
Standard Resistance Tolerance	< 100 Ohms = ±5%, ≥ 100 Ohms = ±3%
Minimum Practical Resistance Tolerance	±1%
Independent Linearity	$< 300 \text{ Ohms} = \pm 0.50\%, \ge 300 \text{ Ohms} = \pm 0.25\%$
Minimum Practical Independent Linearity	$\pm 0.15\%, \le 20 \text{ Ohms}$
	±0.10%, < 100 Ohms
	±0.075%, < 300 Ohms
	±0.05%, ≥ 300 Ohms
Power Rating, Watts	5.0 at 40°C derating to 0 at 85°C
Input Voltage, Maximum	1,000Vdc not to exceed power rating
Dielectric Strength	1,000V rms
Insulation Resistance, Minimum	1,000 Megohms
Noise, Maximum	500 Ohms: RT ≤ 2613.7 Ohms
	250 Ohms: RT > 2613.7 Ohms
Actual Electrical Travel	3600° + 4° – 0°
Tap Tolerance	\leq 20 Ohms = ±3°, < 100 Ohms = ±2°
	< 300 Ohms = ±1.5°, ≥ 300 Ohms = ±1°
End Voltage, Maximum	10 Ohms = 3%, 25 Ohms = 1.2%
(% of input voltage)	50 Ohms = 0.6%, ≥100 Ohms = 0.25%

This model available in a hybrid version - contact factory for details.

ENVIRONMENTAL (MIL-R-12934)

Operating Temperature Range	Static: -65°C to +85°C Dynamic: -40°C to +85°C
Temperature Cycling	5 cycles, -65°C to +85°C (5% ΔR)
Shock, 6ms Sawtooth	100G's (0.1ms discontinuity max.)
Vibration	6 hours, 10 to 55 Hz (5% ΔRT, 0.1ms discontinuity max.)
Moisture Resistance	Ten 24 hour cycles (3% ΔR)
High Temperature Exposure	1,000 hours at 85°C (5% ΔR)
Rotational Load Life	2 mil. shaft rev. + 900 hrs. at rated wattage at 40°C (5% ΔR)

General Note

TT Electronics reserves the right to make changes in product specification without notice or liability. All information is subject to TT Electronics' own data and is considered accurate at time of going to print.

TT Electronics | BI Technologies 4200 Bonita Place, Fullerton, CA USA 92835 | Ph: +1 714 447 2345 www.ttelectronics.com | sensors@ttelectronics.com

Model A Series



MECHANICAL

Total Mechanical Travel	3600° + 4° - 0°
Number of Gangs, Maximum	3
Weight, Nominal (Single Gang)	4.4 oz.
Static Stop Strength	550 ozin.
Backlash, Maximum	1°
Panel Nut Tightening Torque, Maximum	25 lbin.
Shaft End Play, Maximum	.005"
Shaft Runout, T.I.R., Maximum	.0005"
Pilot Diameter Runout, T.I.R., Maximum	.002"
Lateral Runout, T.I.R., Maximum	.003"
Shaft Radial Play, Maximum	.003"
Start/Run Torque, Maximum (per gang)	3.0 ozin.

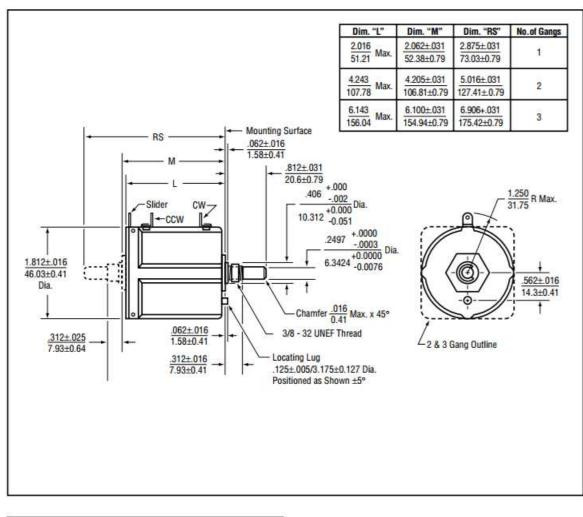
STANDARD RESISTANCE VALUES, OHMS

527447120	Theoretical	
Total	Resolution	Tempco
Resistance	(% Nominal)	of Wire
10	0.082	+800 ppm/°C *
25	0.040	+800 ppm/°C *
50	0.031	+800 ppm/°C *
100	0.040	±20 ppm/°C
200	0.031	±20 ppm/°C
500	0.024	±20 ppm/°C
1K	0.021	±20 ppm/°C
2K	0.016	±20 ppm/°C
5K	0.014	+130 ppm/°C *
10K	0.011	+130 ppm/°C *
20K	0.009	+130 ppm/°C *
50K	0.007	+130 ppm/°C *
100K	0.006	±20 ppm/°C
200K	0.005	±20 ppm/°C
300K	0.005	±20 ppm/°C
500K	0.005	±20 ppm/°C
	Lower tempco available as a special	model.

TT Electronics | BI Technologies 4200 Bonita Place, Fullerton, CA USA 92835 | Ph: +1 714 447 2345 www.ttelectronics.com | sensors@ttelectronics.com



Model A Series



METRIC CONVERSIONS			
1 in.	25.4mm	1 ozin.	
1 oz.	28.4 gm	1 lbin.	

TT Electronics reserves the right to make changes in product specification without notice or liability. All information is subject to TT Electronics' own data and is considered accurate at time of going to print.

TT Electronics | BI Technologies 4200 Bonita Place, Fullerton, CA USA 92835 |Ph: +1 714 447 2345 www.ttelectronics.com | sensors@ttelectronics.com

0,007 N-m 0,113 N-m

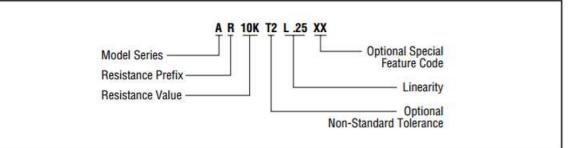
Model A Series



SPECIAL FEATURE CODES

Center Tap	CT
Linearity Tape	LT
Rear Shaft Extension	RS
Flatted Shaft	FS
Slotted Shaft	SS
Shaft Lock	SL
Color Coded	CC
Additional Gangs	2G or 3G

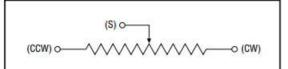
ORDERING INFORMATION



MATCHING TURNS COUNTING DIALS

2606, 2607, 2626, 2627, 2646, 2647, 2126, 2606S, 2607S, 2646S, 2647S, RB

CIRCUIT DIAGRAM



NOTES

Metric equivalents, based on 1 inch = 25.4mm are rounded to the same number of significant figures as in the original English units and are provided for general information only. Tolerances unless otherwise specified: Linear = ±.01 inches (.25mm) Angular = ± 2 degrees

General Note

TT Electronics reserves the right to make changes in product specification without notice or liability. All information is subject to TT Electronics' own data and is considered accurate at time of going to print.

TT Electronics | BI Technologies 4200 Bonita Place, Fullerton, CA USA 92835 | Ph: +1 714 447 2345 www.ttelectronics.com | sensors@ttelectronics.com