

Chipsmall Limited consists of a professional team with an average of over 10 year of expertise in the distribution of electronic components. Based in Hongkong, we have already established firm and mutual-benefit business relationships with customers from, Europe, America and south Asia, supplying obsolete and hard-to-find components to meet their specific needs.

With the principle of "Quality Parts, Customers Priority, Honest Operation, and Considerate Service", our business mainly focus on the distribution of electronic components. Line cards we deal with include Microchip, ALPS, ROHM, Xilinx, Pulse, ON, Everlight and Freescale. Main products comprise IC, Modules, Potentiometer, IC Socket, Relay, Connector. Our parts cover such applications as commercial, industrial, and automotives areas.

We are looking forward to setting up business relationship with you and hope to provide you with the best service and solution. Let us make a better world for our industry!



Contact us

Tel: +86-755-8981 8866 Fax: +86-755-8427 6832

Email & Skype: info@chipsmall.com Web: www.chipsmall.com

Address: A1208, Overseas Decoration Building, #122 Zhenhua RD., Futian, Shenzhen, China








High Power Fixed Attenuators (Heat sink Mounting Type)

AT-1200 and AT-1300 Series



■Features

1.Small Size and Economical

Beryllia is used for the material of the resistance element to enable the attenuation to be of small size and low cost.

2. High Power Capacity

Mounting these attenuators to a heat sink permits the AT-1200 Series to be used at up to 30 W and the AT-1300 Series to be used at up to 50 W.

3. High Reliability

These attenuators show stable characteristics for environments of varying temperature, humidity, and gases.

■Product Specifications

Ratings	Frequency range (Note) Characteristic impedance Maximum Input Power (Note)	DC to 2.0 GHz 50 ohms 30 to 50 W	Operating temperature range Operating relative humidity	-10°C to +65°C 95% Max.
---------	--	--	--	----------------------------

Note: The frequency range and the maximum input power will differ depending on the products.

Item	Standard	Conditions		
1.Vibration	No electrical discontinuity of 1 μ s or more	Frequency of 10 to 2000 Hz, overall amplitude of 1.52 mm acceleration of 98 m/s² for 2 hours in each of 3 directions		
2.Shock	No damage, cracks, or parts dislocation	Acceleration of 490 m/s², sine half-wave waveform, 3 cycles in each of the 3 axis		
3.Temperature cycle	No damage, cracks, or parts dislocation	Temperature: -55° C \rightarrow +15 $^{\circ}$ C to +35 $^{\circ}$ C \rightarrow +85 $^{\circ}$ C \rightarrow +15 $^{\circ}$ C to +35 $^{\circ}$ Time: 30 \rightarrow 15 max. \rightarrow 30 \rightarrow 15 max. (Minutes) 5 cycles		

[●]The test method conforms to MIL-STD-202.

■Materials

Part	Material	Finish		
Connector Body	Stainless steel	Passivated		
Body	Aluminum	Conductive white alumite		
Female contacts	Beryllium copper	Gold plating		
Insulation	PTFE			
Attenuation element	Metal film			

■Ordering Information

A I: Indicates a fixed attenuator	(3) Attenuation		
	10 : 10dB		
2 Indicates the Series Name	20 : 20dB		
(Maximum Usable Power)	4 Coupling Portion		
12: HRM type plug - jack 30W	H·J: SMA type jack - jack		
13: N type plug - jack 50W	N·H: N type jack - SMA type jack		
	(40): RoHS Compliant		

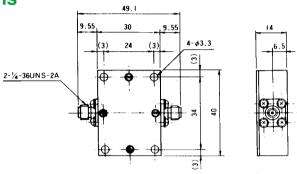
All non-Rolland 1250 have de and 1250 ha

■Specifications

	Part Number	Frequency Range (GHz)	Attenuation (dB)	V.S.W.R. (Max)	Impedance (ohms)	Power (W)	Heat Sink Temperature at Maximum Load (°CMax)	Connectors	Weight (g)	RoHS
\triangle	AT-1210-H · J	DC~1	10±0.5	1.2	50	30M(CM)	+65	HRM-J·J	54	
\triangle	AT-1220-H · J	DC~1	20±0.5	1.2	50	30W(CW)	+65	HRM-J·J	54	YES
\triangle	AT-1310-H · J ※	DC~2	10±0.5	1.2	50	50W(CW)	+65	HRM-J·J	54	163
\triangle	AT-1320-H · J ※	DC~2	20±0.5	1.2	50	50W(CW)	+65	HRM-J·J	54	

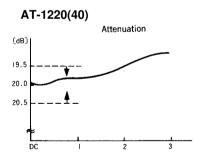
^{*}The AT-1300 Series has input and output directivity.

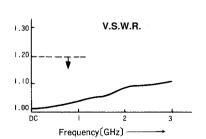
■External Dimensions

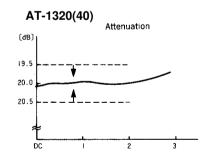


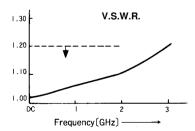
AT-1200-H · J(40) AT-1300-H · J(40)

■Typical Data









[⚠]Beryllia is used in this product. Please follow associated laws when disposing.