mail

Chipsmall Limited consists of a professional team with an average of over 10 year of expertise in the distribution of electronic components. Based in Hongkong, we have already established firm and mutual-benefit business relationships with customers from, Europe, America and south Asia, supplying obsolete and hard-to-find components to meet their specific needs.

With the principle of "Quality Parts, Customers Priority, Honest Operation, and Considerate Service", our business mainly focus on the distribution of electronic components. Line cards we deal with include Microchip, ALPS, ROHM, Xilinx, Pulse, ON, Everlight and Freescale. Main products comprise IC, Modules, Potentiometer, IC Socket, Relay, Connector. Our parts cover such applications as commercial, industrial, and automotives areas.

We are looking forward to setting up business relationship with you and hope to provide you with the best service and solution. Let us make a better world for our industry!

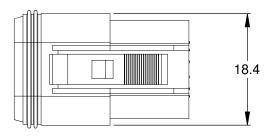


Contact us

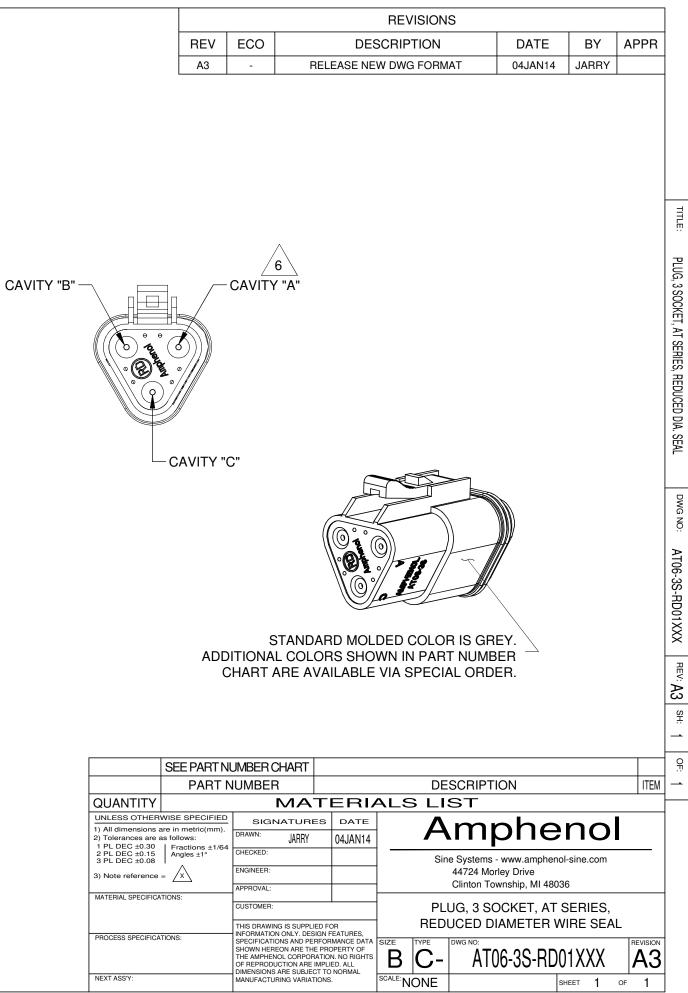
Tel: +86-755-8981 8866 Fax: +86-755-8427 6832 Email & Skype: info@chipsmall.com Web: www.chipsmall.com Address: A1208, Overseas Decoration Building, #122 Zhenhua RD., Futian, Shenzhen, China



REV	ECO	
A3	-	



23



NOTES: UNLESS OTHERWISE SPECIFIED

- 1. MATERIAL: HOUSING: THERMOPLASTIC SEAL: SILICONE RUBBER
- 2. MODIFICATIONS: REDUCED DIAMETER WIRE SEAL

3. SPECIFICATIONS:

3.1 CURRENT RATING: 13 AMPS 3.2 OPERATING TEMPERATURE: -55°C TO +125°C 3.3 DIELECTRIC WITHSTANDING VOLTAGE: LESS THAN 2 MILLIAMPS CURRENT LEAKAGE @ 1500 VOLTS AC. 3.4 INSULATION RESISTANCE: 1000 MEGOHMS MIN @ 25°C. 3.5 MOISTURE RESISTANCE: IP67 (MATED CONDITION) 3.6 MATING CYCLE DURABILITY: 100 CYCLES 3.7 RoHS COMPLIANT

REQUIRES CONTACT

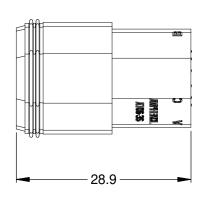
RETENTION WEDGE AW3S⁺

4. MATING PART: AT04-3P* RECEPTACLE (* = MODIFICATIONS AND COLORS)

5. ALL DIMENSIONS ARE FOR REFERENCE USE ONLY.

6 CONTACT SIZE AND REAR SEAL WIRE RANGE:

CONTACT	MIN. INSUL	MAX. INSUL	TYPICAL
SIZE	O.D.	O.D.	WIRE RANGE
16	1.35 mm (.053 in)	3.05 mm (.120 in)	



PART NUMBER CHART			
COLOR	PART NUMBER		
GREY	AT06-3S-RD01		
BLACK	AT06-3S-RD01BLK		
BLUE	AT06-3S-RD01BLU		
BROWN	AT06-3S-RD01BRN		
GREEN	AT06-3S-RD01GRN		
RED	AT06-3S-RD01RED		
WHITE	AT06-3S-RD01WHT		
YELLOW	AT06-3S-RD01YEL		

	SEE PART NUMBER CHA		
	PART NUMBER		
QUANTITY		Μ	
	NLESS OTHERWISE SPECIFIED		
 All dimensions are in metric(mm). Tolerances are as follows: PL DEC ±0.30 Fractions ±1/64 		DRAWN: JA	
2 PL DEC ±0.30 2 PL DEC ±0.15 3 PL DEC ±0.08	Fractions ±1/64 Angles ±1°	CHECKED:	
3) Note reference = X MATERIAL SPECIFICATIONS:		ENGINEER:	
		APPROVAL:	
		CUSTOMER:	
		THIS DRAWING IS S	
PROCESS SPECIFICATIONS:		INFORMATION ONL SPECIFICATIONS A SHOWN HEREON A THE AMPHENOL CO OF REPRODUCTIO DIMENSIONS ARE S	
NEXT ASS'Y:		MANUFACTURING \	