imall

Chipsmall Limited consists of a professional team with an average of over 10 year of expertise in the distribution of electronic components. Based in Hongkong, we have already established firm and mutual-benefit business relationships with customers from, Europe, America and south Asia, supplying obsolete and hard-to-find components to meet their specific needs.

With the principle of "Quality Parts, Customers Priority, Honest Operation, and Considerate Service", our business mainly focus on the distribution of electronic components. Line cards we deal with include Microchip, ALPS, ROHM, Xilinx, Pulse, ON, Everlight and Freescale. Main products comprise IC, Modules, Potentiometer, IC Socket, Relay, Connector. Our parts cover such applications as commercial, industrial, and automotives areas.

We are looking forward to setting up business relationship with you and hope to provide you with the best service and solution. Let us make a better world for our industry!



Contact us

Tel: +86-755-8981 8866 Fax: +86-755-8427 6832 Email & Skype: info@chipsmall.com Web: www.chipsmall.com Address: A1208, Overseas Decoration Building, #122 Zhenhua RD., Futian, Shenzhen, China



ATC AT Series 0603 RF/Microwave Attenuator

- Thin Film Design
- Power Rating Up to 1 watt
- Frequency Response +/- 0.5 dB
- Characterized to 20 GHz
- CPW and Microstrip
 Applications

- EIA 0603 SMT
- Highest Power in Class
- AIN construction
- Balanced Pi design
- Non-Magnetic
- RoHs compliant

ATC's new RF/Microwave SMT Attenuator Series (AT) is manufactured with the highest quality materials for reliable and repeatable performance. These devices are constructed with Aluminum Nitride (AIN) and are available in a standard EIA 0603 case size. The AT Series exhibits excellent performance characteristics for the most demanding RF/ Microwave applications.


The AT provides virtually flat loss over a broad frequency spectrum. Thin film metallization provides for very stable characteristics over temperature and time. Its balanced PI design provides even current distribution and accurate attenuation characteristics from DC to 20 GHz. It is designed to meet a wide range of RF and microwave large and small signal level applications. The AT is ideal for impedance matching, input padding, signal level tuning, and many other critical RF/Microwave applications. The AT is rated highest power in class and is suitable for microstrip and CPW applications.

The non-magnetic termination is available providing a range of attachment options such as eutectic die-bonding, conductive epoxies, and soldering. The AT is fully compatible with high speed automated pick-and-place processing.

Typical applications: Telecommunications, Satellite Communications, Cellular Base Stations, Microwave Radio, ISM, RF/Microwave Power, Military /Aerospace, Test and Measurement.

Functional applications: Impedance Matching, Input Padding, Signal Level Tuning, Signal Conditioning.

Note: Consult Factory for other attenuation values, termination styles and case sizes.



ENVIRONMENTAL SPECIFICATIONS

OPERATING TEMPERATURE: -55°C to +150°C 100% inspection Per MIL-STD-883

ELECTRICAL AND MECHANICAL SPECIFICATIONS

NOMINAL IMPEDANCE: 50 Ohms

FREQUENCY RANGE: DC to 20 GHz

VALUES AVAILABLE: 0 to 10 dB (1 dB increments)

INPUT POWER CW: 1W: 0 to 6 dB 0.75W: 7 to 10 dB

VSWR: 1.25:1 typical

FREQUENCY RESPONSE (dB):

D.C. to 10 GHz: ±0.50 dB >10 GHz: ±1 dB

SUBSTRATE MATERIALS: AIN (1 to 10 dB) Al₂O₃ (0 dB)

RESISTORS: Tantalum Nitride

TERMINAL: Thin Film metal stack, Au

3

A MERICAN ATC North America sales@atceramics.com TECHNICAL

ATC Europe saleseur@atceramics.com CERAMICS ATC Asia

sales@atceramics-asia.com

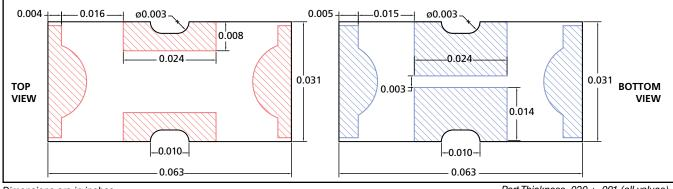
CS MHE ENGINE

ENGINEERS' CHOICE® ISO 9001 REGISTERED COMPANY

THE ENGINEERS' CHOICE®

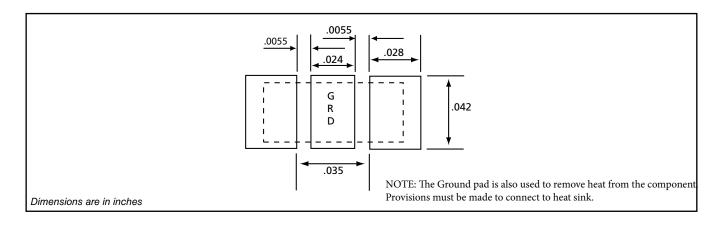
www.atceramics.com

Mechanical Configurations

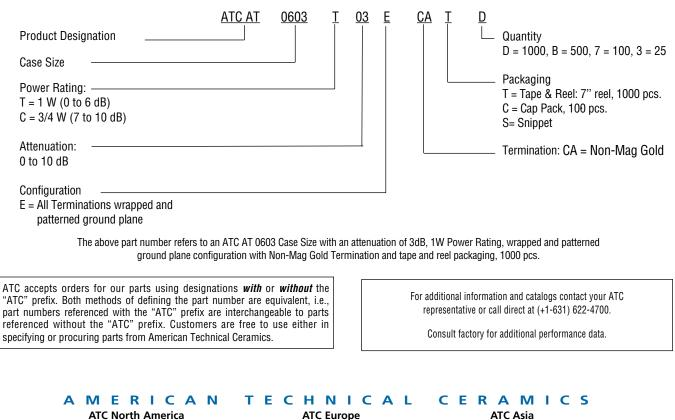


Dimensions are in inches

Part Thickness .020 ± .001 (all values)



ATC PART NUMBER CODE

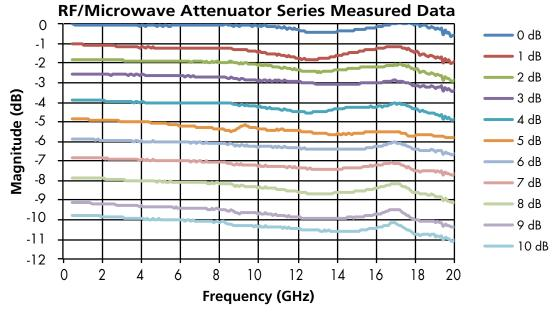


ATC North America sales@atceramics.com

ATC Asia sales@atceramics-asia.com

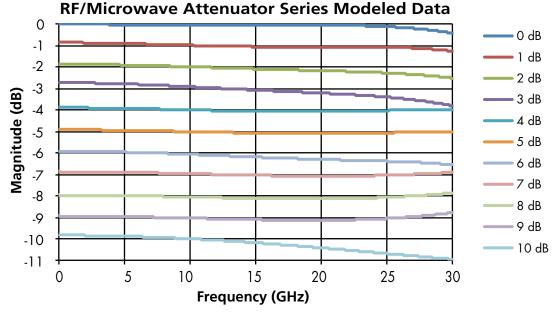
saleseur@atceramics.com www.atceramics.com

ATC AT Series 0603 RF/Microwave Attenuator Performance Data





All testing performed on 13.3-mil-thick Rogers RO4350 microstrip board, with the UUT subtending a 44 mil gap in a 30 mil-wide center trace (nominal 50-ohm characteristic impedance). Measurements were made using a four-receiver architecture. Measurements have been de-embedded to the edges of the UUT using a standard TRL calibration procedure.



RF / Microwave Attenuator Modeled Data Description

Models were simulated using Ansoft HFSS version 14 in a perfect 50 ohm environment with ideal ports placed at the edge of the pads to ground. The boundary condition was set to be a radiating boundary in air.

Sales of ATC products are subject to the terms and conditions contained in American Technical Ceramics Corp. Terms and Conditions of Sale (ATC document #001-992). Copies of these terms and conditions will be provided upon request. They may also be viewed on ATC's website at www.atceramics.com/productfinder/default.asp. Click on the link for Terms and Conditions of Sale.

ATC has made every effort to have this information as accurate as possible. However, no responsibility is assumed by ATC for its use, nor for any infringements of rights of third parties which may result from its use. ATC reserves the right to revise the content or modify its product without prior notice.

© 2016 American Technical Ceramics Corp. All Rights Reserved

AMERICAN	ТЕСНИІСАЬ	CERAMICS	
ATC North America	ATC Europe	ATC Asia	
sales@atceramics.com	saleseur@atceramics.com	sales@atceramics-asia.com	

ATC # 001-1149 Rev. C; 9/17

www.atceramics.com