imall

Chipsmall Limited consists of a professional team with an average of over 10 year of expertise in the distribution of electronic components. Based in Hongkong, we have already established firm and mutual-benefit business relationships with customers from, Europe, America and south Asia, supplying obsolete and hard-to-find components to meet their specific needs.

With the principle of "Quality Parts, Customers Priority, Honest Operation, and Considerate Service", our business mainly focus on the distribution of electronic components. Line cards we deal with include Microchip, ALPS, ROHM, Xilinx, Pulse, ON, Everlight and Freescale. Main products comprise IC, Modules, Potentiometer, IC Socket, Relay, Connector. Our parts cover such applications as commercial, industrial, and automotives areas.

We are looking forward to setting up business relationship with you and hope to provide you with the best service and solution. Let us make a better world for our industry!



Contact us

Tel: +86-755-8981 8866 Fax: +86-755-8427 6832 Email & Skype: info@chipsmall.com Web: www.chipsmall.com Address: A1208, Overseas Decoration Building, #122 Zhenhua RD., Futian, Shenzhen, China



General Specifications

Electrical Capacity (Resistive Load)

Logic Level:

0.4VA maximum @ 28V AC/DC maximum (Applicable Range 0.1mA ~ 0.1A @ 20mV ~ 28V)

Other Ratings

Contact Resistance:	50 milliohms maximum
Insulation Resistance:	500 megohms minimum @ 250V DC
Dielectric Strength:	250V AC minimum between contacts for 1 minute minimum
Mechanical Life:	500,000 operations minimum
Electrical Life:	500,000 operations minimum
Nominal Operating Force:	Standard: 1.5N ±0.5 Newtons
	High: 2.5N ±0.8 Newtons
Stroke:	1.5mm (.059″)

Materials & Finishes

Actuator:	Silicon rubber
Case:	Polycarbonate resin
Base:	Glass fiber reinforced polyamide resin
Movable Contact:	Silver over nickel with gold plating
Stationary Contacts:	Brass with gold plating
Switch Terminals:	Brass with gold plating

Environmental Data

Operating Temperature Range:	–25°C through +50°C (–13°F through +122°F) for Illuminated –25°C through +70°C (–13°F through +158°F) for Nonilluminated
Humidity:	90 ~ 95% humidity for 96 hours @ 40°C (104°F)
Vibration:	10 ~ 55Hz with peak-to-peak amplitude of 1.5mm traversing the frequency range & returning in 1 minute; 3 right angled directions for 2 hours
Shock:	50G (490m/s ²) acceleration (tested in 6 right angled directions, with 5 shocks in each direction)
Installation	
Cap Installation Force:	5.0N maximum downward force on actuator

PCB Processing

Soldering:	Wave Soldering: 270°C maximum @ 6 seconds maximum
	Manual Soldering: 390°C maximum @ 4 seconds maximum
Cleaning:	These devices are not process sealed. Hand clean locally using alcohol based solution.

Standards & Certifications

The NPO1 Series pushbuttons have not been tested for UL recognition or CSA certification. These switches are designed for use in a low-voltage, low-current, logic-level circuit. When used as intended in a logic-level circuit, the results do not produce hazardous energy.

Rotaries

Slides

Toggles

Rockers

Keylocks Programmable Illuminated PB Pushbuttons

D

÷

Touch

Toggles

Rockers

Keylocks Programmable Illuminated PB Pushbuttons

Rotaries

Slides

Tactiles

÷

Touch

Indicators

Supplement Accessories

Distinctive Characteristics

Soft touch actuation achieved by mechanical silicon rubber structure.

Distinct, long stroke of 1.5mm (.059").

Entire cap is fully illuminated with single or bicolor LED.

Compact design with dimension of 12.5mm (.492") from PC board to top of cap.


Alternating legend options with bicolor LED.

Available in both high (2.5N) or standard (1.5N) operating force.

Gold plated contacts provide high reliability.

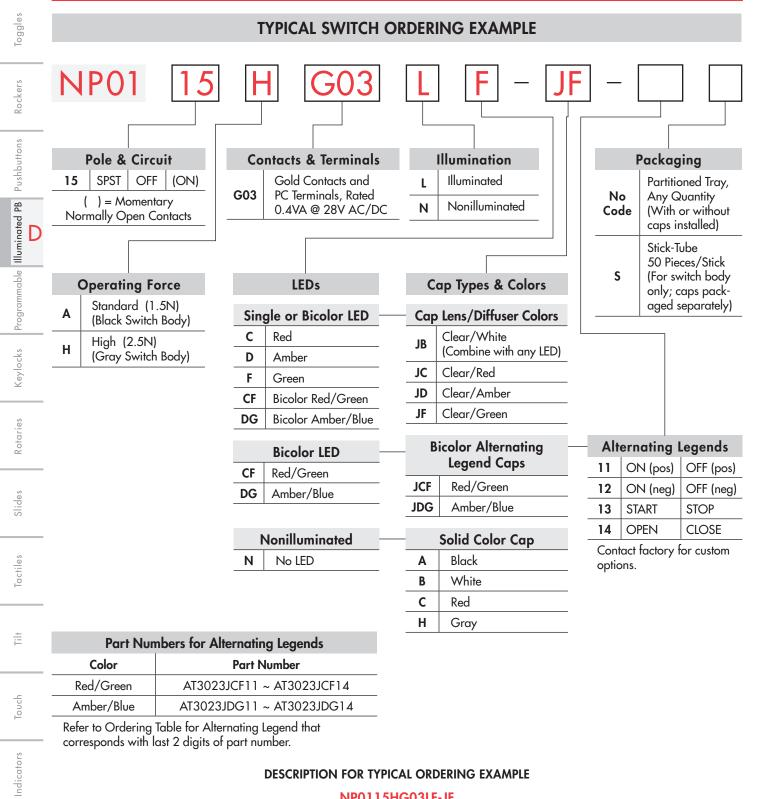
Crimped terminals ensure secure PC mounting and prevent dislodging during soldering.

Molded-in terminals prevent entry of flux, solvents, and other contaminants.



Actual Size





DESCRIPTION FOR TYPICAL ORDERING EXAMPLE

NP0115HG03LF-JF

Clear Lens with Green Diffuser High (2.5N) **Operating Force** Green LED SPST **OFF-Momentary ON Circuit** Gold Contacts with 0.4VA Rating Normally Open Contacts Straight PC Terminals



Supplement Accessories

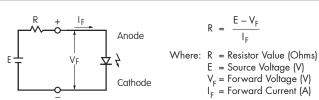
Subminiature Smooth Actuation Pushbuttons

Series NP01

		1		Illuminat	ed Models	F		
	Plunger Position () = Momentary			Connected	ł Terminals	Thr	hrow & Switch Schematic	
ole	Model	Normal	Down	-	-	L2, 2 Lamp	ch is marked with LC1, 1, L3, L4, L1, 2, LC2. o circuit is isolated and requires an rnal power source.	
SP	NP0115AG03L NP0115HG03L	OFF	(ON)	Normally Open	1-2	SPST	↓ 2 (+)O (-)	[
		1	I	Nonillumin	ated Models	i		_
		Plunger () = Mo	Position	Connected	l Terminals	Thr	row & Switch Schematic	
ole	Model	Normal	Down	-	-		ch is marked with LC1, 1, L3, L4, L1, , LC2.	
SP	NP0115AG03N NP0115HG03N	OFF	(ON)	Normally Open	1-2	SPST		_
				OPERATII	NG FORC	Έ.		r.
A Standard Nominal Operating Force				High Nominal Operating Force 2.5 ±0.8N				
	Switch base is Blac	k			S	Switch base is Gra	YE	
			CONTA	CTS, TERN	AINALS, &	& RATING		-
G03	Gold Contacts		Stre	aight PC Term	inals	0.4VA	A maximum @ 28V AC/DC maximu	m
				ILLUMI	NATION			
L Illuminated Nonilluminated –								

LED COLORS & SPECIFICATIONS

LEDs are an integral part of the switch and not available separately. The electrical specifications shown are determined at a basic temperature of 25°C.



If the source voltage exceeds the forward voltage, a ballast resistor is required. Specifications in parentheses () below for Bicolor LED denote simultaneous illumination of Red and Green.

	ATTENTION	Single Color LED			Bicolor LED				
_	ELECTROSTATIC SENSITIVE DEVICES	C D		F	C	F	D	DG	
	Color	Red	Amber	Green	Red	Green	Amber	Blue	
υ	Maximum Forward Current I _{FM}	30mA	30mA	25mA	30 (25)mA	25 (25)mA	30mA	30mA	
	Typical Forward Current I _F	20mA	20mA	16mA	20 (20)mA	16 (5)mA	20mA	20mA	
	Forward Voltage V _F	1.95V	2.0V	3.3V	1.95V 3.3V		2.0V	3.2V	
	Maximum Reverse Voltage V _{RM}	5V	5V	5V	5V	5V	5V	5V	
	Current Reduction Rate ΔI_{F}	0.41mA/°C above 25°C	0.38mA/°C above 25°C	0.33mA/°C above 25°C	0.40mA/°C above 25°C	0.33mA/°C above 25°C	0.40mA/°C above 25°C	0.40mA/°C above 25°C	
	Ambient Temperature Range -25° ~ +50°C					−25° ~ +50°C			
		Red or _{LC} Green LEDs ⁽⁺⁾					Der/Blue lor LED	→ ¹⁴ (-) Blue → ¹³ (-) Amber → ¹² (-) Amber → ¹² (-) Blue	
			CAP TY	PES & COL	ORS				
	AT3022 12mm Square Cap Material: Polycarbonate Resin AT3022 12mm Square Cap Material: Polycarbonate Resin AT3022 10.2) 402 JC Clear Lens/White Diffuser Clear Lens/Red Diffuser JF Clear Lens/Green Diffuser								
		/ (12.0) 34	Alternating Leg	gend Cap for E	Sicolor LED				
	AT3023 12mm Square Cap Material: Polycarbonate Resin	472 (10.2) 402	JCF JDG	⊐ kea/Green	e	Clear Le Alternati	ns ing Legend Filt	er	
	Standard Alternating Legend Pairs								
	II O N OFF	12	ON OF	F 13	START	STOP	14 OPE		
	Green/Red		Green/Red		Green/	'Red	C	Green/Red	
	or Blue/Amber		or Blue/Amber		or Blue/Ai	mber	B	or ue/Amber	
	Legend	illumination is c Cor d illustrations are	ntact factory fo approximate re	r other Alterna presentations of t	ting Legends.			<u>אואו</u> ח	
	D78 www.nkkswitches.com								

Slides Rotaries Keylocks Programmable Illuminated PB Pushbuttons

Tactiles

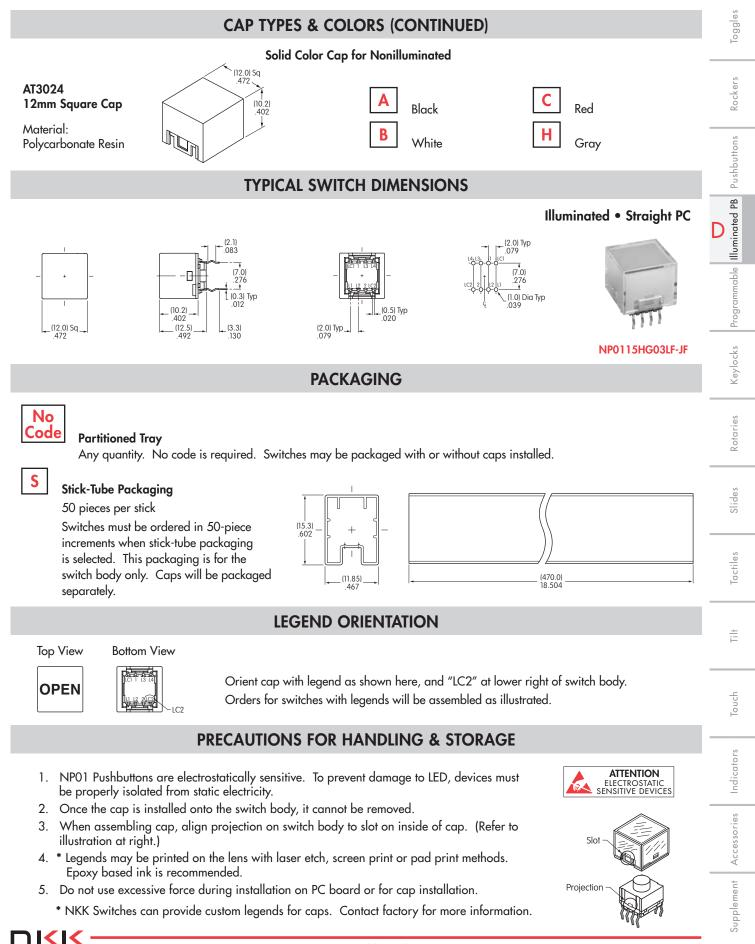
ŧ

Touch

Supplement Accessories Indicators

www.nkkswitches.com





www.nkkswitches.com

снея