

Chipsmall Limited consists of a professional team with an average of over 10 year of expertise in the distribution of electronic components. Based in Hongkong, we have already established firm and mutual-benefit business relationships with customers from, Europe, America and south Asia, supplying obsolete and hard-to-find components to meet their specific needs.

With the principle of "Quality Parts, Customers Priority, Honest Operation, and Considerate Service", our business mainly focus on the distribution of electronic components. Line cards we deal with include Microchip, ALPS, ROHM, Xilinx, Pulse, ON, Everlight and Freescale. Main products comprise IC, Modules, Potentiometer, IC Socket, Relay, Connector. Our parts cover such applications as commercial, industrial, and automotives areas.

We are looking forward to setting up business relationship with you and hope to provide you with the best service and solution. Let us make a better world for our industry!



## Contact us

Tel: +86-755-8981 8866 Fax: +86-755-8427 6832

Email & Skype: info@chipsmall.com Web: www.chipsmall.com

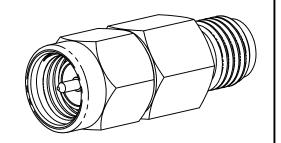
Address: A1208, Overseas Decoration Building, #122 Zhenhua RD., Futian, Shenzhen, China

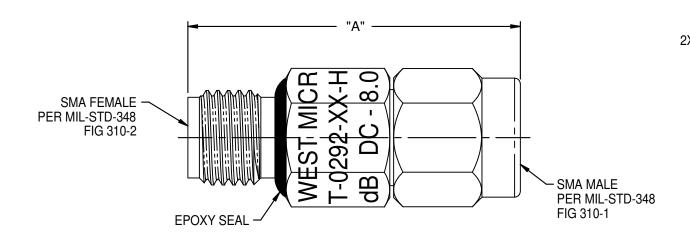


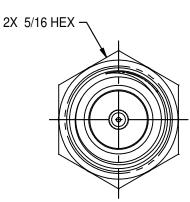




ATTENUATION VALUE	"A"
0 - 12.5 dB	.86
13 - 30 dB	1.02







NOTES: UNLESS OTHERWISE SPECIFIED.

- 1. SPECIFICATIONS:
  - 1.1 FREQUENCY RANGE: DC 8.0 GHz
  - 1.2 ATTENUATION ACCURACY:

0 dB: +0.3/-0 dB

0.5 - 6 dB: ±0.3 dB

6.5 - 20 dB: ±0.5 dB

20.5 - 30 dB: ±1.0 dB

- 1.3 MAXIMUM VSWR: 1.07 +.015f (GHz)
- 1.4 MAXIMUM INPUT POWER:

AVERAGE: 2 WATTS AT +25°C, DERA TED LINEARLY

TO 0.5 WATTS AT +125℃.

PEAK: 200 WATTS FOR A DUTY CYCLE OF 5 X 10^-4, MAX PULSE DURATION OF 5 MICROSECONDS.

- 1.5 OPERATING TEMP. RANGE: -65℃ TO +125℃
- 1.6 FINISH: PASSIVATED STAINLESS STEEL.

cinch	3RD ANGLE PROJECTION	MIDWEST MICROWAVE			
This PROPRIETARY Document is property of Cinch Connectivity	RoHS 2002/95/EC	ATTENUATOR 0 - 30 dB			
Solutions: It is confidential in nature, non-transferable, and issued with the clear understanding that it is not traced or copied without permission and is returnable upon demand.  INTERPRET DRAWING IN ACCORDANCE WITH ASME Y14.5-2009.	UNLESS OTHERWISE SPECIFIED UNITS: INCH .XX ±.02 .XXX ±.005	ATT-0292-XX-HEX-02			
	ANGLES ±2°	Size	DO NOT SCALE DRAWING	Date: 10/1/2014	Sheet 1 of 1