

Chipsmall Limited consists of a professional team with an average of over 10 year of expertise in the distribution of electronic components. Based in Hongkong, we have already established firm and mutual-benefit business relationships with customers from, Europe, America and south Asia, supplying obsolete and hard-to-find components to meet their specific needs.

With the principle of "Quality Parts, Customers Priority, Honest Operation, and Considerate Service", our business mainly focus on the distribution of electronic components. Line cards we deal with include Microchip, ALPS, ROHM, Xilinx, Pulse, ON, Everlight and Freescale. Main products comprise IC, Modules, Potentiometer, IC Socket, Relay, Connector. Our parts cover such applications as commercial, industrial, and automotives areas.

We are looking forward to setting up business relationship with you and hope to provide you with the best service and solution. Let us make a better world for our industry!



## Contact us

Tel: +86-755-8981 8866 Fax: +86-755-8427 6832


Email & Skype: info@chipsmall.com Web: www.chipsmall.com

Address: A1208, Overseas Decoration Building, #122 Zhenhua RD., Futian, Shenzhen, China

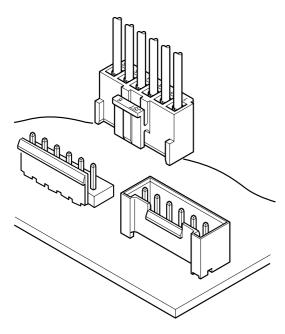








## 3.96mm pitch/Disconnectable Crimp style connectors



This small, field-proven connector for printed circuit boards is reliable and has a large current carrying capacity. It can be used with a wide variety of signal, power supply, and output circuits that appear in consumer electronic products.

- Proven box contact
- · Compact connector with a large capacity
- Secure contact and mounting

#### Specifications —

• Current rating: 10A AC, DC (AWG #16)

Voltage rating: 250V AC, DC

• Temperature range: -25°C to +85°C

(including temperature rise in applying

electrical current)

• Contact resistance: Initial value/ 10m  $\Omega$  max.

After environmental testing/ 20m  $\Omega$  max.

Insulation resistance: 1,000M Ω min.
Withstanding voltage: 1,500V AC/minute
Applicable wire: AWG #22 to #16
Applicable PC board thickness: 1.6mm

#### Note

Do not branch in parallel current which exceeds the rated current. If branched in parallel, current imbalance or other problems may develop. If it is absolutely necessary to branch such a large current in parallel, be sure to use contacts made of phosphor bronze. Design the circuits without causing imbalance and provide an extra margin for each circuit.

- \* Compliant with RoHS.
- \* Refer to "General Instruction and Notice when using Terminals and Connectors" at the end of this catalog.
- \* Contact JST for details.

#### Standards-

Recognized E60389

Certified LR20812

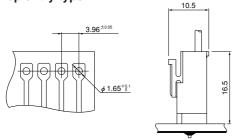
Locking header Side entry type

-{6}

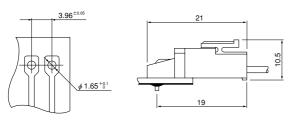
3.96 ±0.0

△ R75122

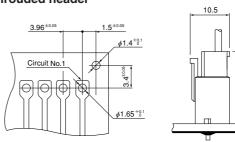
#### Locking header Top entry type



## Locking header Side entry type with PCB stabilizer



### Shrouded header



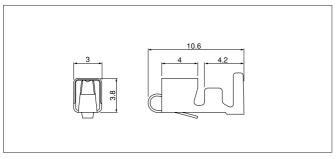
\*11.0 max. when used with the VR connector receptacle.

\* 7.2 min

4 1 65 +0.1

- Note: 1. The above figure is the figure viewed from soldering side.
  - 2. Tolerances are non-cumulative: ±0.05mm for all centers.
  - 3. Please consider the pattern layout design in case of applying the large current.
  - 4. Hole dimensions differ according to the kind of PC board and piercing method. The dimensions above should serve as a guideline. Contact JST for details.

#### Contact



Contact	Crimping	Applicator			
Contact	machine	Crimp applicator	Dies	Crimp applicator with dies	
SVH-21T-P1.1	AP-K2N	MKS-L	MK/SVH-21-11	APLMK SVH21-11	
		*MKS-SC	SC/SVH-21-11	APLSC SVH21-11	

Note: \*Strip-crimp applicator

Model No.	Applical	ble wire	Insulation O.D.	Q'ty / reel	
woder No.	mm²	AWG#	(mm)		
SVH-21T-P1.1	0.33~0.83	22~18	1.7~3.0	4,500	
SVH-41T-P1.1	0.5 ~1.25	20~16	1.7~3.0	3,500	

#### Material and Finish

Phosphor bronze, tin-plated (reflow treatment)

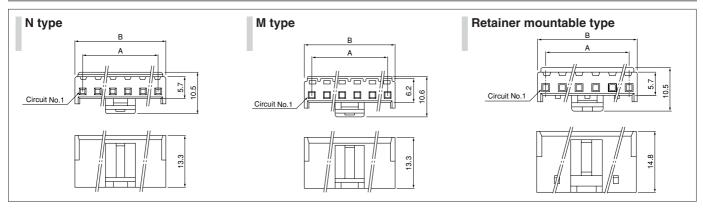
#### RoHS compliance

Note: 1. Contact JST for brass products.

2. When using retainer mountable type housing, applicable wire's insulation O. D. shall be 1.7 to 2.2mm.

Contact	Crimping	Applicator			
Contact	machine	Crimp applicator	Dies	Crimp applicator with dies	
SVH-41T-P1.1	AP-K2N	MKS-L	MK/SVH-41-11	APLMK SVH41-11	
SVN-411-P1.1		_	_	_	

#### Housing



		Model No.		Dimension	Q'ty /	
Circuits	N type	M type	Retaine mountable type	Α	В	bag
2	VHR-2N	VHR-2M	VHRR-2N	3.96	7.86	1,000
3	VHR-3N	VHR-3M	VHRR-3N	7.92	11.82	1,000
4	VHR-4N	VHR-4M	_	11.88	15.78	1,000
5	VHR-5N	VHR-5M	VHRR-5N	15.84	19.74	1,000
6	VHR-6N	VHR-6M	_	19.80	23.70	500
7	VHR-7N	VHR-7M	VHRR-7N	23.76	27.66	500
8	VHR-8N		VHRR-8N	27.72	31.62	500
9	VHR-9N	VHR-9M	VHRR-9N	31.68	35.58	500
10	VHR-10N	_	_	35.64	39.54	500
11	VHR-11N	_	_	39.60	43.50	500
11	VHR-11N	_	_	39.60	43.50	500

PA 6, UL94V-0, natural (white)

Material

#### RoHS compliance

Retainer			
	2 circuits: 2.6 310 9 circuits: 4.2	7.1	

- Note: 1. Models identified as VHR-( ) M incorporate measures to prevent electric shock and are thus safer in regard to high voltages.
  - 2. The applicable housing for 2 circuits shrouded header is "VHR-2N" only. "VHRR-2N" is not applicable.

As the color identification, <For reference>

the following alphabet shall be put in the underlined part.

For availability, delivery and minimum order quantity, contact JST.

#### ex. VHR-2N-oo

(blank)...natural (white)

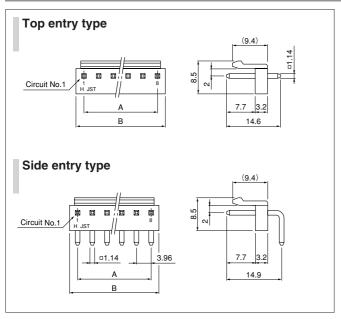
BK...black R...red BL...blue M...green D...orange Y...yellow PK...pink H...gray

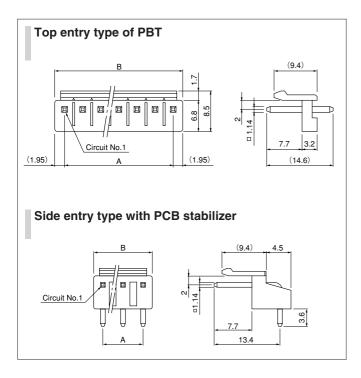
Circuits	Model No.	Α	Q'ty / bag
2	VHS-2V	3.70	1,000
3	VHS-3V	7.52	1,000
5	VHS-5V	15.44	1,000
7	VHS-7V	23.36	1,000
8	VHS-8V	27.32	1,000
9	VHS-9V	31.28	1,000

Material Glass-filled PA 66, UL94V-0, natural (ivory)

RoHS compliance

#### Locking header





	Mode	el No.	Dimensions (mm)		Q'ty / box	
Circuits	Top entry type	Side entry type	А	В	Top entry type	Side entry type
2	B2P-VH	B2PS-VH	3.96	7.86	1,000	1,000
3	B3P-VH	B3PS-VH	7.92	11.82	1,000	500
4	B4P-VH	B4PS-VH	11.88	15.78	500	500
5	B5P-VH	B5PS-VH	15.84	19.74	500	250
6	B6P-VH	B6PS-VH	19.80	23.70	250	250
7	B7P-VH	B7PS-VH	23.76	27.66	250	250
8	B8P-VH	B8PS-VH	27.72	31.62	200	200
9	B9P-VH	B9PS-VH	31.68	35.58	200	200
10	B10P-VH	B10PS-VH	35.64	39.54	200	100

#### Material and Finish

Post: Brass, copper-undercoated, tin-plated (reflow treatment) Wafer: PA 66 UL94V-0, natural (white)

RoHS compliance This product displays (LF)(SN) on a label. Note: Headers with a reduced number of posts are also available. Contact JST for details.

<For reference> As the color identification, the following alphabet shall be put in the underlined part. For availability, delivery and minimum order quantity, contact JST.

#### B2P(S)-VH-oo

(blank)...natural (white)

BK...black R...red TR...tomato red BL...blue M...green O...orange Y...yellow PK...pink H...gray

	Model No.		Dimensions (mm)		Q'ty / box	
Circuits	Top entry type of PBT	Side entry type with PCB stabilizer	Α	В	Top entry type	Side entry type
2	B2P-VH-B	S2P-VH	3.96	7.86	1,000	1,000
3	B3P-VH-B	S3P-VH	7.92	11.82	1,000	500
4	B4P-VH-B	S4P-VH	11.88	15.78	500	500
5	B5P-VH-B	S5P-VH	15.84	19.74	500	250
6	B6P-VH-B	S6P-VH	19.80	23.70	250	250
7	B7P-VH-B	S7P-VH	23.76	27.66	250	250
8	B8P-VH-B	_	27.72	31.62	200	_
9	B9P-VH-B	_	31.68	35.58	200	
10	B10P-VH-B	_	35.64	39.54	200	_
11	B11P-VH-B	_	39.60	43.50	200	

#### Material and Finish

Post: Brass, copper-undercoated, tin-plated (reflow treatment) Wafer: Top entry type of PBT: Glass-filled PBT, UL94V-0, natural (white) Side entry type with PCB stabilizer: PA 66, UL94V-0, natural (white)

RoHS compliance This product displays (LF)(SN) on a label.

<For reference> As the color identification,

the following alphabet shall be put in the underlined part. For availability, delivery and minimum order quantity, contact JST.

<Top entry type of PBT> B2P-VH-B-oo

(blank)...natural (white)

C...black R...red E...blue M...green Y...yellow

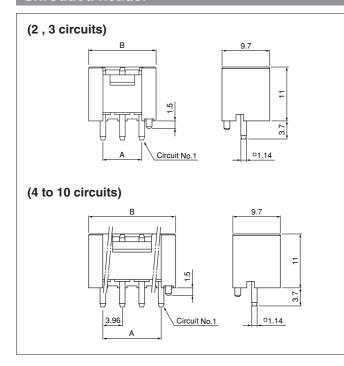
<Side entry type with PCB stabilizer>

S2P-VH-oo

(blank)...natural (white)

BK...black R...red BL...blue Y...yellow M...green

#### Shrouded header



Circuits	Model No.	Dimensi	Oltre / hove	
Circuits		Α	В	Q'ty / box
2	B2P-VH-FB-B	3.96	9.80	250
3	B3P-VH-FB-B	7.92	13.76	200
4	B4P-VH-FB-B	11.88	17.72	150
5	B5P-VH-FB-B	15.84	21.68	200
6	B6P-VH-FB-B	19.80	25.64	200
7	B7P-VH-FB-B	23.76	29.60	100
8	B8P-VH-FB-B	27.72	33.56	100
9	B9P-VH-FB-B	31.68	37.52	100
10	B10P-VH-FB-B	35.64	41.48	125

#### Material and Finish

Post: Copper alloy, copper-undercoated, tin-plated (reflow treatment) Wafer: Glass-filled PBT, UL94V-0, natural (white)

RoHS compliance This product displays (LF)(SN) on a label.

Note: The applicable housing for 2 circuits shrouded header is "VHR-2N" only.
"VHRR-2N" is not applicable.

<For reference> As the color identification, the following alphabet shall be put in the underlined part.

For availability, delivery and minimum order quantity, contact JST.

#### ex. B2P-VH-FB-B-<u>oo</u>

(blank)...natural (white)

R...red C...black E...blue M...green Y...yellow O...orange

H...gray PK...pink