

Chipsmall Limited consists of a professional team with an average of over 10 year of expertise in the distribution of electronic components. Based in Hongkong, we have already established firm and mutual-benefit business relationships with customers from, Europe, America and south Asia, supplying obsolete and hard-to-find components to meet their specific needs.

With the principle of "Quality Parts, Customers Priority, Honest Operation, and Considerate Service", our business mainly focus on the distribution of electronic components. Line cards we deal with include Microchip, ALPS, ROHM, Xilinx, Pulse, ON, Everlight and Freescale. Main products comprise IC, Modules, Potentiometer, IC Socket, Relay, Connector. Our parts cover such applications as commercial, industrial, and automotives areas.

We are looking forward to setting up business relationship with you and hope to provide you with the best service and solution. Let us make a better world for our industry!



Contact us

Tel: +86-755-8981 8866 Fax: +86-755-8427 6832

Email & Skype: info@chipsmall.com Web: www.chipsmall.com

Address: A1208, Overseas Decoration Building, #122 Zhenhua RD., Futian, Shenzhen, China



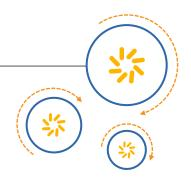






RF360 Europe GmbH

A Qualcomm - TDK Joint Venture



SAW Components

SAW Duplexer

LTE Band 20

Series/type: B8509

Ordering code: B39851B8509P810

Date: March 08, 2013

Version: 2.0

RF360 products mentioned within this document are offered by RF360 Europe GmbH and other subsidiaries of RF360 Holdings Singapore Pte. Ltd. (collectively, the "RF360 Subsidiaries"). RF360 Holdings Singapore Pte. Ltd. is a joint venture of Qualcomm Global Trading Pte. Ltd. and EPCOS AG. References in this documentation to EPCOS AG should properly reference, and shall be read to reference, the RF360 Subsidiaries.

RF360 Europe GmbH, Anzinger Str. 13, München, Germany

© 2016 RF360 Europe GmbH and/or its affiliated companies. All rights reserved.

These materials, including the information contained herein, may be used only for informational purposes by the customer. The RF360 Subsidiaries assume no responsibility for errors or omissions in these materials or the information contained herein. The RF360 Subsidiaries reserve the right to make changes to the product(s) or information contained herein without notice. The materials and information are provided on an AS IS basis, and the RF360 Subsidiaries assume no liability and make no warranty or representation, either expressed or implied, with respect to the materials, or any output or results based on the use, application, or evaluation of such materials, including, without limitation, with respect to the non-infringement of trademarks, patents, copyrights or any other intellectual property rights or other rights of third parties.

No use of this documentation or any information contained herein grants any license, whether express, implied, by estoppel or otherwise, to any intellectual property rights, including, without limitation, to any patents owned by QUALCOMM Incorporated or any of its subsidiaries.

Not to be used, copied, reproduced, or modified in whole or in part, nor its contents revealed in any manner to others without the express written permission of RF360 Europe GmbH.

Qualcomm and Qualcomm RF360 are trademarks of Qualcomm Incorporated, registered in the United States and other countries. RF360 is a trademark of Qualcomm Incorporated. Other product and brand names may be trademarks or registered trademarks of their respective owners.

This technical data may be subject to U.S. and international export, re-export, or transfer ("export") laws. Diversion contrary to U.S. and international law is strictly prohibited.



SAW Components

SAW Duplexer

LTE Band 20

Series/type: B8509

Ordering code: B39851B8509P810

Date: March 08, 2013

Version: 2.0

EPCOS AG is a TDK Group Company.

[©] EPCOS AG 2015. Reproduction, publication and dissemination of this publication, enclosures hereto and the information contained therein without EPCOS' prior express consent is prohibited.



SAW Components B8509


SAW Duplexer 847.0 / 806.0 MHz

Data Sheet



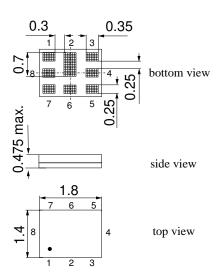
Application

- Low-loss SAW duplexer for LTE Band 20 systems
- Very high isolation
- Usable passband 30 MHz
- Single-ended to balanced transformation in Antenna-Rx path
- Impedance transformation 50 Ω to 100 Ω in Antenna-Rx path
- Very small size and low height



Features

- Package size 1.8 * 1.4 mm²
- Maximum height: 0.475 mm
- RoHS compatible
- Package for Surface Mount Technology (SMT)
- Ni, Au-plated terminals
- Electrostatic Sensitive Device (ESD)
- Moisture Sensitivity Level 3



Pin configuration

- 3 Tx input
- 1,8 Rx output (balanced)
- 6 Antenna
- 2, 4, 5, 7 To be grounded



SAW Components B8509

SAW Duplexer 847.0 / 806.0 MHz

Data Sheet

Characteristics

 $T = -15 ^{\circ}C \text{ to } +85 ^{\circ}C$ Temperature range for specification:

TX terminating impedance: 50Ω

ANT terminating impedance:

 $Z_{Ant}^{1/2} = 50 \Omega \parallel 11 \text{ nH}$ $Z_{Rx} = 100 \Omega \text{ (balanced)} \parallel 47 \text{ nH}$ RX teminating impedance:

Characteristics Tx-Antenna		min.	typ. @ 25 °C	max.	
Center frequency	f _c		847.0		MHz
Maximum insertion attenuation	α				
832.0 862.0	MHz	-	2.2	2.8	dB
832.0 862.0	MHz	-	2.2	2.5 ¹⁾	dB
Amplitude ripple (p-p)	$\Delta \alpha$				
832.0 862.0	MHz	-	1.2	1.9	dB
Input VSWR (Tx port)					
832.0 862.0	MHz	-	1.6	2.0	
Output VSWR (Ant Port)					
832.0 862.0	MHz	-	1.5	2.0	
Absolute attenuation	α				
10.0 771.0	MHz	35	39	-	dB
771.0 791.0	MHz	35	44	-	dB
791.0 821.0	MHz	45	50	-	dB
873.0 903.0	MHz	13	25	-	dB
925.0 960.0	MHz	30	41	-	dB
1565.0 1606.0	MHz	40	46	-	dB
1664.0 2170.0	MHz	35	47	-	dB
2400.0 2620.0	MHz	33	39	-	dB
2620.0 2690.0	MHz	35	50	-	dB
3328.0 3448.0	MHz	35	43	-	dB
4000.0 6000.0	MHz	13	18	-	dB

¹⁾ in +25,+55 °C temperature range



SAW Components B8509

SAW Duplexer 847.0 / 806.0 MHz

Data Sheet SMD

Characteristics

-15 °C to +85 °C Temperature range for specification:

TX terminating impedance: 50Ω

ANT terminating impedance:

 $Z_{Ant}^{1/2} = 50 \Omega$ || 11 nH $Z_{Rx} = 100 \Omega$ (balanced) || 47 nH RX teminating impedance:

Characteristics Antenna-Rx		typ.	max.	
		@ 25 °C		
Center frequency f _c		806.0		MHz
Maximum insertion attenuation α				
791.0 821.0 MHz	-	2.4	3.5	dB
791.0 821.0 MHz	-	2.4	3.01)	dB
Amplitude ripple (p-p) $\Delta \alpha$				
791.0 821.0 MHz	-	1.2	2.5	dB
Input VSWR (Ant port)				
791.0 821.0 MHz	-	1.6	2.0	
Output VSWR (Rx Port)				
791.0 821.0 MHz	-	1.8	2.2	
Common mode rejection ratio				
791.0 821.0 MHz	25	29	-	dB
Absolute attenuation α				
10.0 770.0 MHz	45	56	-	dB
770.0 782.0 MHz	10	40	-	dB
832.0 833.5 MHz	35	60	-	dB
833.5 862.0 MHz	50	54	-	dB
873.0 903.0 MHz	40	54	-	dB
1623.0 1683.0 MHz	45	57	-	dB
2400.0 2545.0 MHz	45	51	-	dB
2545.0 4000.0 MHz	45	55	-	dB
4000.0 6000.0 MHz	30	35	-	dB
Absolute mean attenuation α_{mean}				
782.0 790.0 MHz	4	8	-	dB
782.0 790.0 MHz	62)	8	-	dB

¹⁾ At +25 °C 2) At +25 °C



SAW Components B8509

SAW Duplexer 847.0 / 806.0 MHz

Data Sheet SMP

Characteristics

Temperature range for specification: -15 °C to +85 °C

TX terminating impedance: 50Ω

ANT terminating impedance:

 Z_{Ant}^{Λ} = 50 Ω || 11 nH Z_{Rx} = 100 Ω (balanced) || 47 nH RX teminating impedance:

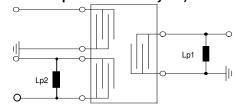
Characteristics Tx-Rx	min.	typ.	max.	
		@ 25 °C		
Differential mode isolation α				
791.0 821.0 MHz	50	54	-	dB
832.0 834.0 MHz	40	60	-	dB
834.0 862.0 MHz	54	57	-	dB
1574.0 1577.0 MHz	40	65	-	dB
1664.0 1724.0 MHz	20	64	-	dB
2496.0 2586.0 MHz	20	59	-	dB
Common mode isolation α				
832.0 862.0 MHz	60	65	-	dB

Maximum Ratings

Storage temperature range	T _{stg}	-40/+85	,C	
DC voltage	V_{DC}	5 ¹⁾	V	
ESD voltage, Tx, Ant Port	V_{ESD}	1002)	V	MM Model
ESD voltage, Tx, Ant Port	V_{ESD}	3003)	V	HB Model
ESD voltage	V_{ESD}	500 ⁴⁾	V	CD Model
Input power at Tx Port				
832.0862.0 MHz	P_{in}	27.5	dBm	continuous wave
elsewhere	P _{in}	10	dBm	J 55 °C, 50000h

^{1) 168}h Damp Heat Steady State acc. to IEC60068-2-67 Cy

Matching network (element values depend on PCB layout)



Lp1=11nH, Lp2 =47nH

²⁾ Acc. to FESD22-A115B (MM - Machine Model), 10 negative & 10 positive pulses

³⁾ Acc. to JESD22-A114F (HBM - Human Body Level), 1 negative & 1 positive pulses.

⁴⁾ Acc. to JESD22-C101C (CDM - Fiel Inducted Charged Device Model), 3 negative & 3 positive pulses.



SAW Components

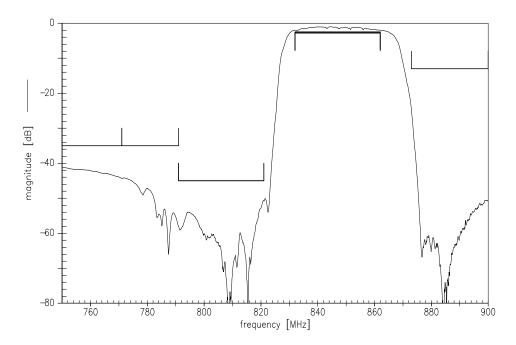
SAW Duplexer

B8509

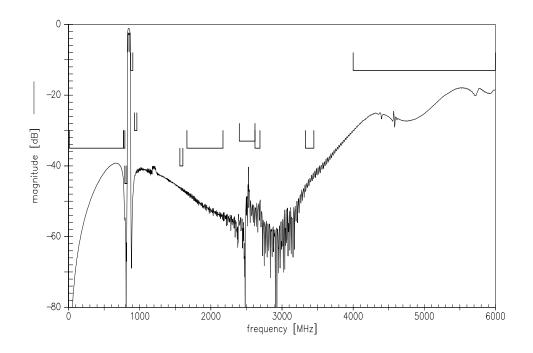
847.0 / 806.0 MHz

Data Sheet

Frequency Response TX-ANT



Frequency Response TX-ANT





SAW Components

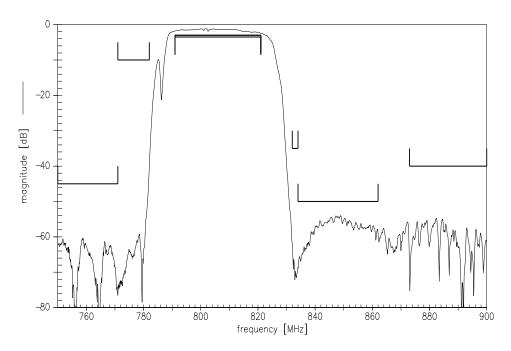
SAW Duplexer

B8509

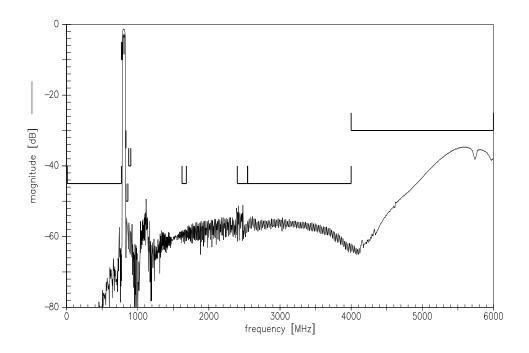
847.0 / 806.0 MHz

Data Sheet

Frequency Response ANT-RX



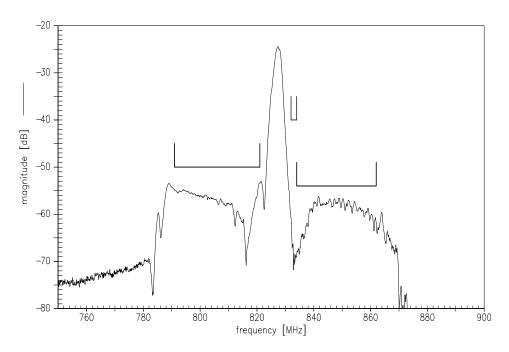
Frequency Response ANT-RX



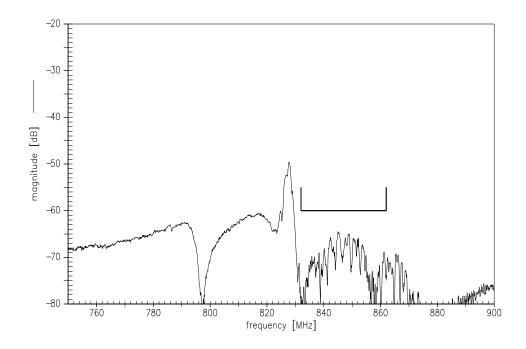




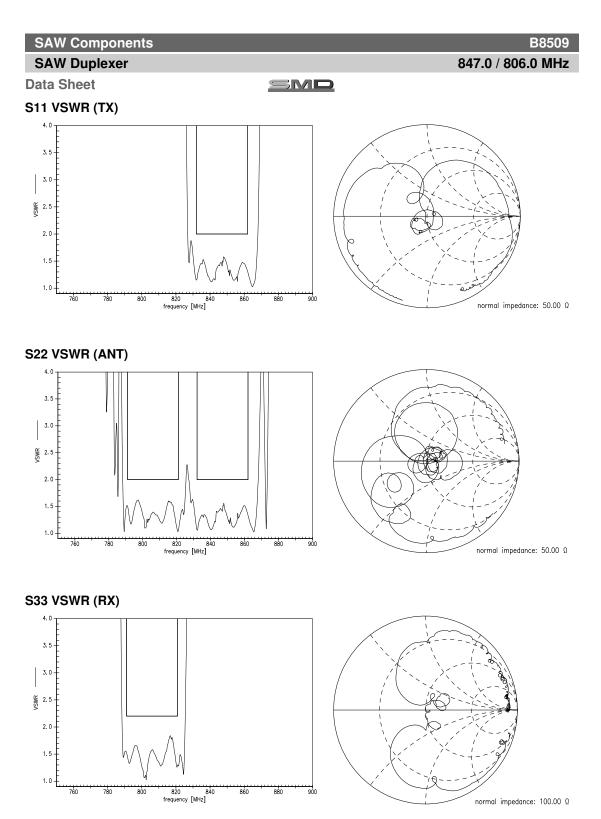
Frequency Response TX-RX (ISOLATION)



Frequency Response Common Mode Isolation









SAW Components		B8509
SAW Duplexer		847.0 / 806.0 MHz
Data Sheet	SMD	

References

Туре	B8509
Ordering code	B39851B8509P810
Marking and package	C61157-A8-A68
Packaging	F61074-V8259-Z000
Date codes	L_1126
S-parameters	B8509_NB_UN.s4p, B8509_WB_UN.s4p See file header for port/pin assignment table.
Soldering profile	S_6001
RoHS compatible	RoHS-compatible means that products are compatible with the requirements according to Art. 4 (substance restrictions) of Directive 2011/65/EU of the European Parliament and of the Council of June 8 th , 2011, on the restriction of the use of certain hazardous substances in electrical and electronic equipment ("Directive") with due regard to the application of exemptions as per Annex III of the Directive in certain cases.
Moldability	Before using in overmolding environment, please contact your EPCOS sales office.
Matching coils	See Inductor pdf-catalog http://www.tdk.co.jp/tefe02/coil.htm#aname1 and Data Library for circuit simulation http://www.tdk.co.jp/etvcl/index.htm

For further information please contact your local EPCOS sales office or visit our webpage at $\underline{www.epcos.com}$.

Published by EPCOS AG Systems, Acoustics, Waves Business Group P.O. Box 80 17 09, 81617 Munich, GERMANY

© EPCOS AG 2013. This brochure replaces the previous edition.

For questions on technology, prices and delivery please contact the Sales Offices of EPCOS AG or the international Representatives.

Due to technical requirements components may contain dangerous substances. For information on the type in question please also contact one of our Sales Offices.



Important notes

The following applies to all products named in this publication:

- 1. Some parts of this publication contain statements about the suitability of our products for certain areas of application. These statements are based on our knowledge of typical requirements that are often placed on our products in the areas of application concerned. We nevertheless expressly point out that such statements cannot be regarded as binding statements about the suitability of our products for a particular customer application. As a rule, EPCOS is either unfamiliar with individual customer applications or less familiar with them than the customers themselves. For these reasons, it is always ultimately incumbent on the customer to check and decide whether an EPCOS product with the properties described in the product specification is suitable for use in a particular customer application.
- We also point out that in individual cases, a malfunction of electronic components or failure before the end of their usual service life cannot be completely ruled out in the current state of the art, even if they are operated as specified. In customer applications requiring a very high level of operational safety and especially in customer applications in which the malfunction or failure of an electronic component could endanger human life or health (e.g. in accident prevention or life-saving systems), it must therefore be ensured by means of suitable design of the customer application or other action taken by the customer (e.g. installation of protective circuitry or redundancy) that no injury or damage is sustained by third parties in the event of malfunction or failure of an electronic component.
- 3. The warnings, cautions and product-specific notes must be observed.
- 4. In order to satisfy certain technical requirements, some of the products described in this publication may contain substances subject to restrictions in certain jurisdictions (e.g. because they are classed as hazardous). Useful information on this will be found in our Material Data Sheets on the Internet (www.epcos.com/material). Should you have any more detailed questions, please contact our sales offices.
- 5. We constantly strive to improve our products. Consequently, the products described in this publication may change from time to time. The same is true of the corresponding product specifications. Please check therefore to what extent product descriptions and specifications contained in this publication are still applicable before or when you place an order. We also reserve the right to discontinue production and delivery of products. Conse
 - quently, we cannot guarantee that all products named in this publication will always be available. The aforementioned does not apply in the case of individual agreements deviating from the foregoing for customer-specific products.
- 6. Unless otherwise agreed in individual contracts, all orders are subject to the current version of the "General Terms of Delivery for Products and Services in the Electrical Industry" published by the German Electrical and Electronics Industry Association (ZVEI).
- 7. The trade names EPCOS, BAOKE, Alu-X, CeraDiode, CeraLink, CSMP, CSSP, CTVS, DeltaCap, DigiSiMic, DSSP, FilterCap, FormFit, MiniBlue, MiniCell, MKD, MKK, MLSC, MotorCap, PCC, PhaseCap, PhaseCube, PhaseMod, PhiCap, SIFERRIT, SIFI, SIKOREL, SilverCap, SIMDAD, SiMic, SIMID, SineFormer, SIOV, SIP5D, SIP5K, ThermoFuse, WindCap are trademarks registered or pending in Europe and in other countries. Further information will be found on the Internet at www.epcos.com/trademarks.