imall

Chipsmall Limited consists of a professional team with an average of over 10 year of expertise in the distribution of electronic components. Based in Hongkong, we have already established firm and mutual-benefit business relationships with customers from, Europe, America and south Asia, supplying obsolete and hard-to-find components to meet their specific needs.

With the principle of "Quality Parts, Customers Priority, Honest Operation, and Considerate Service", our business mainly focus on the distribution of electronic components. Line cards we deal with include Microchip, ALPS, ROHM, Xilinx, Pulse, ON, Everlight and Freescale. Main products comprise IC, Modules, Potentiometer, IC Socket, Relay, Connector. Our parts cover such applications as commercial, industrial, and automotives areas.

We are looking forward to setting up business relationship with you and hope to provide you with the best service and solution. Let us make a better world for our industry!



Contact us

Tel: +86-755-8981 8866 Fax: +86-755-8427 6832 Email & Skype: info@chipsmall.com Web: www.chipsmall.com Address: A1208, Overseas Decoration Building, #122 Zhenhua RD., Futian, Shenzhen, China



This announcement is based on product catalogue information previously shown before its discontinuation.

Product information of the existing product may be different from this version.

Ultra-low Profile Dome Array

B3DA

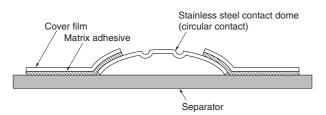
Excellent Dust Resistance and Crisp Clicking Action

omrof

- No soldering required. Attach directly to PCB to make an ultra-low profile tactile switch.
- Matrix adhesive used to create highly dust-proof construction with good ventilation.
- Lower profile, lighter weight, and crisp clicking action achieved using stainless steel contact dome keys.
- Original OMRON "circular contact" provides strong resistance to the ingress of foreign matter.
- Custom design and production are available to meet requests for special shapes and key layouts.

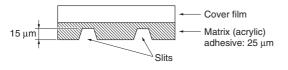
RoHS Compliant (Refer to page 8 for details.)

Structure



Matrix Adhesive

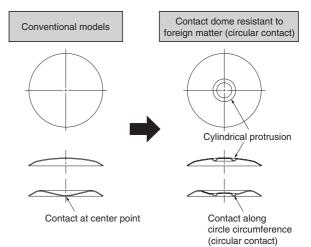
The surface structure of this adhesive has grid-shaped slits, as shown in the following cross-sectional diagram. These slits provide both ventilation and dust-proofing, which is required for contact dome operation.



Circular Contact

When Dome Arrays are attached to the PCB, any PCB dust or foreign particles will tend to collect in the center of the key when it is pressed. Therefore, poor contact occurs easily in Dome Arrays that provide contact at the center point only.

The circular contact construction provides contact along the circumference of a circle, thus preventing poor contact by avoiding the center point.



B3DA

This announcement is based on product catalogue information previously shown before its discontinuation. Product information of the existing product may be different from this version.



Specifications

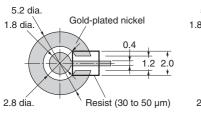
Item Model	4-mm-diameter Dome Array	5-mm-diameter Dome Array
Diameter	4 mm	5 mm
Operating force (OF)	1.57±0.49 N {160 gf}	
Releasing force (RF)	0.2 N min.	
Pretravel (PT)	0.2±0.1 mm	
Height	0.25±0.1 mm	
Switching capacity (with the recommended contact form)	10 mA, 12 VDC (resistive load) (recommended min. load: 1 mA, 3 VDC (resistive load))	
Life expectancy	500,000 operations min.	1,000,000 operations min.
Ambient operating temperature	-40 to 80°C at 60% max. humidity (with no icing or condensation)	
Ambient storage humidity	10% to 90% (at 40°C max.)	
Material	Stainless steel	
Plating	Silver	

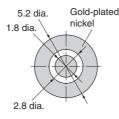
Note: Contact dome keys with specifications other than those given above are also available.

Recommended Contact Form

4-mm-diameter Dome Array

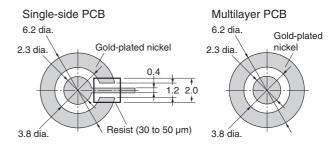
Single-side PCB





Multilayer PCB

5-mm-diameter Dome Array



Precautions

Be sure to read the precautions common to all Tactile Switches on pages 5 to 7 for correct use.

Precautions for Correct Use

Attaching to the PCB

Remove the Dome Array from the sheet using tweezers or a vacuum pick-up tool, and attach it above the contact on the PCB surface, which has been wiped clean in advance.

Do not reuse a Dome Array that has been detached from the PCB. Attach a new Dome Array to the PCB.

Do not touch the Dome Array with bare hands, or with unclean gloves. Doing so may damage the Dome Array, which is the part that comes in contact with the PCB.

Reflow Soldering

The Dome Array cannot withstand heat from reflow soldering. Always perform reflow soldering before attaching the Dome Array to the PCB.

Washing

Do not wash the Dome Array. The Dome Array is not water-resistant and must not be exposed to water or other liquids.

ALL DIMENSIONS SHOWN ARE IN MILLIMETERS. To convert millimeters into inches, multiply by 0.03937. To convert grams into ounces, multiply by 0.03527.

Cat. No. A121-E1-03