# imall

Chipsmall Limited consists of a professional team with an average of over 10 year of expertise in the distribution of electronic components. Based in Hongkong, we have already established firm and mutual-benefit business relationships with customers from, Europe, America and south Asia, supplying obsolete and hard-to-find components to meet their specific needs.

With the principle of "Quality Parts, Customers Priority, Honest Operation, and Considerate Service", our business mainly focus on the distribution of electronic components. Line cards we deal with include Microchip, ALPS, ROHM, Xilinx, Pulse, ON, Everlight and Freescale. Main products comprise IC, Modules, Potentiometer, IC Socket, Relay, Connector. Our parts cover such applications as commercial, industrial, and automotives areas.

We are looking forward to setting up business relationship with you and hope to provide you with the best service and solution. Let us make a better world for our industry!



# Contact us

Tel: +86-755-8981 8866 Fax: +86-755-8427 6832 Email & Skype: info@chipsmall.com Web: www.chipsmall.com Address: A1208, Overseas Decoration Building, #122 Zhenhua RD., Futian, Shenzhen, China



# OMRON Illuminated Tactile Switches

# Compact Illuminated Through-hole-mounting Switches with Two LEDs

- Compact construction  $10 \times 10 \times 11$  mm (W  $\times$  D  $\times$  H) and  $12 \times 12 \times 11$  mm (W  $\times$  D  $\times$  H) with bright and uniform illumination.
- Three-color illumination (red LED + green LED = orange).
- Standard force (1.57 N) and high-force (2.26 N) models.

**RoHS** Compliant

# List of Models

# 10 $\times$ 10 mm Models

Operation type	Contact material	Height	Operating force (OF)	LED color	No. of LEDs	Cap color	Box	
							Model	Minimum packing unit
				Blue	1	Blue	B3W-9000-B1B	
					1	Transparent	B3W-9000-B1C	
					1	Milky white	B3W-9000-B1N	
					2	Blue	B3W-9000-B2B	
					2	Transparent	B3W-9000-B2C	
				ľ	2	Milky white	B3W-9000-B2N	
				Green	1	Transparent	B3W-9000-G1C	
					1	Green	B3W-9000-G1G	
					1	Milky white	B3W-9000-G1N	
					2	Transparent	B3W-9000-G2C	
					2	Green	B3W-9000-G2G	
					2	Milky white	B3W-9000-G2N	300 pcs
	Silver plated 11 mm			Green (high	1	Transparent	B3W-9000-HG1C	
				brightness)	1	Green	B3W-9000-HG1G	
					1	Milky white	B3W-9000-HG1N	
		11 mm			2	Transparent	B3W-9000-HG2C	
B3W-9000 Series:			1.57 N {160 gf}		2	Green	B3W-9000-HG2G	
Standard force			max.		2	Milky white	B3W-9000-HG2N	
				Red	1	Transparent	B3W-9000-R1C	
					1	Milky white	B3W-9000-R1N	
					1	Red	B3W-9000-R1R	
					2	Transparent	B3W-9000-R2C	
					2	Milky white	B3W-9000-R2N	
					2	Red	B3W-9000-R2R	
				Red + Green	2	Transparent	B3W-9000-RG2C	
					2	Milky white	B3W-9000-RG2N	
				Red + High bright green	2	Transparent	B3W-9000-RHG2C	
				Red + Blue	2	Transparent	B3W-9000-RB2C	7
				Yellow	1	Transparent	B3W-9000-Y1C	-
					1	Milky white	B3W-9000-Y1N	
					1	Yellow	B3W-9000-Y1Y	
					2	Transparent	B3W-9000-Y2C	
					2	Milky white	B3W-9000-Y2N	
					2	Yellow	B3W-9000-Y2Y	



# B3W-9

Operation type	Contact material		Operating force (OF)	LED color	No. of LEDs	Cap color	Box	
							Model	Minimum packing unit
				Blue	1	Blue	B3W-9002-B1B	-
					1	Transparent	B3W-9002-B1C	
					1	Milky white	B3W-9002-B1N	
					2	Blue	B3W-9002-B2B	
					2	Transparent	B3W-9002-B2C	
					2	Milky white	B3W-9002-B2N	
				Green	1	Transparent	B3W-9002-G1C	
					1	Green	B3W-9002-G1G	
					1	Milky white	B3W-9002-G1N	
					2	Transparent	B3W-9002-G2C	1
					2	Green	B3W-9002-G2G	
					2	Milky white	B3W-9002-G2N	
				Green (high bright- ness)	1	Transparent	B3W-9002-HG1C	300 pcs
					1	Green	B3W-9002-HG1G	
		Silver plated 11 mm 2.26			1	Milky white	B3W-9002-HG1N	
	Silver plated				2	Transparent	B3W-9002-HG2C	
			0.00 N (0000		2	Green	B3W-9002-HG2G	
B3W-9002 Series: High force			2.26 N {230 gf} max.		2	Milky white	B3W-9002-HG2N	
-				Red	1	Transparent	B3W-9002-R1C	
					1	Milky white	B3W-9002-R1N	
					1	Red	B3W-9002-R1R	
					2	Transparent	B3W-9002-R2C	
					2	Milky white	B3W-9002-R2N	
					2	Red	B3W-9002-R2R	
				Red + Green	2	Transparent	B3W-9002-RG2C	
					2	Milky white	B3W-9002-RG2N	
				Red + High bright green	2	Transparent	B3W-9002-RHG2C	
			Red + Blue	2	Transparent	B3W-9002-RB2C		
				Yellow	1	Transparent	B3W-9002-Y1C	-
					1	Milky white	B3W-9002-Y1N	
					1	Yellow	B3W-9002-Y1Y	
					2	Transparent	B3W-9002-Y2C	
					2	Milky white	B3W-9002-Y2N	
					2	Yellow	B3W-9002-Y2Y	

#### $12 \times 12 \text{ mm}$ Models

Operation type	Contact material		Operating force	LED color	No. of LEDs	Cap color	Box	
			(OF)				Model	Minimum packing unit
				Blue (high	1	Blue	B3W-9010-B1B	
				brightness)	1	Milky white	B3W-9010-B1N	
					2	Blue	B3W-9010-B2B	_
					2	Milky white	B3W-9010-B2N	
				Green	1	Green	B3W-9010-G1G	
					1	Milky white	B3W-9010-G1N	_
					2	Green	B3W-9010-G2G	
					2	Milky white	B3W-9010-G2N	_
				Green (high brightness)	1	Green	B3W-9010-HG1G	_
				brightness)	1	Milky white	B3W-9010-HG1N	_
					2	Green	B3W-9010-HG2G	_
B3W-9010 Series: Standard force			1.57 N {160 gf} max.		2	Milky white	B3W-9010-HG2N	-
Stanuaru loice			max.	Red	1	Red	B3W-9010-R1R	_
					1	Milky white	B3W-9010-R1N	_
					2	Red	B3W-9010-R2R	_
					2	Milky white	B3W-9010-R2N	-
				Red + Green	2	Milky white	B3W-9010-RG2N	_
				Red + High bright green	2	Milky white	B3W-9010-RHG2N	_
				Red + Blue	2	Milky white	B3W-9010-RB2N	
				Yellow	1	Yellow	B3W-9010-Y1Y	_
					1	Milky white	B3W-9010-Y1N	300 pcs
					2	Yellow	B3W-9010-Y2Y	
					2	Milky white	B3W-9010-Y2N	
	Silver plated	11 mm		Blue	1	Blue	B3W-9012-B1B	
					1	Milky white	B3W-9012-B1N	
					2	Blue	B3W-9012-B2B	
					2	Milky white	B3W-9012-B2N	
				Green	1	Green	B3W-9012-G1G	
					1	Milky white	B3W-9012-G1N	
					2	Green	B3W-9012-G2G	
					2	Milky white	B3W-9012-G2N	
				Green	1	Green	B3W-9012-HG1G	
				(high bright- ness)	1	Milky white	B3W-9012-HG1N	
					2	Green	B3W-9012-HG2G	
33W-9012 Series:			2.26 N {230 gf}		2	Milky white	B3W-9012-HG2N	
High-force			max.	Red	1	Red	B3W-9012-R1R	
				1	Milky white	B3W-9012-R1N		
					2	Red	B3W-9012-R2R	_
					2	Milky white	B3W-9012-R2N	
			Red + Green	2	Milky white	B3W-9012-RG2N		
				Red + High bright green	2	Milky white	B3W-9012-RHG2N	1
				Red + Blue	2	Milky white	B3W-9012-RB2N	1
				Yellow	1	Yellow	B3W-9012-Y1Y	-
					1	Milky white	B3W-9012-Y1N	
					2	Yellow	B3W-9012-Y2Y	
					2	Milky white	B3W-9012-Y2N	1

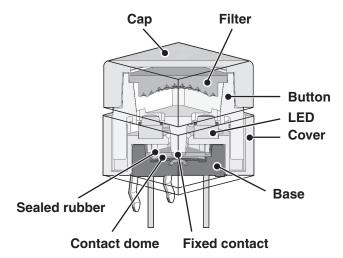
# Ratings/Characteristics (Same for Both Standard and High-force Switches)

Rating (resistive load)	1 to 50 mA, 3 to 24 VDC
Minimum applicable load (reference value)	10 µA at 1 VDC (resistive load)
Ambient operating temperature	-25°C to +70°C at 60% max. humidity (with no icing or condensation)
Ambient operating humidity	35% to 85% (at +5 to +35°C)
Contact form	SPST-NO
Contact resistance (initial value)	100 mΩ max.
Insulation resistance	100 M $\Omega$ min. (at 250 VDC with insulation tester)
Dielectric strength	500 VAC, 50/60 Hz for 1 min
Bounce time	5 ms max.
Vibration resistance	Malfunction: 10 to 55 Hz, 1.5 mm double amplitude
Shock resistance	Destruction: 1,000 m/s <sup>2</sup> {approx. 100 G} max. Malfunction: 100 m/s <sup>2</sup> {approx. 10 G} max.
Durability	Switch sec- tion1.57 N (standard force):1,000,000 operations min.2.26 N (high-force):300,000 operations min.
Degree of protection	IEC IP00
Washing	Not possible

# Operating Characteristics

Item	Standard-force Switches (B3W-90⊡0)	High-force Switches (B3W-90⊡2)	
Operating force (OF)	1.57 N {160 gf} max.	2.26 N {230 gf} max.	
Releasing force (RF)	0.2 N {20 gf} min.	0.49 N {50 gf} min.	
Pretravel (PT)	0.25 <sup>+0.2</sup> / <sub>-0.1</sub> mm		

## Model Structure



# LED Specifications

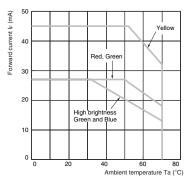
#### (Ambient temperature Ta = $25^{\circ}C$ )

LED color	Red	Green	Green (high brightness)	Yellow	Blue
Maximum operating current IFM	27 mA	27 mA	27 mA	45 mA	27 mA
Recommended operating current I <sub>F</sub>	20 mA	10 mA	20 mA	20 mA	20 mA
Forward voltage (standard value) $V_F$	1.8 V	2.1 V	3.7 V	2 V	3.7 V
Maximum reverse voltage $V_R$	5 V	5 V	5 V	5 V	5 V
Ambient operating temperature	–25°C to 70°C			•	•

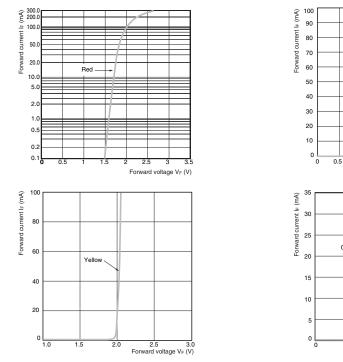
Note: For Switches with two LEDs, red and green, the recommended operating current is 12 mA for the red and 20 mA for the green LED for application with three-color illumination.

# ∎ LEDs

#### • Forward current reduction curve



#### Forward current and forward voltage curves



- Note: 1. Make sure that the polarity of the LEDs is correct. The polarity is not indicated on the Switch, but the positive pole is located on the back surface of the Switch on the side with the OMRON mark.
  - Connect limiting resistors to the LEDs. The Switch does not have built-in limiting resistors, so satisfy the LED characteristics by
    obtaining the limiting resistance according to the following formula based on the voltage to be used.

Greer

2

1.5

Green (High brightness), Blue

2.5 3 3.5 Forward voltage V<sub>F</sub> (V)

3 4 5 Forward voltage V<sub>F</sub> (V)

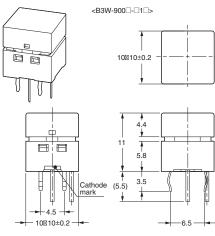
Limiting resistance (R)=  $\frac{(\text{Voltage used (E)} - \text{LED forward voltage (VF)})}{\text{LED forward current (IF)}} (\Omega)$ 



## ■ Dimensions (Unit: mm)

#### 1 LED Types

B3W-900 - 1 B3W-901 - 1



(7.2)

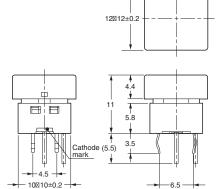
BAN

(1)

(3

(2)

(7.2)



(2)

(7.2)

(4)

(1)


(3)

omkon

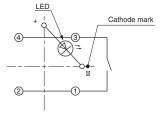
взм

F

<B3W-901 ---- 1 ---- >



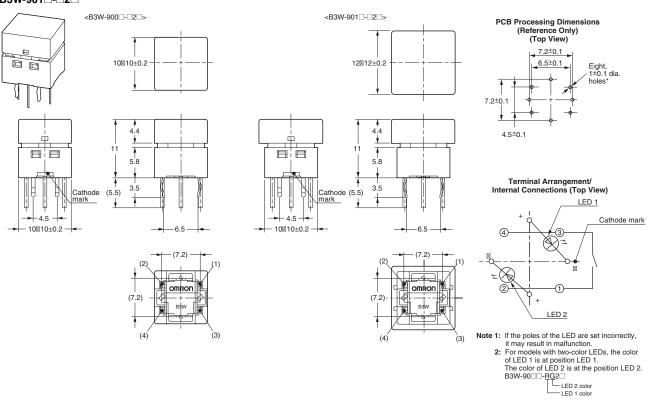
Terminal Arrangement/ Internal Connections (Top View)



Note: If the poles of the LED are set incorrectly, it may result in malfunction.

## 2 LED Types

B3W-900 - 2 B3W-901 - 2



Note: Unless otherwise specified, a tolerance of ±0.4 mm applies to all dimensions. No terminal numbers are indicated on the Switches.

#### 6

# Accessories

**B3W-9**-**F** 

# **Text Combination Films**

# Text Combination Films for B3W-9 Illuminated Tactile Switches

- Display two different labels in combination with a 2-LED B3W-9 Switch.
- · Color combinations: Red/Green or Red/Blue

## Model Number Legend

$$\mathbf{B3W-9} \_ \_ - \mathbf{F} \_ \\ 1 2 3$$

1. Color

R: Red

- 2. Color
  - B: Blue
  - G: Green
- 3. Color and text combination
  - F1: Red Blue or green
     OFF ON

     F2: Red Blue or green
     切 (OFF) 入 (ON)

     F3: Red Blue or green
     閉 (CLOSE) 開 (OPEN)
  - F4: Red × Blue or green ○ F5: Red ▼
    - Blue or green
- **Note: 1.** Five text combinations are available.
  - 2. Films can also be customized with other text for 50 sheets (1,250 films) per lot. Delivery time is approximately five weeks. (Ask your OMRON representative for details.)

## Recommended B3W-9 Switches

Operating force	2-LED Switches	Red/Blue	Red/Bright green
Standard-force Switches		B3W-9000-RB2C	B3W-9000-RHG2C
High-force Switches		B3W-9002-RB2C	B3W-9002-RHG2C

#### Minimum Order

25 films/sheet

B3W-9 Films are sold in units of 25 films. Orders must be made in multiples of 25 (the quantity per sheet).

**Note:** Text Combination Films are sold without the Switches. Order one of the above models of B3W-9 Illuminated Tactile Switches separately.



Text Combinations	LED colors	Model
"OFF" and "ON"	Red/Blue	B3W-9RB-F1
	Red/Green	B3W-9RG-F1
"切" and "入"	Red/Blue	B3W-9RB-F2
(OFF) (ON)	Red/Green	B3W-9RG-F2
"閉" and "開"	Red/Blue	B3W-9RB-F3
(CLOSE)(OPEN)	Red/Green	B3W-9RG-F3
" $\times$ " and " $\bigcirc$ "	Red/Blue	B3W-9RB-F4
	Red/Green	B3W-9RG-F4
" <b>▼</b> " and " <b>▲</b> "	Red/Blue	B3W-9RB-F5
	Red/Green	B3W-9RG-F5

#### Safety Precautions

Note: Refer to Safety Precautions in Tactile Switches (Cat. No. X037) for details on general safety precautions.

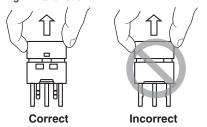
#### Precautions for Correct Use

#### LEDs

Switches with high-brightness green (HG) or blue (B) LEDs are susceptible to static electricity. Be careful when handling a Switch with these LEDs as it may cause the Switch to breakdown.

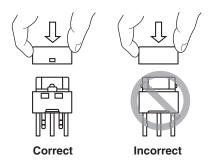
#### **Removing the Cap**

- 1. Hold the cap at the side away from the mating section. Pull straight up.
- Do not remove the cap while the Switch is mounted. Doing so will apply force to the soldered section and LEDs, resulting in malfunction.



#### Placing the Cap on the Switch

Hold the Cap at the side away from the mating section. Push straight down until the mating section meets.

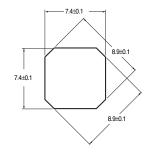


#### **Removing the Cap**

The Cap can be removed up to two times. Excessively removing the Cap will cause the mating section to become weak, resulting the operating section not mating completely or the Cap may fall off.

#### **Film Dimensions**

Dimensions of the film are shown below. The thickness is 0.2 mm.



Application examples provided in this document are for reference only. In actual applications, confirm equipment functions and safety before using the product.
 Consult your OMRON representative before using the product under conditions which are not described in the manual or applying the product to nuclear control systems, railroad systems, aviation systems, vehicles, combustion systems, medical equipment, amusement machines, safety equipment, and other systems or equipment that may have a serious influence on lives and property if used improperly. Make sure that the ratings and performance characteristics of the product provide a margin of safety for the system or equipment, and be sure to provide the system or equipment with double safety mechanisms.

Note: Do not use this document to operate the Unit.

# **OMRON** Corporation

Electronic and Mechanical Components Company

Contact: www.omron.com/ecb

Cat. No. A167-E1-08 0915(0207)(O)