imall

Chipsmall Limited consists of a professional team with an average of over 10 year of expertise in the distribution of electronic components. Based in Hongkong, we have already established firm and mutual-benefit business relationships with customers from, Europe, America and south Asia, supplying obsolete and hard-to-find components to meet their specific needs.

With the principle of "Quality Parts, Customers Priority, Honest Operation, and Considerate Service", our business mainly focus on the distribution of electronic components. Line cards we deal with include Microchip, ALPS, ROHM, Xilinx, Pulse, ON, Everlight and Freescale. Main products comprise IC, Modules, Potentiometer, IC Socket, Relay, Connector. Our parts cover such applications as commercial, industrial, and automotives areas.

We are looking forward to setting up business relationship with you and hope to provide you with the best service and solution. Let us make a better world for our industry!



Contact us

Tel: +86-755-8981 8866 Fax: +86-755-8427 6832 Email & Skype: info@chipsmall.com Web: www.chipsmall.com Address: A1208, Overseas Decoration Building, #122 Zhenhua RD., Futian, Shenzhen, China





Aluminum electrolytic capacitors

Single-ended capacitors

Series/Type:B41888Date:December 2016

© EPCOS AG 2016. Reproduction, publication and dissemination of this publication, enclosures hereto and the information contained therein without EPCOS' prior express consent is prohibited.

EPCOS AG is a TDK Group Company.

Single-ended capacitors

Long useful life - 105 °C

Long-life grade capacitors Low impedance

Applications

- Automotive electronics
- For use in switch-mode power supplies
- For professional industrial electronics, telecommunications and data processing equipment

Features

- Long useful life
- Low impedance at high frequency
- High ripple current capability
- RoHS-compatible

Construction

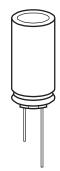
- Radial leads
- Charge-discharge proof, polar
- Aluminum case with insulating sleeve
- Minus pole marking on the insulating sleeve
- Case with safety vent

Delivery mode

Terminal configurations and packing:

- Bulk
- Taped, Ammo pack
- Cut
- Kinked
- PAPR (Protection Against Polarity Reversal): crimped leads, J leads, bent leads

Refer to chapter "Single-ended capacitors – Taping, packing and lead configurations" for further details.





B41888



Long useful life - 105 °C

Specifications and characteristics in brief

Rated voltage V _R	10 63	V DC											
Surge voltage V_s	1.15 · V												
Rated capacitance C _R	47 10	7 10000 μF											
Capacitance tolerance	±20% ≙	20% ≙ M											
Dissipation factor tan δ	For capa	acitance ł	nigher tha	ın 1000 µ	uF add 0.	.02 for e	very incre	ease of					
(20 °C, 120 Hz)	1000 µF												
	V _R (V DC	(V DC) 10 16 25 35 50 63											
	tan δ (ma	ax.)	0.18	0.16	0.14	0.12	0.10	0.09					
Leakage current I _{leak} (20 °C, 5 min)	$I_{leak} = 0$	$_{ak} = 0.01 \mu A \cdot \left(\frac{C_R}{\mu F} \cdot \frac{V_R}{V} \right)$											
Self-inductance ESL	Diamete	ameter (mm) ≤12.5 16 18											
	ESL (nH	SL (nH) 20 26 34											
Useful life ¹⁾			•	•	-								
105 °C; V _R ; I _{AC,R}	> 5000 h	for $d = 8$	3 mm										
		for $d = 1$											
	> 10000	h for d \geq	12.5 mm										
Requirements	∆C/C	$\leq 40\%$ (of initial v	alue									
	tan δ	\leq 3 time	es initial s	pecified	limit								
	I _{leak}	\leq initial	specified	limit									
Voltage endurance test													
105 °C; V _R	5000 h f	or d = 8 r	nm										
	7000 h f	or d = 10	mm										
	10000 h	for $d \ge 12$	2.5 mm										
Post test requirements	∆C/C	\leq 30% c	of initial v	alue									
	tan δ	\leq 2 time	es initial s	pecified	limit								
	I _{leak}	\leq initial	specified	limit									
Vibration resistance test	To IEC 6	60068-2-6	6, test Fc:	:									
	Frequen	cy range	10 Hz	2 kHz, c	displacen	nent amp	olitude m	ax.					
			tion max.										
	-		clamped l	by the al	uminum	case.							
IEC climatic category	To IEC 6												
			C/+105 °	C/56 day	/s damp	heat test	:)						
Sectional specification	IEC 603	84-4, AE	C-Q200										

1) Refer to chapter "General technical information, 5 Useful life" on how to interpret useful life.

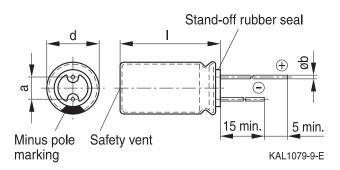


B41888 Long useful life – 105 °C

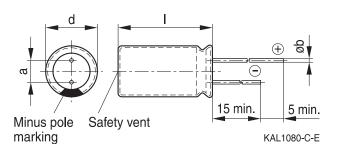
Dimensional drawings

With stand-off rubber seal

Diameters (mm): 10, 12.5, 16, 18



With flat rubber seal Diameter (mm): 8



Dimensions and weights

Dimensions (mm)			Approx. weight
d +0.5	1	a ±0.5	b	g
8	11.5 +1.5	3.5	0.60 ±0.05	1.0
10	12.5 +1.0	5.0	0.60 ±0.05	1.6
10	16 +1.0	5.0	0.60 ±0.05	1.9
10	20 +2.0	5.0	0.60 ±0.05	2.6
12.5	20 +2.0	5.0	0.60 ±0.05	3.6
12.5	25 +2.0	5.0	0.60 ±0.05	4.5
12.5	40 +2.0	5.0	0.80 ±0.05	7.4
16	20 +2.0	7.5	0.80 ±0.05	5.5
16	25 +2.0	7.5	0.80 ±0.05	7.5
16	31.5 +2.0	7.5	0.80 ±0.05	7.8
16	35.5 +2.0	7.5	0.80 ±0.05	9.2
18	20 +2.0	7.5	0.80 ±0.1	8.0
18	25 +2.0	7.5	0.80 ±0.1	9.0
18	31.5 +2.0	7.5	0.80 ±0.1	11.0
18	35 +2.0	7.5	0.80 ±0.1	13.0
18	40 +2.0	7.5	0.80 ±0.1	16.0



Long useful life - 105 $^{\circ}$ C

Overview of available types

Other voltage and capacitance ratings are available upon request.

V _R (V DC)	10	16	25	35	50	63
	Case dimens	sions $d \times I$ (mm	ı)		•	
C _R (μF)						
47						8 × 11.5
100				8 × 11.5	8 × 11.5	10 × 12.5
120					8 × 11.5	10 × 16
150				8 × 11.5	10 × 12.5	10 × 16
180			8 × 11.5	10 × 12.5		10 × 20
220			8 × 11.5	10 × 12.5	10 × 16	10 × 20
270			8 × 11.5	10 × 12.5	10 × 20	12.5×20
330		8 × 11.5	10 × 12.5	10 × 16	10 × 20	12.5×20
390		8 × 11.5	10 × 12.5			12.5×25
470	8 × 11.5	10 × 12.5	10 × 16	10 × 20	12.5 × 20	16 × 20
560	10 × 12.5	10 × 16	10 × 16	10 × 20	12.5 × 25	16 × 20
680	10 × 12.5	10 × 16	10 × 20	10 × 20	12.5 × 25	12.5×40
						16 ×25
						18 ×20
820	10 × 16		10 ×20	12.5×20	16 ×20	16 × 31.5
						18 × 25
1000	10 × 16	10 × 20	12.5 × 20	12.5 × 25	12.5 × 40	
					16 × 25	
1000	10 × 00	10 200	10.5 × 00	10 200	18 × 20	
1200	10 × 20	10 × 20	12.5 × 20	16 × 20	16 × 31.5 18 × 25	18 × 31.5
1500	10 × 20	12.5 × 20	12.5 × 25		16 × 31.5	18 × 35
1800	10 × 20	12.5 × 25	12.3 × 23	12.5 × 40	16 × 35.5	18 × 40
1000	10 ~ 20	12.5 ~ 25	10 ~ 20	12.3 × 40 16 × 25	10×33.5 18 × 31.5	10 ~ 40
				18 × 20		
2200	12.5 × 20	12.5 × 25	18 × 20	16 × 31.5	18 × 35	
				18 × 25		
2700	12.5 × 25	16 × 20	12.5 × 40	16 × 31.5	18 × 40	
			16 × 25			
3300	12.5×25		16 × 31.5	16 × 35.5		
			18 × 25	18 × 31.5		
3900	16 × 20	12.5 × 40	16 × 35.5	18 × 35		
		16 × 25	18 × 31.5			
		18 ×20				





Long useful life - 105 $^{\circ}$ C

Overview of available types

Other voltage and capacitance ratings are available upon request.

V _R (V DC)	10	16	25	35	50	63						
	Case dimens	Case dimensions d $ imes$ I (mm)										
C _R (μF)												
4700	16 × 25	16 × 31.5	18 × 35	18 × 40								
		18 ×25										
5600	12.5 × 40	18 × 31.5	18 × 40									
	16 × 25											
	18 × 20											
6800	16 × 31.5											
	18 × 25											
8200	18 × 31.5	18 × 35										
10000	18 × 35	18 × 40										



B41888

Long useful life - 105 °C

Technical data and ordering codes

-		500	500	-		
C _R	Case	ESR _{max}	ESR _{max}	Z _{max}	I _{AC,R}	Ordering code
120 Hz	dimensions	10 kHz	10 kHz	100 kHz	100 kHz	(composition see
20 °C	$d \times I$	−40 °C	20 °C	20 °C	105 °C	below)
μF	mm	Ω	Ω	Ω	mA	
$V_{R} = 10 V E$	DC OC					
470	8 ×11.5	1.630	0.204	0.183	690	B41888C3477M***
560	10 × 12.5	0.928	0.116	0.101	900	B41888C3567M***
680	10 × 12.5	0.930	0.116	0.101	900	B41888C3687M***
820	10 ×16	0.512	0.064	0.059	1240	B41888C3827M***
1000	10 × 16	0.516	0.064	0.059	1240	B41888C3108M***
1200	10 ×20	0.403	0.050	0.046	1500	B41888C3128M***
1500	10 ×20	0.400	0.050	0.046	1500	B41888C3158M***
1800	10 ×20	0.400	0.050	0.046	1500	B41888C3188M***
2200	12.5×20	0.328	0.041	0.039	2000	B41888D3228M***
2700	12.5×25	0.240	0.030	0.027	2459	B41888C3278M***
3300	12.5×25	0.237	0.030	0.027	2459	B41888C3338M***
3900	16 ×20	0.233	0.029	0.026	2530	B41888C3398M***
4700	16 × 25	0.190	0.024	0.022	2930	B41888C3478M***
5600	12.5×40	0.149	0.019	0.017	3350	B41888C3568M***
5600	16 × 25	0.190	0.024	0.022	2930	B41888D3568M***
5600	18 ×20	0.226	0.028	0.025	3000	B41888E3568M***
6800	16 × 31.5	0.154	0.019	0.017	3600	B41888C3688M***
6800	18 × 25	0.188	0.023	0.021	3396	B41888D3688M***
8200	18 × 31.5	0.143	0.018	0.016	4247	B41888C3828M***
10000	18 × 35	0.120	0.015	0.014	4300	B41888C3109M***

Composition of ordering code

*** = Version

- 000 = for standard leads, bulk
- 001 = for kinked leads, bulk (for $d \times I = 10 \times 20 \dots 12.5 \times 25$ mm and \emptyset 16 ... 18 mm)
- 002 = for cut leads, bulk (for \varnothing 10 ... 18 mm, excluding d × l = 12.5 × 40 mm)
- 003 = for crimped leads, blister (for \emptyset 16 ... 18 mm)
- 004 = for J leads, blister (for \emptyset 10 ... 18 mm, excluding d × I = 12.5 × 40 and 18 × 40 mm)
- 006 = for taped leads, Ammo pack, lead spacing F = 3.5 mm (for $\emptyset 8 \text{ mm}$)
- 008 = for taped leads, Ammo pack, lead spacing F = 5.0 mm (for $d \times I = 8 \times 11.5 \dots 12.5 \times 25$ mm)
- 009 = for taped leads, Ammo pack, lead spacing F = 7.5 mm (for d \times l = 16 \times 20 ... 16 \times 31.5 mm and 18 \times 20 ... 18 \times 31.5 mm)
- 012 = for bent 90° leads, blister (for \emptyset 16 ... 18 mm)





Long useful life - 105 $^{\circ}$ C

Technical data and ordering codes

C _R	Case	ESR _{max}	ESR _{max}	Z _{max}	I _{AC,R}	Ordering code
120 Hz	dimensions	10 kHz	10 kHz	100 kHz	100 kHz	(composition see
20 °C	d × I	−40 °C	20 °C	20 °C	105 °C	below)
μF	mm	Ω	Ω	Ω	mA	
V _R = 16 V C	C					
330	8 × 11.5	1.630	0.204	0.183	690	B41888C4337M***
390	8 × 11.5	1.632	0.204	0.183	690	B41888C4397M***
470	10 × 12.5	0.930	0.116	0.101	900	B41888C4477M***
560	10 × 16	0.512	0.064	0.059	1240	B41888C4567M***
680	10 × 16	0.516	0.064	0.059	1240	B41888C4687M***
1000	10 ×20	0.403	0.050	0.046	1500	B41888C4108M***
1200	10 × 20	0.400	0.050	0.046	1500	B41888C4128M***
1500	12.5×20	0.328	0.041	0.039	2000	B41888D4158M***
1800	12.5×25	0.240	0.030	0.027	2459	B41888C4188M***
2200	12.5×25	0.237	0.030	0.027	2459	B41888C4228M***
2700	16 ×20	0.233	0.029	0.026	2530	B41888C4278M***
3900	12.5×40	0.149	0.019	0.017	3350	B41888C4398M***
3900	16 × 25	0.190	0.024	0.022	2930	B41888D4398M***
3900	18 ×20	0.226	0.028	0.025	3000	B41888E4398M***
4700	16 × 31.5	0.154	0.019	0.017	3600	B41888C4478M***
4700	18 × 25	0.188	0.023	0.021	3200	B41888D4478M***
5600	18 × 31.5	0.143	0.018	0.016	4247	B41888C4568M***
8200	18 × 35	0.120	0.015	0.014	4300	B41888C4828M***
10000	18 × 40	0.100	0.013	0.012	5327	B41888C4109M***

Composition of ordering code

*** = Version

- 000 = for standard leads, bulk
- 001 = for kinked leads, bulk (for $d \times I = 10 \times 20 \dots 12.5 \times 25$ mm and \emptyset 16 ... 18 mm)
- 002 = for cut leads, bulk (for \emptyset 10 ... 18 mm, excluding d × l = 12.5 × 40 mm)
- 003 = for crimped leads, blister (for \emptyset 16 ... 18 mm)
- 004 = for J leads, blister (for \emptyset 10 ... 18 mm, excluding d × I = 12.5 × 40 and 18 × 40 mm)
- 006 = for taped leads, Ammo pack, lead spacing F = 3.5 mm (for $\emptyset 8 \text{ mm}$)
- 008 = for taped leads, Ammo pack, lead spacing F = 5.0 mm (for $d \times I = 8 \times 11.5 \dots 12.5 \times 25 \text{ mm}$)
- 009 = for taped leads, Ammo pack, lead spacing F = 7.5 mm (for d \times I = 16 \times 20 ... 16 \times 31.5 mm and 18 \times 20 ... 18 \times 31.5 mm)
- 012 = for bent 90° leads, blister (for \emptyset 16 ... 18 mm)



Long useful life - 105 $^{\circ}$ C

Technical data and ordering codes

C _B	Case	ESR _{max}	ESR _{max}	Z _{max}	I _{AC,R}	Ordering code
120 Hz	dimensions	10 kHz	10 kHz	100 kHz	100 kHz	(composition see
20 °C	d×I	-40 °C	20 °C	20 °C	105 °C	below)
μF	mm	Ω	Ω	Ω	mA	
$V_{\rm B} = 25 \text{ V C}$						
		1 705	0.004	0.001	050	D4400005407M***
180	8 × 11.5	1.795	0.224	0.201	658	B41888C5187M***
220	8 × 11.5	1.630	0.204	0.183	690	B41888C5227M***
270	8 × 11.5	1.632	0.204	0.183	690	B41888C5277M***
330	10 × 12.5	0.930	0.116	0.101	900	B41888C5337M***
390	10 × 12.5	0.928	0.116	0.101	900	B41888C5397M***
470	10 ×16	0.516	0.064	0.059	1240	B41888C5477M***
560	10 × 16	0.512	0.064	0.059	1240	B41888C5567M***
680	10 × 20	0.403	0.050	0.046	1500	B41888C5687M***
820	10 × 20	0.400	0.050	0.046	1500	B41888C5827M***
1000	12.5×20	0.328	0.041	0.039	2000	B41888D5108M***
1200	12.5×20	0.328	0.041	0.039	2000	B41888C5128M***
1500	12.5 × 25	0.237	0.030	0.027	2459	B41888C5158M***
1800	16 × 20	0.233	0.029	0.026	2530	B41888C5188M***
2200	18 × 20	0.226	0.028	0.025	3000	B41888C5228M***
2700	12.5×40	0.149	0.019	0.017	3350	B41888C5278M***
2700	16 × 25	0.190	0.024	0.022	2930	B41888D5278M***
3300	16 × 31.5	0.154	0.019	0.017	3600	B41888C5338M***
3300	18 × 25	0.188	0.023	0.021	3200	B41888D5338M***
3900	16 × 35.5	0.136	0.017	0.016	3700	B41888D5398M***
3900	18 × 31.5	0.143	0.018	0.016	4247	B41888C5398M***
4700	18 × 35	0.120	0.015	0.014	4300	B41888C5478M***
5600	18 × 40	0.100	0.013	0.012	5327	B41888C5568M***

Composition of ordering code

- *** = Version
 - 000 = for standard leads, bulk
 - 001 = for kinked leads, bulk (for d \times l = 10 \times 20 ... 12.5 \times 25 mm and \varnothing 16 ... 18 mm)
 - 002 = for cut leads, bulk (for \varnothing 10 ... 18 mm, excluding d × l = 12.5 × 40 mm)
 - 003 = for crimped leads, blister (for \emptyset 16 ... 18 mm)
 - 004 = for J leads, blister (for \oslash 10 ... 18 mm, excluding d \times l = 12.5 \times 40 and 18 \times 40 mm)
 - 006 = for taped leads, Ammo pack, lead spacing F = 3.5 mm (for \oslash 8 mm)
 - 008 = for taped leads, Ammo pack, lead spacing F = 5.0 mm (for $d \times I = 8 \times 11.5 \dots 12.5 \times 25 \text{ mm}$)
 - 009 = for taped leads, Ammo pack, lead spacing F = 7.5 mm (for d \times l = 16 \times 20 ... 16 \times 31.5 mm and 18 \times 20 ... 18 \times 31.5 mm)
 - 012 = for bent 90° leads, blister (for \oslash 16 ... 18 mm)





Long useful life - 105 $^{\circ}$ C

Technical data and ordering codes

C _R	Case	ESR _{max}	ESR _{max}	Z _{max}	I _{AC,R}	Ordering code
120 Hz	dimensions	10 kHz	10 kHz	100 kHz	100 kHz	(composition see
20 °C	d×l	−40 °C	20 °C	20 °C	105 °C	below)
μF	mm	Ω	Ω	Ω	mA	
V _R = 35 V C	C					
100	8 × 11.5	1.795	0.224	0.201	658	B41888C7107M***
150	8 ×11.5	1.630	0.204	0.183	690	B41888C7157M***
180	10 × 12.5	0.928	0.116	0.101	900	B41888C7187M***
220	10 × 12.5	0.930	0.116	0.101	900	B41888C7227M***
270	10 × 12.5	0.928	0.116	0.101	900	B41888C7277M***
330	10 ×16	0.516	0.064	0.059	1240	B41888C7337M***
470	10 × 20	0.403	0.050	0.046	1500	B41888C7477M***
560	10 × 20	0.400	0.050	0.046	1500	B41888C7567M***
680	10 × 20	0.400	0.050	0.046	1500	B41888D7687M***
820	12.5×20	0.328	0.041	0.039	2000	B41888C7827M***
1000	12.5×25	0.237	0.030	0.027	2459	B41888C7108M***
1200	16 ×20	0.233	0.029	0.026	2530	B41888C7128M***
1800	12.5×40	0.149	0.019	0.017	3350	B41888C7188M***
1800	16 × 25	0.190	0.024	0.022	2930	B41888D7188M***
1800	18 ×20	0.226	0.028	0.025	3000	B41888E7188M***
2200	16 × 31.5	0.154	0.019	0.017	3600	B41888C7228M***
2200	18 × 25	0.188	0.023	0.021	3200	B41888D7228M***
2700	16 × 31.5	0.152	0.019	0.017	3600	B41888D7278M***
3300	16 × 35.5	0.136	0.017	0.016	3700	B41888E7338M***
3300	18 × 31.5	0.144	0.018	0.016	4247	B41888D7338M***
3900	18 ×35	0.120	0.015	0.014	4300	B41888D7398M***
4700	18 × 40	0.104	0.013	0.012	5327	B41888C7478M***

Composition of ordering code

- *** = Version
 - 000 = for standard leads, bulk
 - 001 = for kinked leads, bulk (for $d \times I = 10 \times 20 \dots 12.5 \times 25$ mm and \emptyset 16 ... 18 mm)
 - 002 = for cut leads, bulk (for \emptyset 10 ... 18 mm, excluding d × l = 12.5 × 40 mm)
 - 003 = for crimped leads, blister (for \emptyset 16 ... 18 mm)
 - 004 = for J leads, blister (for \emptyset 10 ... 18 mm, excluding d × I = 12.5 × 40 and 18 × 40 mm)
 - 006 = for taped leads, Ammo pack, lead spacing F = 3.5 mm (for $\emptyset 8 \text{ mm}$)
 - 008 = for taped leads, Ammo pack, lead spacing F = 5.0 mm (for $d \times I = 8 \times 11.5 \dots 12.5 \times 25 \text{ mm}$)
 - 009 = for taped leads, Ammo pack, lead spacing F = 7.5 mm (for d \times l = 16 \times 20 ... 16 \times 31.5 mm and 18 \times 20 ... 18 \times 31.5 mm)
 - 012 = for bent 90° leads, blister (for \emptyset 16 ... 18 mm)



Long useful life - 105 $^{\circ}$ C

Technical data and ordering codes

	1 -	1	1	г_	Γ	
C _R	Case	ESR _{max}	ESR _{max}	Z _{max}	I _{AC,R}	Ordering code
120 Hz	dimensions	10 kHz	10 kHz	100 kHz	100 kHz	(composition see
20 °C	$d \times I$	−40 °C	20 °C	20 °C	105 °C	below)
μF	mm	Ω	Ω	Ω	mA	
$V_{R} = 50 V C$	C					
100	8 × 11.5	4.920	0.615	0.540	500	B41888C6107M***
120	8 × 11.5	4.920	0.615	0.540	500	B41888C6127M***
150	10 × 12.5	1.824	0.228	0.203	600	B41888D6157M***
220	10 × 16	1.030	0.129	0.115	1050	B41888C6227M***
270	10 ×20	0.672	0.084	0.075	1180	B41888C6277M***
330	10 ×20	0.672	0.084	0.075	1180	B41888C6337M***
470	12.5 × 20	0.518	0.065	0.060	1800	B41888C6477M***
560	12.5×25	0.344	0.043	0.040	2024	B41888C6567M***
680	12.5 × 25	0.344	0.043	0.040	2024	B41888C6687M***
820	16 × 20	0.410	0.051	0.046	1957	B41888C6827M***
1000	12.5×40	0.216	0.027	0.025	2920	B41888C6108M***
1000	16 × 25	0.283	0.035	0.032	2700	B41888D6108M***
1000	18 × 20	0.312	0.039	0.036	2541	B41888G6108M***
1200	16 × 31.5	0.221	0.028	0.025	3010	B41888C6128M***
1200	18 × 25	0.275	0.034	0.031	2795	B41888D6128M***
1500	16 × 31.5	0.224	0.028	0.025	3010	B41888C6158M***
1800	16 × 35.5	0.192	0.024	0.022	3230	B41888D6188M***
1800	18 × 31.5	0.204	0.025	0.023	3542	B41888C6188M***
2200	18 × 35	0.177	0.022	0.020	3800	B41888C6228M***
2700	18 × 40	0.159	0.020	0.018	4000	B41888C6278M***

Composition of ordering code

*** = Version

- 000 = for standard leads, bulk
- 001 = for kinked leads, bulk (for d \times l = 10 \times 20 ... 12.5 \times 25 mm and Ø 16 ... 18 mm)
- 002 = for cut leads, bulk (for \varnothing 10 ... 18 mm, excluding d × l = 12.5 × 40 mm)
- 003 = for crimped leads, blister (for \oslash 16 ... 18 mm)
- 004 = for J leads, blister (for \oslash 10 ... 18 mm, excluding d × l = 12.5 × 40 and 18 × 40 mm)
- 006 = for taped leads, Ammo pack, lead spacing F = 3.5 mm (for \emptyset 8 mm)
- 008 = for taped leads, Ammo pack, lead spacing F = 5.0 mm (for d \times l = 8 \times 11.5 ... 12.5 \times 25 mm)
- 009 = for taped leads, Ammo pack, lead spacing F = 7.5 mm (for d \times l = 16 \times 20 ... 16 \times 31.5 mm and 18 \times 20 ... 18 \times 31.5 mm)
- 012 = for bent 90° leads, blister (for \oslash 16 ... 18 mm)





Long useful life - 105 $^{\circ}$ C

Technical data and ordering codes

C _R	Case	ESR _{max}	ESR _{max}	Z _{max}	I _{AC,R}	Ordering code
120 Hz	dimensions	10 kHz	10 kHz	100 kHz	100 kHz	(composition see
20 °C	d×l	−40 °C	20 °C	20 °C	105 °C	below)
μF	mm	Ω	Ω	Ω	mA	
V _R = 63 V D	C		1	1	1	
47	8 × 11.5	4.328	0.541	0.488	283	B41888C8476M***
100	10 × 12.5	4.616	0.577	0.500	323	B41888C8107M***
120	10 × 16	3.075	0.308	0.279	474	B41888C8127M***
150	10 ×16	2.464	0.308	0.279	474	B41888C8157M***
180	10 × 20	1.986	0.199	0.180	644	B41888C8187M***
220	10 × 20	1.592	0.199	0.180	644	B41888C8227M***
270	12.5×20	1.688	0.169	0.153	800	B41888C8277M***
330	12.5×20	1.688	0.169	0.153	800	B41888C8337M***
390	12.5×25	1.236	0.124	0.112	1020	B41888C8397M***
470	16 ×20	1.037	0.104	0.094	1161	B41888C8477M***
560	16 ×20	0.832	0.104	0.094	1161	B41888C8567M***
680	12.5×40	0.717	0.072	0.065	1629	B41888C8687M***
680	16 × 25	0.772	0.077	0.070	1460	B41888D8687M***
680	18 ×20	0.960	0.096	0.087	1302	B41888E8687M***
820	16 × 31.5	0.541	0.054	0.049	1910	B41888C8827M***
820	18 × 25	0.761	0.076	0.069	1584	B41888D8827M***
1200	18 × 31.5	0.518	0.052	0.047	2094	B41888C8128M***
1500	18 ×35	0.441	0.044	0.040	2366	B41888C8158M***
1800	18 × 40	0.375	0.038	0.034	2708	B41888C8188M***

Composition of ordering code

*** = Version

- 000 = for standard leads, bulk
- 001 = for kinked leads, bulk (for $d \times I = 10 \times 20 \dots 12.5 \times 25$ mm and \emptyset 16 ... 18 mm)
- 002 = for cut leads, bulk (for \emptyset 10 ... 18 mm, excluding d × l = 12.5 × 40 mm)
- 003 = for crimped leads, blister (for \emptyset 16 ... 18 mm)
- 004 = for J leads, blister (for \emptyset 10 ... 18 mm, excluding d × l = 12.5 × 40 and 18 × 40 mm)
- 006 = for taped leads, Ammo pack, lead spacing F = 3.5 mm (for $\emptyset 8 \text{ mm}$)
- 008 = for taped leads, Ammo pack, lead spacing F = 5.0 mm (for $d \times I = 8 \times 11.5 \dots 12.5 \times 25 \text{ mm}$)
- 009 = for taped leads, Ammo pack, lead spacing F = 7.5 mm (for d \times l = 16 \times 20 ... 16 \times 31.5 mm and 18 \times 20 ... 18 \times 31.5 mm)
- 012 = for bent 90° leads, blister (for \emptyset 16 ... 18 mm)

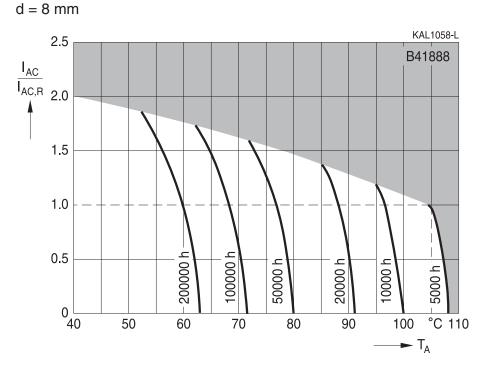




Long useful life - 105 °C

Useful life¹⁾

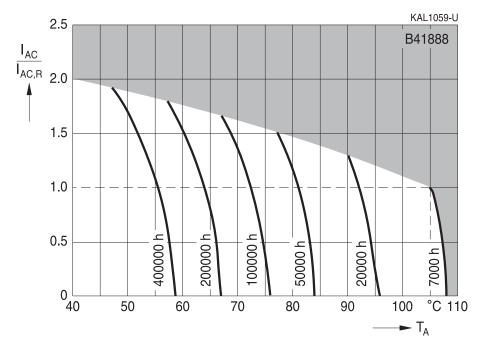
depending on ambient temperature $T_{\mbox{\tiny A}}$ under ripple current operating conditions



Useful life¹⁾

depending on ambient temperature T_A under ripple current operating conditions

d = 10 mm



1) Refer to chapter "General technical information, 5 Useful life" on how to interpret useful life.

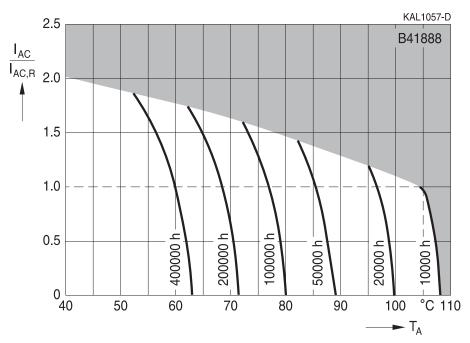




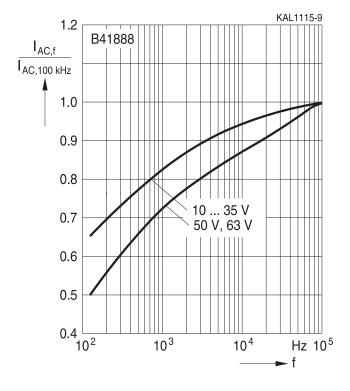
Useful life¹⁾

depending on ambient temperature T_A under ripple current operating conditions

 $d \geq 12.5 \text{ mm}$



Frequency factor of permissible ripple current $I_{\mbox{\scriptsize AC}}$ versus frequency f



1) Refer to chapter "General technical information, 5 Useful life" on how to interpret useful life.

⊘TDK

B41888

Long useful life - 105 °C

Taping, packing and lead configurations

Taping

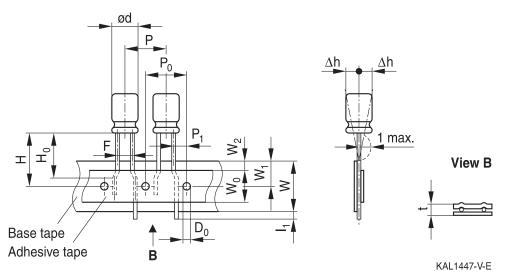
Single-ended capacitors are available taped in Ammo pack from diameter 8 to 18 mm as follows:

Lead spacing F = 3.5 mm (\emptyset d = 8 mm) Lead spacing F = 5.0 mm (\emptyset d = 8 ... 12.5 mm) Lead spacing F = 7.5 mm (\emptyset d = 16 ... 18 mm).

The dimensions for F, P_1 and 1 max. are specified with reference to the center of the terminal wires.

Lead spacing 3.5 mm (\emptyset d = 8 mm)

Last 3 digits of ordering code: 006



Dimensions in mm

\varnothing d	F	Н	W	W ₀	W ₁	W_2	Р	P ₀	P ₁	I ₁	t	Δh	D ₀
8	3.5	18.5	18.0	9.5	9.0	3.0	12.7	12.7	4.6	1.0	0.7	1.0	4.0
Toler- ance	+0.8	+1.0	+0 E	min	+0 5	may	+1.0	+0.3	+0.6	may	+0.2	may	+0.2
ance	-0.2	±1.0	10.5	111111.	10.5	max.	1.0	10.5	10.0	max.	±0.2	max.	10.2

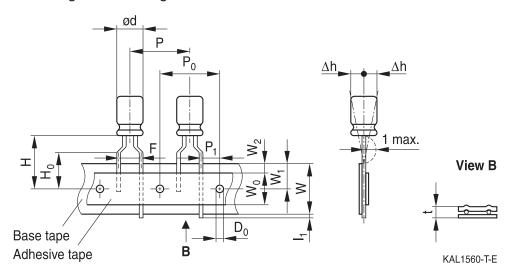
Leads can also run straight through the taping area.





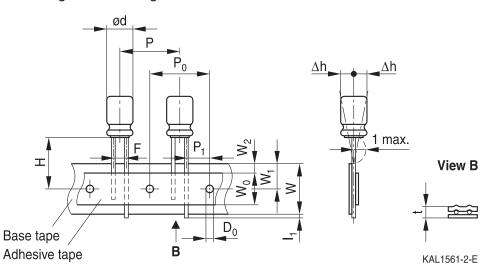
Lead spacing 5.0 mm (\emptyset d = 8 mm)

Last 3 digits of ordering code: 008



Lead spacing 5.0 mm (Ø d = 10 ... 12.5 mm)

Last 3 digits of ordering code: 008



Dimensions in mm

\varnothing d	F	Н	W	W_0	W_1	W_2	H _o	Р	P ₀	P ₁	I ₁	t	Δh	D ₀
8		20.0		9.5			16.0	12.7	12.7	3.85				
10	5.0	19.0	18.0	9.5	9.0	1.5	_	12.7	12.7	3.85	1.0	0.6	1.0	4.0
12.5		19.0		11.5			_	15.0	15.0	5.0				
Toler- ance	+0.8 -0.2	±0.75	±0.5	min.	±0.5	max.	±0.5	±1.0	±0.2	±0.5	max.	+0.3 -0.2	max.	±0.2

Taping is available up to dimensions $d \times I = 12.5 \times 25$ mm.

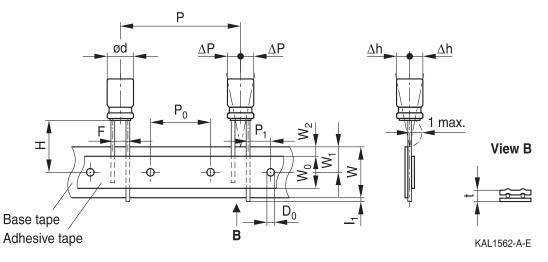




Long useful life - 105 $^{\circ}$ C

Lead spacing 7.5 mm (\varnothing d = 16 ...18 mm)

Last 3 digits of ordering code: 009

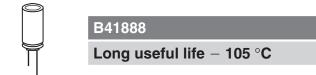


Dimensions in mm

\varnothing d	F	Н	W	W ₀	W_1	W_2	Р	P ₀	P ₁	I ₁	t	ΔP	Δh	D_0
16	7.5	10 5	10 0	12.5	0.0	15	20.0	15.0	0.75	10	07	0	0	4.0
18	7.5	10.0	10.0	12.0	9.0	1.5	30.0	15.0	3.75	1.0	0.7	0	0	4.0
Toler- ance	±0.8	-0.5 +0.75	±0.5	min.	±0.5	max.	±1.0	±0.2	±0.5	max.	±0.2	±1.0	±1.0	±0.2

Taping is available up to dimensions $d \times I = 16 \times 31.5$ mm and 18×31.5 mm.





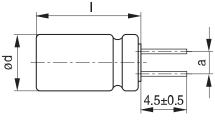
Cut or kinked leads

Single-ended capacitors are available with cut or kinked leads. Other lead configurations also available upon request.

Cut leads

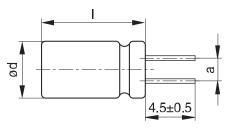
Last 3 digits of ordering code: 002

With stand-off rubber seal



KAL1085-I

With flat rubber seal



KAL1086-R

Case size	Dimensions (mm)
$d \times I$ (mm)	a ±0.5
10 × 12.5	5.0
10 × 16	5.0
10 × 20	5.0
12.5 × 20	5.0
12.5 × 25	5.0
16 × 20	7.5
16 × 25	7.5
16 × 31.5	7.5
16 × 35.5	7.5
18 × 20	7.5
18 × 25	7.5
18 × 31.5	7.5
18 × 35	7.5
18 × 40	7.5
-	

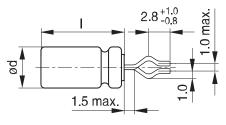


Long useful life - 105 °C

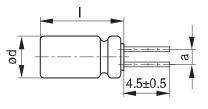
Kinked leads

Last 3 digits of ordering code: 001

With stand-off rubber seal

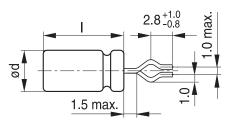




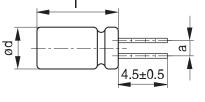




With flat rubber seal



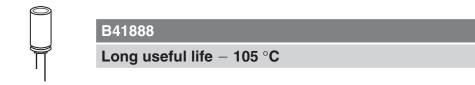
KAL1082-T



KAL1084-A

Case size	Dimensions (mm)
$d \times I$ (mm)	a ±0.5
10×20	5.0
12.5 × 20	5.0
12.5 × 25	5.0
16×20	7.5
16×25	7.5
16×31.5	7.5
16 imes 35.5	7.5
18×20	7.5
18×25	7.5
18×31.5	7.5
18 × 35	7.5
18×40	7.5





PAPR leads (Protection Against Polarity Reversal)

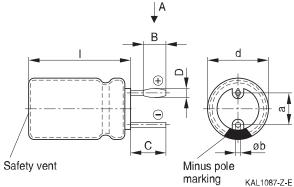
These lead configurations ensure correct placement of the capacitor on the PCB with regard to polarity. PAPR leads are available for diameters from 10 mm up to 18 mm (excluding $d \times I = 12.5 \times 30/35/40$ mm).

There are three configurations available: Crimped leads, J leads, bent 90° leads.

Crimped leads

Last 3 digits of ordering code: 003

With stand-off rubber seal



The series B41898 has no sleeve nor minus pole marking, the positive pole is marked on the aluminum case side instead.

Suggestion for PCB hole diameter



Suggestion for PCB hole diameter, wire Ø0.8 mm

KAL1089-G-E

Case size	Dimensio	Dimensions (mm)								
$d \times I$ (mm)	B ±0.2	C ±0.5	D ±0.1	E ±0.1	a ±0.5	Øb				
16×20	1.5	3.0	1.3	0.3	7.5	0.8 ±0.05				
16×25	1.5	3.0	1.3	0.3	7.5	0.8 ±0.05				
16×31.5	1.5	3.0	1.3	0.3	7.5	0.8 ±0.05				
16 imes 35.5	1.5	3.0	1.3	0.3	7.5	0.8 ±0.05				
18×20	1.5	3.0	1.3	0.3	7.5	0.8 ±0.1				
18×25	1.5	3.0	1.3	0.3	7.5	0.8 ±0.1				
18×31.5	1.5	3.0	1.3	0.3	7.5	0.8 ±0.1				
18 × 35	1.5	3.0	1.3	0.3	7.5	0.8 ±0.1				
18×40	1.5	3.0	1.3	0.3	7.5	0.8 ±0.1				

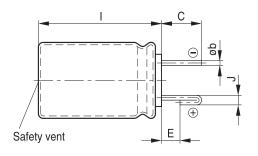
Please read *Cautions and warnings* and *Important notes* at the end of this document.

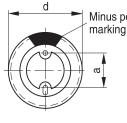


Long useful life - 105 °C

J leads

Last 3 digits of ordering code: 004



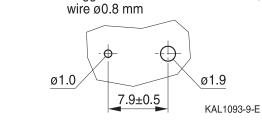


Minus pole marking The series B41898 has no sleeve nor minus pole marking, the positive pole is marked on the aluminum case side instead.

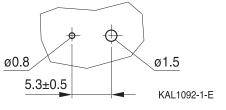
KAL1091-S-E

Suggestion for PCB hole diameter

Suggestion for PCB hole diameter, wire $\emptyset 0.6 \text{ mm}$



Suggestion for PCB hole diameter,



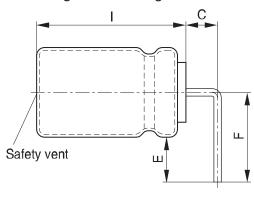
Case size	Dimensions (mm)							
$d \times I$ (mm)	C ±0.5	E ±0.5	J ±0.2	a ±0.5	Øb			
10 × 12.5	3.2	0.7	1.2	5.0	0.6 ±0.05			
10×16	3.2	0.7	1.2	5.0	0.6 ±0.05			
10×20	3.2	0.7	1.2	5.0	0.6 ±0.05			
12.5 × 20	3.2	0.7	1.2	5.0	0.6 ±0.05			
12.5 × 25	3.2	0.7	1.2	5.0	0.6 ±0.05			
16×20	3.5	0.7	1.6	7.5	0.8 ±0.05			
16 × 25	3.5	0.7	1.6	7.5	0.8 ±0.05			
16 × 31.5	3.5	0.7	1.6	7.5	0.8 ±0.05			
16 × 35.5	3.5	0.7	1.6	7.5	0.8 ±0.05			
18×20	3.5	0.7	1.6	7.5	0.8 ±0.1			
18×25	3.5	0.7	1.6	7.5	0.8 ±0.1			
18×31.5	3.5	0.7	1.6	7.5	0.8 ±0.1			
18×35	3.5	0.7	1.6	7.5	0.8 ±0.1			

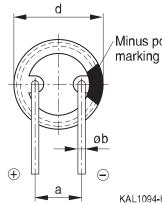




Bent 90° leads for horizontal mounting pinning

Last 3 digits of ordering code: 012





Minus pole The series B41898 has no sleeve nor minus pole marking, the positive pole is marked on the aluminum case side instead.

KAL1094-H-E

Case size	Dimensions (mm)							
$d \times I$ (mm)	C ±0.5	E ±0.5	F ±0.5	a ±0.5	Øb			
16×20	4.0	4.0	12.0	7.5	0.8 ±0.05			
16×25	4.0	4.0	12.0	7.5	0.8 ±0.05			
16 × 31.5	4.0	4.0	12.0	7.5	0.8 ±0.05			
16 imes 35.5	4.0	4.0	12.0	7.5	0.8 ±0.05			
18×20	4.0	4.0	13.0	7.5	0.8 ±0.1			
18×25	4.0	4.0	13.0	7.5	0.8 ±0.1			
18×31.5	4.0	4.0	13.0	7.5	0.8 ±0.1			
18 × 35	4.0	4.0	13.0	7.5	0.8 ±0.1			
18×40	4.0	4.0	13.0	7.5	0.8 ±0.1			

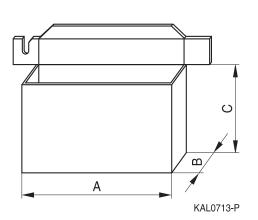
Bent leads for diameter 12.5 mm available upon request.



Long useful life - 105 $^{\circ}$ C

Packing units and box dimensions

Ammo pack



Case size $d \times I$	Dimen	Dimensions (mm)					
mm	A _{max}	B _{max}	\mathbf{C}_{\max}	pcs.			
8×11.5	345	60	240	1000			
10 × 12.5	345	60	280	750			
10×16	345	65	200	500			
10×20	345	65	200	500			
12.5 imes 20	345	65	260	500			
12.5 × 25	345	70	260	500			
16×20	325	65	285	300			
16×25	325	65	285	300			
16×31.5	325	80	275	300			
18×20	325	65	285	250			
18×25	325	65	285	250			
18×31.5	325	80	275	250			



Long useful life - 105 $^{\circ}$ C

Overview of packing units and code numbers

								PAPR	
Case size	Stan-	Taped	Ι,		Kinked	Cut	Crimped	J leads,	Bent 90°
$d \times I$	dard,	Ammo	pack		leads,	leads,	leads,	blister	leads,
	bulk				bulk	bulk	blister		blister
mm	pcs.	pcs.			pcs.	pcs.	pcs.	pcs.	pcs.
8×11.5	1000	1000			-	_	-	_	
10 × 12.5	1000	750			-	1000	_	900	
10 × 16	1000	500			-	1000	_	675	
10×20	500	500			500	500	_	500	
12.5×20	350	500			350	350	—	300	1)
12.5×25	250	500			500	500	—	225	1)
12.5 × 30	200	_			-	_	_	_	
12.5 × 35	175	_			-	_	_	_	
12.5 × 40	175	_	_			—	_	_	
16×20	250	300			200	200	200	200	420
16 × 25	250	300			200	200	216	216	216
16×31.5	200	300			250	250	180	180	180
16×35.5	100	_			100	100	150	150	150
18×20	175	250			175	175	200	200	420
18×25	150	250			150	150	200	200	200
18×31.5	100	250			100	100	150	150	150
18×35	100	_			100	100	150	150	150
18×40	125	_			100	100	72	_	72
The last three	000	Code	F (mm)	d (mm)	001	002	003	004	012
digits of the		006	3.5	8	1				
complete		008	5	812.5					
ordering code		009	7.5	1618					
state the lead									
configuration									

1) Available upon request



Long useful life – 105 °C

Cautions and warnings

Personal safety

The electrolytes used by EPCOS have been optimized both with a view to the intended application and with regard to health and environmental compatibility. They do not contain any solvents that are detrimental to health, e.g. dimethyl formamide (DMF) or dimethyl acetamide (DMAC).

Furthermore, some of the high-voltage electrolytes used by EPCOS are self-extinguishing.

As far as possible, EPCOS does not use any dangerous chemicals or compounds to produce operating electrolytes, although in exceptional cases, such materials must be used in order to achieve specific physical and electrical properties because no alternative materials are currently known. We do, however, restrict the amount of dangerous materials used in our products to an absolute minimum.

Materials and chemicals used in EPCOS aluminum electrolytic capacitors are continuously adapted in compliance with the EPCOS Corporate Environmental Policy and the latest EU regulations and guidelines such as RoHS, REACH/SVHC, GADSL, and ELV.

MDS (Material Data Sheets) are available on the EPCOS website for all types listed in the data book. MDS for customer specific capacitors are available upon request. MSDS (Material Safety Data Sheets) are available for all of our electrolytes upon request.

Nevertheless, the following rules should be observed when handling aluminum electrolytic capacitors: No electrolyte should come into contact with eyes or skin. If electrolyte does come into contact with the skin, wash the affected areas immediately with running water. If the eyes are affected, rinse them for 10 minutes with plenty of water. If symptoms persist, seek medical treatment. Avoid inhaling electrolyte vapor or mists. Workplaces and other affected areas should be well ventilated. Clothing that has been contaminated by electrolyte must be changed and rinsed in water.