

Chipsmall Limited consists of a professional team with an average of over 10 year of expertise in the distribution of electronic components. Based in Hongkong, we have already established firm and mutual-benefit business relationships with customers from, Europe, America and south Asia, supplying obsolete and hard-to-find components to meet their specific needs.

With the principle of "Quality Parts, Customers Priority, Honest Operation, and Considerate Service", our business mainly focus on the distribution of electronic components. Line cards we deal with include Microchip, ALPS, ROHM, Xilinx, Pulse, ON, Everlight and Freescale. Main products comprise IC, Modules, Potentiometer, IC Socket, Relay, Connector. Our parts cover such applications as commercial, industrial, and automotives areas.

We are looking forward to setting up business relationship with you and hope to provide you with the best service and solution. Let us make a better world for our industry!



Contact us

Tel: +86-755-8981 8866 Fax: +86-755-8427 6832

Email & Skype: info@chipsmall.com Web: www.chipsmall.com

Address: A1208, Overseas Decoration Building, #122 Zhenhua RD., Futian, Shenzhen, China









EMC Filters

Series/Type: B84112B

The following products presented in this data sheet are being withdrawn.

Ordering Code	Date of Withdrawal	Deadline Last Orders	Last Shipments
B84112B0000P030	2013-04-12	2013-07-31	2013-10-31
B84112B0000L110	2013-04-12	2013-07-31	2013-10-31
B84112B0000L060	2013-04-12	2013-07-31	2013-10-31

© EPCOS AG 2015. Reproduction, publication and dissemination of this publication, enclosures hereto and the information contained therein without EPCOS' prior express consent is prohibited.

EPCOS AG is a TDK Group Company.



Ordering Code	Substitute Product	Date of Withdrawal	Deadline Last Orders	Last Shipments
B84112B0000L030		2013-04-12	2013-07-31	2013-10-31
B84112B0000L020		2013-04-12	2013-07-31	2013-10-31
B84112B0000L010		2013-04-12	2013-07-31	2013-10-31
B84112B0000K060		2013-04-12	2013-07-31	2013-10-31
B84112B0000K030		2013-04-12	2013-07-31	2013-10-31
B84112B0000K010		2013-04-12	2013-07-31	2013-10-31

For further information please contact your nearest EPCOS sales office, which will also support you in selecting a suitable substitute. The addresses of our worldwide sales network are presented at www.epcos.com/sales.



SIFI-B for enhanced insertion loss

Power line filters for 1-phase systems Rated voltage 250 V DC/AC, 50/60 Hz Rated current 1 to 20 A

Alternative version

 Series B84112G (SIFI-G) offers a low-cost solution

Construction

- 2-line filters
- Metal case
- Polyurethane potting (UL 94 V-0)

Features

- Compact design
- Optimized leakage current
- Cost-optimized construction
- Also for assembly on top-hat rails
- ENEC10. UL and CSA approval 🐉 👊 🚯

Applications

- Switch-mode power supplies in
 - industrial electronics
 - telecommunications
 - data systems
 - medical equipment
- DC applications

Case styles and terminal styles

Case style A Tab connectors on face ends, lateral fixing lugs.

Particularly suitable for mounting on a shielding wall.

Case style B Tab connectors on face ends, fixing lugs on face ends.

Case style K IEC connector as per IEC 60320 C 14 on line side,

tab connectors on load side, mounting holes with metric thread.

Case style L Litz wires on face ends, fixing lugs on face ends

Case style P Pins fitting PCB standard grid

Marking

Marking on component:

Manufacturer's logo, ordering code, rated voltage, rated current, rated temperature, climatic category, date code

Minimum marking on packaging:

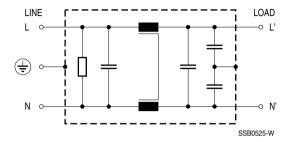
Manufacturer's logo, ordering code





SIFI-B for enhanced insertion loss

Circuit diagram



Technical data and measuring conditions

Rated voltage V _R	250 V DC/AC, 50/60 Hz
Rated current I _R	Referred to 40 °C ambient temperature
Test voltage V _{test}	1414 V DC, 2 s (line/line) 2700 V DC, 2 s (lines/case)
Leakage current I _{leak}	At 230 V AC, 50 Hz
Climatic category (IEC 60068-1)	25/085/21 (-25 °C/+85 °C/21 days damp heat test)
Approvals	EN 133200, UL 1283, CSA C22.2 No.8



SIFI-B for enhanced insertion loss

Characteristics and ordering codes

I _R	C _R	L _R	I _{leak}	Case style	Approx. weight	Ordering code	Mounting plate for top-hat rail (ordering code)					
V _R =	V _R = 250 V DC/AC, 50/60 Hz											
1	2 × 0.15 μF (X2) + 2 × 4700 pF (Y2)	2 × 10	< 0.5	A B K L	110 110 140 110	B84112B0000A010 B84112B0000B010 B84112B0000K010 B84112B0000L010						
2	2 × 0.15 μF (X2) + 2 × 4700 pF (Y2)	2 × 10	< 0.5	A B L	110 110 110	B84112B0000A020 B84112B0000B020 B84112B0000L020	— C62122A0132B091 —					
3	2 × 0.22 μF (X2) + 2 × 4700 pF (Y2)	2 × 10	< 0.5	A B K L P	140 140 210 140 140	B84112B0000A030 B84112B0000B030 B84112B0000K030 B84112B0000L030 B84112B0000P030						
6	2 × 0.33 μF (X2) + 2 × 4700 pF (Y2)	2 × 3.3	< 0.5	A B K L	150 150 210 150	B84112B0000A060 B84112B0000B060 B84112B0000K060 B84112B0000L060						
10	2 × 0.47 μF (X2) + 2 × 4700 pF (Y2)	2 × 1.8	< 0.5	A B L	200 200 200	B84112B0000A110 B84112B0000B110 B84112B0000L110	— C62122A0132B092 —					
20	2 × 0.68 μF (X2) + 2 × 4700 pF (Y2)	2 × 1.8	< 0.5	A B	700 700	B84112B0000A120 B84112B0000B120	— C62122A0132B092					



SIFI-B for enhanced insertion loss

Case styles and dimensions

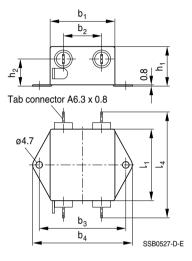
Case	I _R Dimensions (mm)												
style		b ₁	b_2	b_3	b_4	I ₁	I_2	l ₃	l ₄	h ₁	h ₂	Litz	Style
	Α											mm ²	1015
Α	1	45	26.5	60.4	70	50	_	_	76.5	28.6	20	_	_
В	1	45	26.5	_	_	50	60.4	70	76.5	28.6	20	—	_
K	1	51	_	_	_	63.5	_	_	_	32	—	—	_
L	1	45	_	_	—	50	60.4	70	—	28.6	_	0.82	AWG18
Α	2	45	26.5	60.4	70	50	_	_	76.5	28.6	20	_	_
В	2	45	26.5	_	_	50	60.4	70	76.5	28.6	20	_	_
L	2	45	—	_	_	50	60.4	70	_	28.6	—	0.82	AWG18
Α	3	50.8	31.5	60.4	70	63.5	_	_	89.5	28.6	20	_	_
В	3	50.8	31.5	_	_	63.5	74.7	84.5	89.5	28.6	20	—	_
K	3	50.8	_	_	_	79.5	_	_	_	32	_	—	_
L	3	50.8	—	—	—	63.5	74.7	84.5	—	28.6	—	0.82	AWG18
Р	3					See	dimer	sional	drawi	ng			
Α	6	50.8	31.5	60.4	70	63.5	_	_	89.5	28.6	20	_	_
В	6	50.8	31.5	_	_	63.5	74.7	84.5	89.5	28.6	20	—	_
K	6	50.8	_	_	_	79.5	_	_	_	32	_	—	_
L	6	50.8	—	_	_	63.5	74.7	84.5	_	28.6	—	0.82	AWG18
Α	10	50.8	31.5	60.4	70	63.5	_	_	89.5	38.1	28	_	_
В	10	50.8	31.5	_	_	63.5	74.7	84.5	89.5	38.1	28	_	_
L	10	50.8	_	_	_	63.5	74.7	84.5	—	38.1	_	1.35	AWG16
A	20	Con disconsissed descripe											
В	20	See dimensional drawing											



SIFI-B for enhanced insertion loss

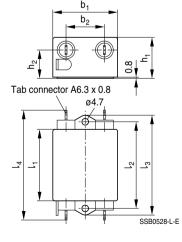
Case style A

1 ... 10 A (B84112B0000A010 ... A110)



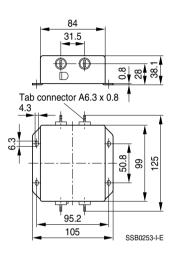
Case style B

1 ... 10 A (B84112B0000B010 ... B110)



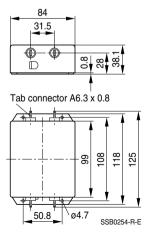
Case style A

20 A (B84112B0000A120)



Case style B

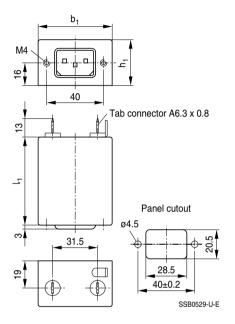
20 A (B84112B0000B120)



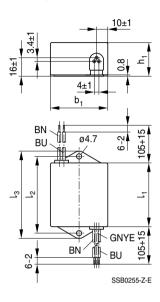


SIFI-B for enhanced insertion loss

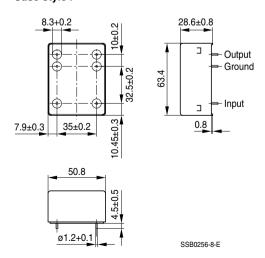
Case style K



Case style L



Case style P





SIFI-B for enhanced insertion loss

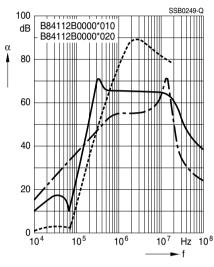
Insertion loss (typical values at $Z = 50 \Omega$)

unsymmetrical, adjacent branches terminated

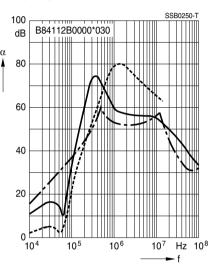
- - - - common mode, all branches in parallel (asymmetrical)

---- differential mode (symmetrical)

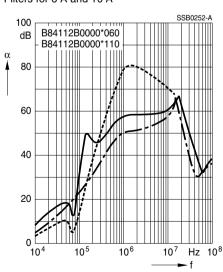
Filters for 1 A and 2 A



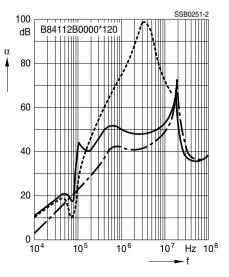
Filters for 3 A



Filters for 6 A and 10 A



Filters for 20 A





EMC filters

Cautions and warnings

Important information

Please read all safety and warning notes carefully before installing the EMC filter and putting it into operation (see \triangle). The same applies to the warning signs on the filter. Please ensure that the signs are not removed nor their legibility impaired by external influences.

Death, serious bodily injury and substantial material damage to equipment may occur if the appropriate safety measures are not carried out or the warnings in the text are not observed.

Using according to the terms

The EMC filters may be used only for their intended application within the specified values in low-voltage networks in compliance with the instructions given in the data sheets and the data book. The conditions at the place of application must comply with all specifications for the filter used.

Marnings

- It shall be ensured that only qualified persons (electricity specialists) are engaged on work such as planning, assembly, installation, operation, repair and maintenance. They must be provided with the corresponding documentation.
- Danger of electric shock. EMC filters contain components that store an electric charge. Dangerous voltages can continue to exist at the filter terminals for longer than five minutes even after the power has been switched off.
- The protective earth connections shall be the first to be made when the EMC filter is installed and the last to be disconnected. Depending on the magnitude of the leakage currents, the particular specifications for making the protective-earth connection must be observed.
- Impermissible overloading of the EMC filter, such as impermissible voltages at higher frequencies that may cause resonances etc. can lead to destruction of the filter housing.
- EMC filters must be protected in the application against impermissible exceeding of the rated currents by suitable overcurrent protective.



EMC filters

Important notes

The following applies to all products named in this publication:

- 1. Some parts of this publication contain statements about the suitability of our products for certain areas of application. These statements are based on our knowledge of typical requirements that are often placed on our products in the areas of application concerned. We nevertheless expressly point out that such statements cannot be regarded as binding statements about the suitability of our products for a particular customer application. As a rule, EPCOS is either unfamiliar with individual customer applications or less familiar with them than the customers themselves. For these reasons, it is always ultimately incumbent on the customer to check and decide whether an EPCOS product with the properties described in the product specification is suitable for use in a particular customer application.
- 2. We also point out that in individual cases, a malfunction of passive electronic components or failure before the end of their usual service life cannot be completely ruled out in the current state of the art, even if they are operated as specified. In customer applications requiring a very high level of operational safety and especially in customer applications in which the malfunction or failure of a passive electronic component could endanger human life or health (e.g. in accident prevention or life-saving systems), it must therefore be ensured by means of suitable design of the customer application or other action taken by the customer (e.g. installation of protective circuitry or redundancy) that no injury or damage is sustained by third parties in the event of malfunction or failure of a passive electronic component.
- 3. The warnings, cautions and product-specific notes must be observed.
- 4. In order to satisfy certain technical requirements, some of the products described in this publication may contain substances subject to restrictions in certain jurisdictions (e.g. because they are classed as "hazardous"). Useful information on this will be found in our Material Data Sheets on the Internet (www.epcos.com/material). Should you have any more detailed questions, please contact our sales offices.
- 5. We constantly strive to improve our products. Consequently, the products described in this publication may change from time to time. The same is true of the corresponding product specifications. Please check therefore to what extent product descriptions and specifications contained in this publication are still applicable before or when you place an order.
 - We also reserve the right to discontinue production and delivery of products. Consequently, we cannot guarantee that all products named in this publication will always be available.
- 6. Unless otherwise agreed in individual contracts, all orders are subject to the current version of the "General Terms of Delivery for Products and Services in the Electrical Industry" published by the German Electrical and Electronics Industry Association (ZVEI).
- 7. The trade names EPCOS, EPCOS-Jones, Baoke, CeraDiode, CSSP, MLSC, PhaseCap, PhaseMod, SIFI, SIKOREL, SilverCap, SIMID, SIOV, SIP5D, SIP5K, UltraCap, WindCap are trademarks registered or pending in Europe and in other countries. Further information will be found on the Internet at www.epcos.com/trademarks.