imall

Chipsmall Limited consists of a professional team with an average of over 10 year of expertise in the distribution of electronic components. Based in Hongkong, we have already established firm and mutual-benefit business relationships with customers from, Europe, America and south Asia, supplying obsolete and hard-to-find components to meet their specific needs.

With the principle of "Quality Parts, Customers Priority, Honest Operation, and Considerate Service", our business mainly focus on the distribution of electronic components. Line cards we deal with include Microchip, ALPS, ROHM, Xilinx, Pulse, ON, Everlight and Freescale. Main products comprise IC, Modules, Potentiometer, IC Socket, Relay, Connector. Our parts cover such applications as commercial, industrial, and automotives areas.

We are looking forward to setting up business relationship with you and hope to provide you with the best service and solution. Let us make a better world for our industry!



Contact us

Tel: +86-755-8981 8866 Fax: +86-755-8427 6832 Email & Skype: info@chipsmall.com Web: www.chipsmall.com Address: A1208, Overseas Decoration Building, #122 Zhenhua RD., Futian, Shenzhen, China



Audio ICs

Ground isolation amplifier BA3121 / BA3121F / BA3121N

The BA3121, BA3121F and BA3121N are ground isolation amplifiers developed for use in car audio applications. These ICs efficiently eliminate problems caused by wiring resistance, and remove noise generated by the electrical devices used in automobiles. The capacitance values of the external capacitors required for the ICs are small to allow compact and reliable set design.

ApplicationsCar audio systems

Features

- 1) Large capacitors not required
- High common-mode rejection ratio (57dB typ. at f = 1kHz).
- 3) Low noise ($V_{NO} = 3.5 \mu V rms Typ.$).

- 4) Low distortion (THD = 0.002% Typ.).
- 5) Two channels.

Absolute n	naximum	ratings	(Ta =	25°C)
------------	---------	---------	-------	-------

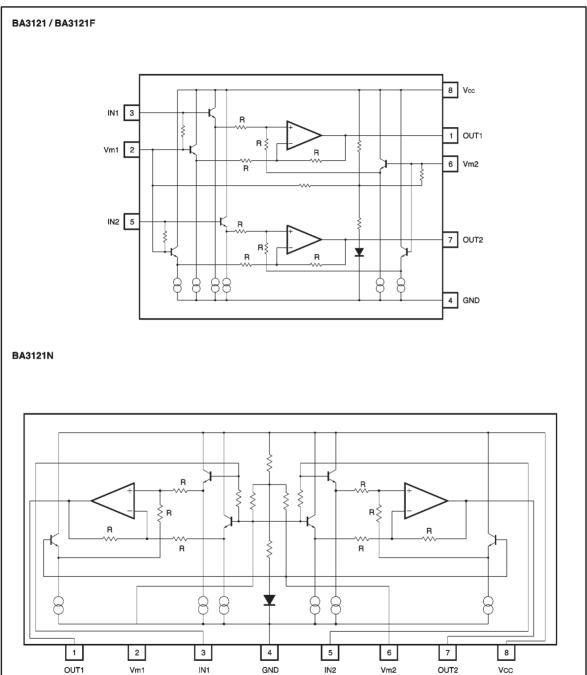
Parameter	Symbol	Limits	Unit
Power supply voltage	Vcc	18	V
		800 (BA3121)*	
Power dissipation	Pd	450 (BA3121F)*	mW
		900 (BA3121N)*	
Operating temperature	Topr	-30~+85	°C
Storage temperature	Tstg	-55~+125	ĉ

* Reduced by 8.0mW (BA3121), 4.5mW (BA3121F), and 9.0mW (BA3121N) for each increase in Ta of 1°C over 25°C.

• Recommended operating conditions (Ta = 25° C)

Parameter	Symbol	Min.	Тур.	Max.	Unit
Power supply voltage	Vcc	4	12	18	V

Block diagrams



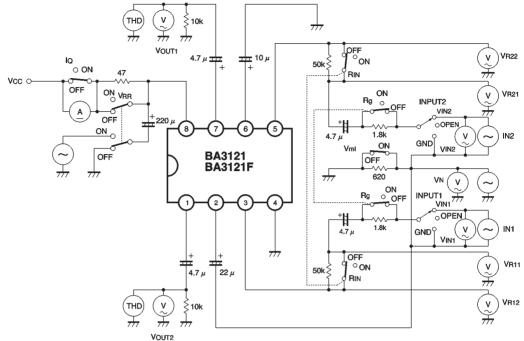
Parameter	Symbol	Min.	Тур.	Max.	Unit	Conditions
Quiescent current	la	5.6	9.0	14.0	mA	VIN=0Vrms
Output noise voltage	V _{NO}	_	3.5	8.0	μ V _{rms}	BPF=20Hz~20kHz
Voltage gain	Gv	-1.5	-0.04	1.5	dB	$V_0 = -10 dBm, R_g = 0 \Omega$
Maximum output voltage	Vом	1.8	2.0	_	Vrms	THD=0.1%, Vcc=8V
Total harmonic distortion	THD	_	0.002	0.02	%	Vo=0.7Vrms
Common-mode rejection ratio	CMRR	41	57	_	dB	
Common-mode voltage	Vсм	2.5	3.75	_	Vrms	Vcc=8V, CMRR=40dB
Ripple rejection ratio	RR	72	80	_	dB	f_{RR}=100Hz, V_{RR}=-10dBm, R_g=0 \Omega
Channel separation	CS	_	82	_	dB	$V_{IN} = -10 dBm$, $R_g = 1.8 k \Omega / OPEN$
Slew rate	SR	_	2.0	_	V/µs	
Input resistance	RIN	44	55	66	kΩ	

•Electrical characteristics (unless otherwise noted, Ta = 25° C, Vcc = 12V, f = 1kHz, Rg = 1.8k Ω)

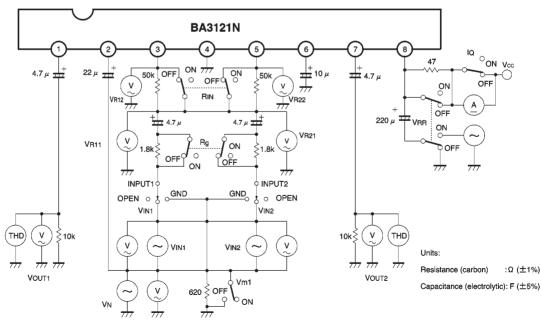
ONot designed for radiation resistance.



Measurement circuits BA3121/BA3121F



BA3121N







Circuit operation

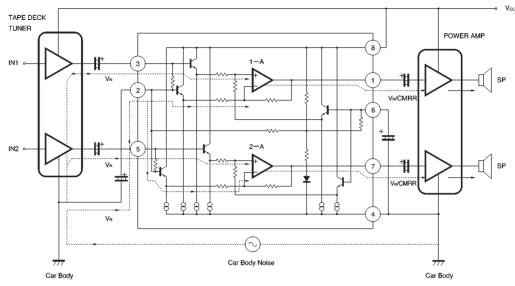


Fig. 3 Flow of noise in car-audio systems

Car-audio systems are earthed to the car body, and for this reason, electrical noise generated by the car electrics can enter the power amplifier input via the chassis, and become audible.

The BA3121 makes use of the common-mode rejection characteristics of an operational amplifier to eliminate this noise. Without the BA3121 noise enters the power amplifier input directly, when used, the CMMR of operational amplifiers 1-A and 2-A eliminates the noise. Principles of noise elimination:

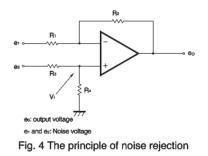
To obtain the output voltage (eo)

$$V_{i} = \frac{R_{4}}{(R_{3} + R_{4})} \bullet e_{2} \qquad (1)$$
$$e_{0} = -\frac{R_{2}}{R_{1}} e_{1} + \frac{R_{1} + R_{2}}{R_{1}} \bullet V_{i} (2)$$

From (1) and (2)

$$e_{0} = -\frac{R_{2}}{R_{1}} e_{1} + \frac{R_{1} + R_{2}}{R_{1}} \cdot \frac{R_{4}}{(R_{3} + R_{4})} \cdot e_{2}$$
$$= -\frac{R_{2}}{R_{1}} \cdot (e_{1} - e_{2}) + \frac{R_{1}R_{4} - R_{2}R_{3}}{R_{1}(R_{3} + R_{4})} \cdot e_{2}$$

Ideally, if $R_1R_4 = R_2R_3$, and $e_1 = e_2$, the noise voltage will become zero. However, due to mismatching between the resistors, difference in the noise voltages (e_1 and e_2), and tolerances in the operational amplifier, a noise voltage does result.



With the BA3121, the elimination level of the noise is expressed as: CMMR = 20log (e_0/e_i) $(e_i = e_1 = e_2)$ Therefore, CMRR \geq 41dB can be guaranteed.

Operation notes

(1) Maintain a ratio of 2: 1 for the values of the capacitors connected to pin 2 (V_{m1}) and pin 6 (V_{m2}) to keep the ripple rejection ratio stable. If this ratio is maintained, the ripple rejection ratio will not vary significantly even if the capacitance values are halved.

(2) If the value of the capacitor connected to pin 2 (V_{m1}) in the example is doubled, the bass-region CMMR will be +6dB, and if it is halved, it will be -6dB (see Fig. 16).



•Application example

BA3121/BA3121F

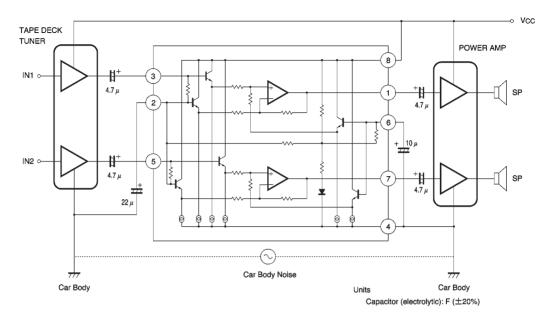


Fig. 5



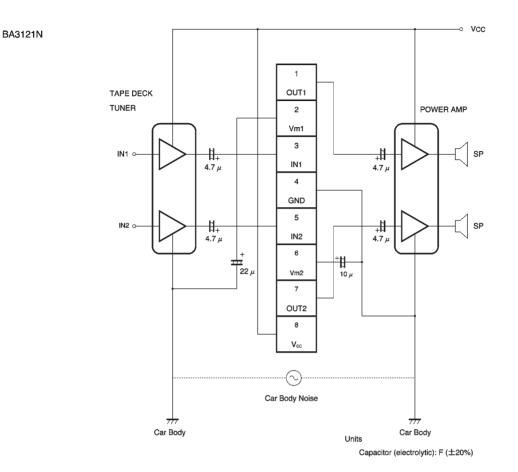
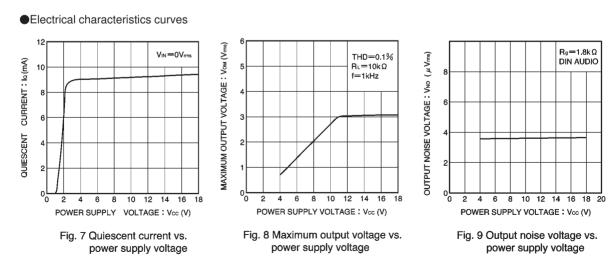
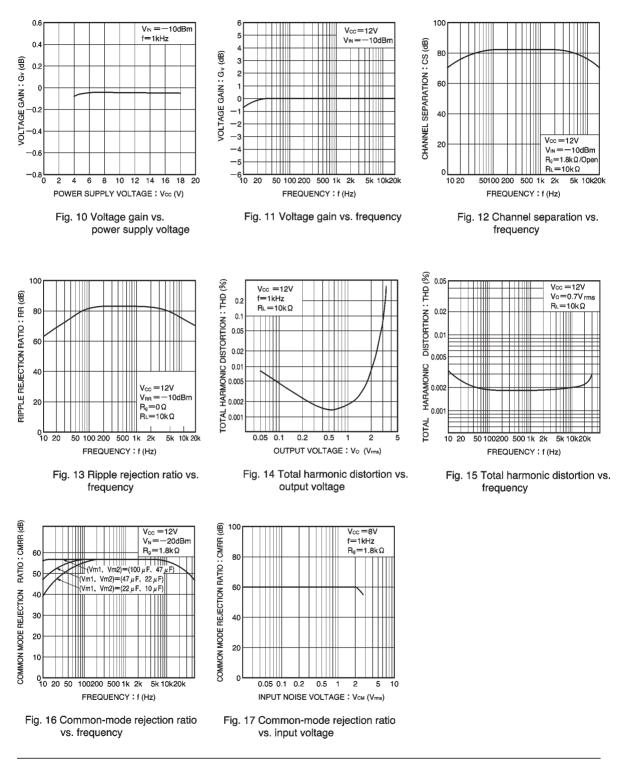


Fig. 6



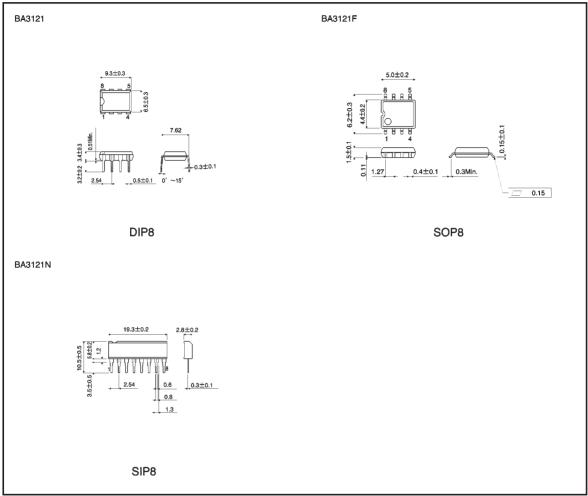
ROHM

BA3121 / BA3121F / BA3121N



ROHM

External dimensions (Units: mm)



MEMO



MEMO



Notes

- No technical content pages of this document may be reproduced in any form or transmitted by any means without prior permission of ROHM CO.,LTD.
- The contents described herein are subject to change without notice. The specifications for the product described in this document are for reference only. Upon actual use, therefore, please request that specifications to be separately delivered.
- Application circuit diagrams and circuit constants contained herein are shown as examples of standard use and operation. Please pay careful attention to the peripheral conditions when designing circuits and deciding upon circuit constants in the set.
- Any data, including, but not limited to application circuit diagrams information, described herein
 are intended only as illustrations of such devices and not as the specifications for such devices. ROHM
 CO.,LTD. disclaims any warranty that any use of such devices shall be free from infringement of any
 third party's intellectual property rights or other proprietary rights, and further, assumes no liability of
 whatsoever nature in the event of any such infringement, or arising from or connected with or related
 to the use of such devices.
- Upon the sale of any such devices, other than for buyer's right to use such devices itself, resell or otherwise dispose of the same, no express or implied right or license to practice or commercially exploit any intellectual property rights or other proprietary rights owned or controlled by
- ROHM CO., LTD. is granted to any such buyer.
- Products listed in this document use silicon as a basic material.
 Products listed in this document are no antiradiation design.

The products listed in this document are designed to be used with ordinary electronic equipment or devices (such as audio visual equipment, office-automation equipment, communications devices, electrical appliances and electronic toys).

Should you intend to use these products with equipment or devices which require an extremely high level of reliability and the malfunction of with would directly endanger human life (such as medical instruments, transportation equipment, aerospace machinery, nuclear-reactor controllers, fuel controllers and other safety devices), please be sure to consult with our sales representative in advance.

About Export Control Order in Japan

Products described herein are the objects of controlled goods in Annex 1 (Item 16) of Export Trade Control Order in Japan.

In case of export from Japan, please confirm if it applies to "objective" criteria or an "informed" (by MITI clause) on the basis of "catch all controls for Non-Proliferation of Weapons of Mass Destruction.