

Chipsmall Limited consists of a professional team with an average of over 10 year of expertise in the distribution of electronic components. Based in Hongkong, we have already established firm and mutual-benefit business relationships with customers from, Europe, America and south Asia, supplying obsolete and hard-to-find components to meet their specific needs.

With the principle of "Quality Parts, Customers Priority, Honest Operation, and Considerate Service", our business mainly focus on the distribution of electronic components. Line cards we deal with include Microchip, ALPS, ROHM, Xilinx, Pulse, ON, Everlight and Freescale. Main products comprise IC, Modules, Potentiometer, IC Socket, Relay, Connector. Our parts cover such applications as commercial, industrial, and automotives areas.

We are looking forward to setting up business relationship with you and hope to provide you with the best service and solution. Let us make a better world for our industry!



Contact us

Tel: +86-755-8981 8866 Fax: +86-755-8427 6832

Email & Skype: info@chipsmall.com Web: www.chipsmall.com

Address: A1208, Overseas Decoration Building, #122 Zhenhua RD., Futian, Shenzhen, China










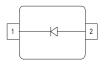
Silicon Variable Capacitance Diode

- For tuning of extended frequency band in VHF TV / VTR tuners
- High capacitance ratio
- Low series inductance
- Low series resistance
- Excellent uniformity and matching due to "in-line" matching assembly procedure
- Pb-free (RoHS compliant) package





BB639C BB659C/-02V



Туре	Package	Configuration	L S(nH)	Marking
BB639C	SOD323	single	1.8	yellow S
BB659C	SCD80	single	0.6	HH
BB659C-02V	SC79	single	0.6	Н

Maximum Ratings at $T_A = 25$ °C, unless otherwise specified

Parameter	Symbol	Value	Unit
Diode reverse voltage	V_{R}	30	V
Peak reverse voltage	V_{RM}	35	
($R \ge 5k\Omega$)			
Forward current	I _F	20	mA
Operating temperature range	T_{op}	-55 1 50	°C
Storage temperature	$T_{ m stg}$	-55 150	



Electrical Characteristics at T_A = 25°C, unless otherwise specified

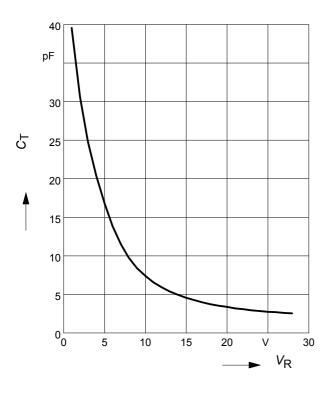
Parameter	Symbol		Values			
		min.	typ.	max.		
DC Characteristics						
Reverse current	I_{R}				nA	
V _R = 30 V		-	-	10		
V_{R} = 30 V, T_{A} = 85 °C		-	-	200		
AC Characteristics						
Diode capacitance	C _T				pF	
$V_{R} = 1 \text{ V}, f = 1 \text{ MHz}$		36.5	39	42		
$V_{R} = 2 \text{ V}, f = 1 \text{ MHz}$		27	30.2	33.2		
$V_{R} = 25 \text{ V}, f = 1 \text{ MHz}$		2.5	2.72	3.05		
V_{R} = 28 V, f = 1 MHz		2.4	2.55	2.75		
Capacitance ratio	C _{T1} /C _{T28}	14.2	15.3	-		
V_{R} = 1 V, V_{R} = 28 V, f = 1 MHz]	
Capacitance ratio	C _{T2} /C _{T25}	9.5	11.1	-		
$V_{R} = 2 \text{ V}, V_{R} = 25 \text{ V}, f = 1 \text{ MHz}$						
Capacitance matching ¹⁾	$\Delta C_{T}/C_{T}$				%	
V_{R} = 1V to 28V, f = 1 MHz, 7 diodes sequence,						
BB639C		-	-	2.5		
V_{R} = 1V to 28V , f = 1 MHz, 4 diodes sequence,						
BB659C/-02V		-	0.3	1		
V_{R} = 1V to 28V, f = 1 MHz, 7 diodes sequence,						
BB659C/-02V		-	0.5	2		
Series resistance	r _S	-	0.6	0.7	Ω	
$V_{R} = 5 \text{ V}, f = 470 \text{ MHz}$						
Series inductance	L _S	_	0.6	_	nH	

¹For details please refer to Application Note 047

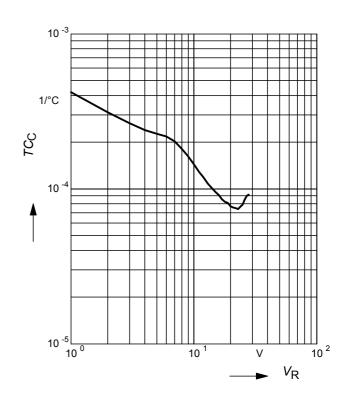


Diode capacitance $C_T = f(V_R)$

f = 1MHz

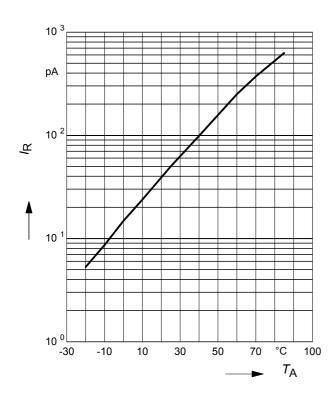


Temperature coefficient of the diode capacitance $T_{Cc} = f(V_R)$



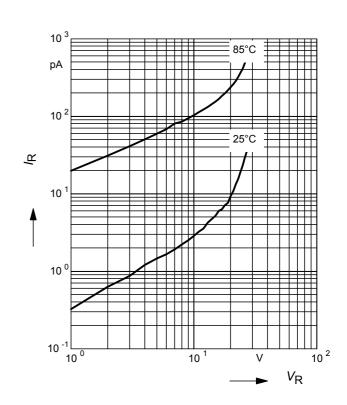
Reverse current $I_R = f(T_A)$

 $V_{R} = 28V$



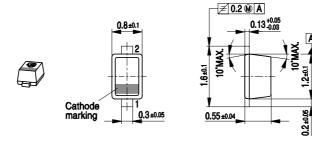
Reverse current $I_R = f(V_R)$

 T_A = Parameter





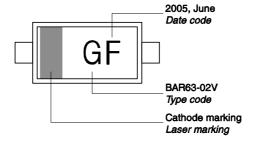
Package Outline



Foot Print



Marking Layout (Example)

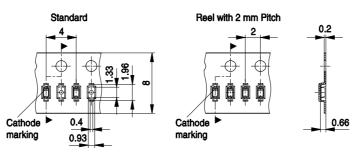


Standard Packing

Reel ø180 mm = 3.000 Pieces/Reel

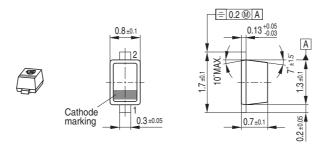
Reel ø180 mm = 8.000 Pieces/Reel (2 mm Pitch)

Reel ø330 mm = 10.000 Pieces/Reel





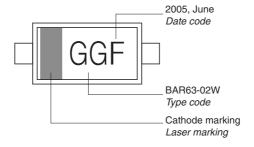
Package Outline



Foot Print



Marking Layout (Example)

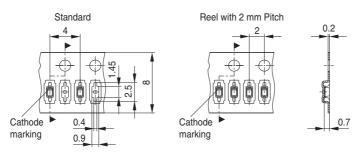


Standard Packing

Reel ø180 mm = 3.000 Pieces/Reel

Reel ø180 mm = 8.000 Pieces/Reel (2 mm Pitch)

Reel ø330 mm = 10.000 Pieces/Reel





Date Code marking for discrete packages with one digit (SCD80, SC79, SC75¹⁾) CES-Code

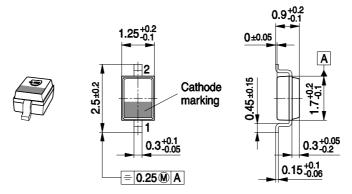
Month	2003	2004	2005	2006	2007	2008	2009	2010	2011	2012	2013	2014
01	а	р	Α	Р	а	р	Α	Р	а	р	Α	Р
02	b	q	В	Q	b	q	В	Q	b	q	В	Q
03	С	r	С	R	С	r	С	R	С	r	С	R
04	d	s	D	S	d	S	D	S	d	s	D	S
05	е	t	Е	Т	Ф	t	Е	T	е	t	Е	Т
06	f	u	F	J	f	u	F	U	f	u	F	U
07	g	٧	G	٧	g	٧	G	٧	g	٧	G	V
08	h	Х	Η	Χ	h	Х	Η	Χ	h	Х	Ι	X
09	j	у	7	Υ	j	у	7	Υ	j	у	7	Υ
10	k	Z	K	Z	k	Z	K	Z	k	Z	K	Z
11	I	2	L	4	I	2	L	4	I	2	L	4
12	n	3	Ν	5	n	3	Ν	5	n	3	Ν	5

¹⁾ New Marking Layout for SC75, implemented at October 2005.

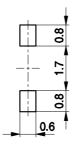
6 2011-06-15



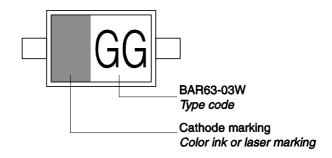
Package Outline



Foot Print

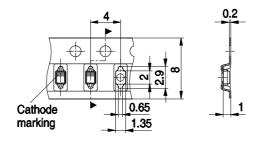


Marking Layout (Example)



Standard Packing

Reel ø180 mm = 3.000 Pieces/Reel Reel ø330 mm = 10.000 Pieces/Reel





Edition 2009-11-16

Published by Infineon Technologies AG 81726 Munich, Germany

© 2009 Infineon Technologies AG All Rights Reserved.

Legal Disclaimer

The information given in this document shall in no event be regarded as a guarantee of conditions or characteristics. With respect to any examples or hints given herein, any typical values stated herein and/or any information regarding the application of the device, Infineon Technologies hereby disclaims any and all warranties and liabilities of any kind, including without limitation, warranties of non-infringement of intellectual property rights of any third party.

Information

For further information on technology, delivery terms and conditions and prices, please contact the nearest Infineon Technologies Office (www.infineon.com).

Warnings

Due to technical requirements, components may contain dangerous substances. For information on the types in question, please contact the nearest Infineon Technologies Office.

Infineon Technologies components may be used in life-support devices or systems only with the express written approval of Infineon Technologies, if a failure of such components can reasonably be expected to cause the failure of that life-support device or system or to affect the safety or effectiveness of that device or system. Life support devices or systems are intended to be implanted in the human body or to support and/or maintain and sustain and/or protect human life. If they fail, it is reasonable to assume that the health of the user or other persons may be endangered.