

Chipsmall Limited consists of a professional team with an average of over 10 year of expertise in the distribution of electronic components. Based in Hongkong, we have already established firm and mutual-benefit business relationships with customers from, Europe, America and south Asia, supplying obsolete and hard-to-find components to meet their specific needs.

With the principle of "Quality Parts, Customers Priority, Honest Operation, and Considerate Service", our business mainly focus on the distribution of electronic components. Line cards we deal with include Microchip, ALPS, ROHM, Xilinx, Pulse, ON, Everlight and Freescale. Main products comprise IC, Modules, Potentiometer, IC Socket, Relay, Connector. Our parts cover such applications as commercial, industrial, and automotives areas.

We are looking forward to setting up business relationship with you and hope to provide you with the best service and solution. Let us make a better world for our industry!



# Contact us

Tel: +86-755-8981 8866 Fax: +86-755-8427 6832

Email & Skype: info@chipsmall.com Web: www.chipsmall.com

Address: A1208, Overseas Decoration Building, #122 Zhenhua RD., Futian, Shenzhen, China









#### Important notice

Dear Customer,

On 7 February 2017 the former NXP Standard Product business became a new company with the tradename **Nexperia**. Nexperia is an industry leading supplier of Discrete, Logic and PowerMOS semiconductors with its focus on the automotive, industrial, computing, consumer and wearable application markets

In data sheets and application notes which still contain NXP or Philips Semiconductors references, use the references to Nexperia, as shown below.

Instead of <a href="http://www.nxp.com">http://www.nxp.com</a>, <a href="http://www.semiconductors.philips.com/">http://www.nxp.com</a>, <a href="http://www.nexperia.com">http://www.nexperia.com</a>, <a href="http://www.nexperia.com">http://www.nexperia.com</a>,

Instead of sales.addresses@www.nxp.com or sales.addresses@www.semiconductors.philips.com, use salesaddresses@nexperia.com (email)

Replace the copyright notice at the bottom of each page or elsewhere in the document, depending on the version, as shown below:

- © NXP N.V. (year). All rights reserved or © Koninklijke Philips Electronics N.V. (year). All rights reserved

Should be replaced with:

- © Nexperia B.V. (year). All rights reserved.

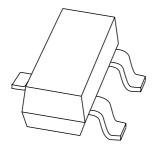
If you have any questions related to the data sheet, please contact our nearest sales office via e-mail or telephone (details via **salesaddresses@nexperia.com**). Thank you for your cooperation and understanding,

Kind regards,

Team Nexperia

# **DISCRETE SEMICONDUCTORS**

# DATA SHEET



# **BCX70 series**NPN general purpose transistors

Product data sheet Supersedes data of 1999 Apr 15 2004 Jan 16



# NPN general purpose transistors

### **BCX70** series

#### **FEATURES**

• Low current (max. 100 mA)

• Low voltage (max. 45 V).

#### **APPLICATIONS**

• General purpose switching and amplification.

#### **DESCRIPTION**

NPN transistor in a SOT23 plastic package. PNP complements: BCX71 series.

#### **MARKING**

TYPE NUMBER	MARKING CODE <sup>(1)</sup>
BCX70G	AG*
BCX70H	AH*
BCX70J	AJ*
BCX70K	AK*

#### Note

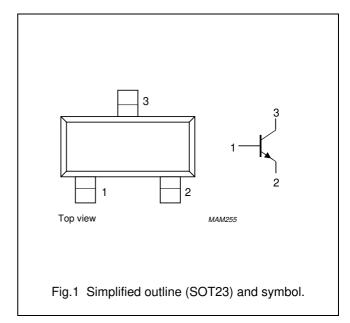
1. \* = p: Made in Hong Kong.

\* = t : Made in Malaysia.

\* = W : Made in China.

#### **PINNING**

PIN	DESCRIPTION
1	base
2	emitter
3	collector



#### **ORDERING INFORMATION**

TYPE	PACKAGE					
NUMBER	NAME	DESCRIPTION	VERSION			
BCX70G	_	plastic surface mounted package; 3 leads	SOT23			
BCX70H						
BCX70J						
BCX70K	]					

# NPN general purpose transistors

BCX70 series

#### **LIMITING VALUES**

In accordance with the Absolute Maximum Rating System (IEC 60134).

SYMBOL	PARAMETER	CONDITIONS	MIN.	MAX.	UNIT
V <sub>CBO</sub>	collector-base voltage	open emitter	_	45	V
V <sub>CEO</sub>	collector-emitter voltage	open base	_	45	V
V <sub>EBO</sub>	emitter-base voltage	open collector	_	5	V
Ic	collector current (DC)		_	100	mA
I <sub>CM</sub>	peak collector current		-	200	mA
I <sub>BM</sub>	peak base current		_	200	mA
P <sub>tot</sub>	total power dissipation	T <sub>amb</sub> ≤ 25 °C	-	250	mW
T <sub>stg</sub>	storage temperature		-65	+150	°C
Tj	junction temperature		_	150	°C
T <sub>amb</sub>	operating ambient temperature		-65	+150	°C

#### THERMAL CHARACTERISTICS

SYMBO	PARAMETER	CONDITIONS	VALUE	UNIT
R <sub>th(j-a)</sub>	thermal resistance from junction to ambient	note 1	500	K/W

#### Note

1. Transistor mounted on an FR4 printed-circuit board.

# NPN general purpose transistors

BCX70 series

#### **CHARACTERISTICS**

 $T_{amb}$  = 25 °C unless otherwise specified.

SYMBOL	PARAMETER	CONDITIONS	MIN.	TYP.	MAX.	UNIT
I <sub>CBO</sub>	collector cut-off current	I <sub>E</sub> = 0; V <sub>CB</sub> = 45 V	_	Ī-	20	nA
		I <sub>E</sub> = 0; V <sub>CB</sub> = 45 V; T <sub>amb</sub> = 150 °C	_	Ī-	20	μΑ
I <sub>EBO</sub>	emitter cut-off current	I <sub>C</sub> = 0; V <sub>EB</sub> = 4 V	_	Ī-	20	nA
h <sub>FE</sub>	DC current gain	$I_C = 10 \mu A; V_{CE} = 5 V$				
	BCX70G		_	_	_	
	BCX70H		40	_	_	
	BCX70J		30	_	_	
	BCX70K		100	_	_	
	DC current gain	$I_C = 2 \text{ mA}; V_{CE} = 5 \text{ V}$				
	BCX70G		120	_	220	
	BCX70H		180	_	310	
	BCX70J		250	_	460	
	BCX70K		380	_	630	
	DC current gain	I <sub>C</sub> = 50 mA; V <sub>CE</sub> = 1 V				
	BCX70G		50	_	_	
	BCX70H		70	_	_	
	BCX70J		90	_	_	
	BCX70K		100	_	_	
V <sub>CEsat</sub>	collector-emitter saturation	$I_C = 10 \text{ mA}; I_B = 0.25 \text{ mA}$	50	Ī-	350	mV
	voltage	I <sub>C</sub> = 50 mA; I <sub>B</sub> = 1.25 mA	100	_	550	mV
V <sub>BEsat</sub>	base-emitter saturation voltage	I <sub>C</sub> = 10 mA; I <sub>B</sub> = 0.25 mA	600	-	850	mV
		I <sub>C</sub> = 50 mA; I <sub>B</sub> = 1.25 mA	700	_	1050	mV
V <sub>BE</sub>	base-emitter voltage	$I_C = 10 \mu A; V_{CE} = 5 V$	_	520	_	mV
		I <sub>C</sub> = 2 mA; V <sub>CE</sub> = 5 V	550	650	750	mV
		I <sub>C</sub> = 50 mA; V <sub>CE</sub> = 1 V	_	780	_	mV
C <sub>c</sub>	collector capacitance	I <sub>E</sub> = i <sub>e</sub> = 0; V <sub>CB</sub> = 10 V; f = 1 MHz	_	1.7	_	pF
C <sub>e</sub>	emitter capacitance	$I_C = I_c = 0$ ; $V_{EB} = 0.5 \text{ V}$ ; $f = 1 \text{ MHz}$	_	11	_	pF
f <sub>T</sub>	transition frequency	$I_C = 10 \text{ mA}$ ; $V_{CE} = 5 \text{ V}$ ; $f = 100 \text{ MHz}$ ; note 1	100	250	_	MHz
F	noise figure	$I_{C}$ = 200 $\mu$ A; $V_{CE}$ = 5 V; $R_{S}$ = 2 $k\Omega$ ; $f$ = 1 kHz; $B$ = 200 Hz	_	2	6	dB

#### Note

1. Pulse test:  $t_p \le 300~\mu s;~\delta \le 0.02.$ 

2004 Jan 16

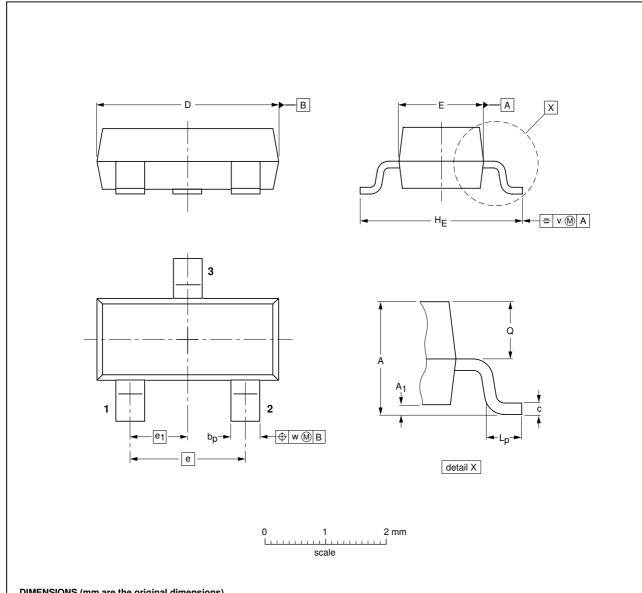
# NPN general purpose transistors

# BCX70 series

#### **PACKAGE OUTLINE**



SOT23



UNIT	Α	A <sub>1</sub> max.	bp	С	D	E	е	e <sub>1</sub>	HE	Lp	Q	v	w
mm	1.1 0.9	0.1	0.48 0.38	0.15 0.09	3.0 2.8	1.4 1.2	1.9	0.95	2.5 2.1	0.45 0.15	0.55 0.45	0.2	0.1

OUTLINE		REFER	EUROPEAN	ISSUE DATE		
VERSION	IEC	JEDEC	JEITA		PROJECTION	ISSUE DATE
SOT23		TO-236AB				<del>-04-11-04-</del> 06-03-16

## NPN general purpose transistors

BCX70 series

#### **DATA SHEET STATUS**

DOCUMENT STATUS(1)	PRODUCT STATUS <sup>(2)</sup>	DEFINITION
Objective data sheet	Development	This document contains data from the objective specification for product development.
Preliminary data sheet	Qualification	This document contains data from the preliminary specification.
Product data sheet	Production	This document contains the product specification.

#### **Notes**

- 1. Please consult the most recently issued document before initiating or completing a design.
- 2. The product status of device(s) described in this document may have changed since this document was published and may differ in case of multiple devices. The latest product status information is available on the Internet at URL http://www.nxp.com.

#### **DISCLAIMERS**

**General** — Information in this document is believed to be accurate and reliable. However, NXP Semiconductors does not give any representations or warranties, expressed or implied, as to the accuracy or completeness of such information and shall have no liability for the consequences of use of such information.

Right to make changes — NXP Semiconductors reserves the right to make changes to information published in this document, including without limitation specifications and product descriptions, at any time and without notice. This document supersedes and replaces all information supplied prior to the publication hereof.

Suitability for use — NXP Semiconductors products are not designed, authorized or warranted to be suitable for use in medical, military, aircraft, space or life support equipment, nor in applications where failure or malfunction of an NXP Semiconductors product can reasonably be expected to result in personal injury, death or severe property or environmental damage. NXP Semiconductors accepts no liability for inclusion and/or use of NXP Semiconductors products in such equipment or applications and therefore such inclusion and/or use is at the customer's own risk.

**Applications** — Applications that are described herein for any of these products are for illustrative purposes only. NXP Semiconductors makes no representation or warranty that such applications will be suitable for the specified use without further testing or modification.

Limiting values — Stress above one or more limiting values (as defined in the Absolute Maximum Ratings System of IEC 60134) may cause permanent damage to the device. Limiting values are stress ratings only and operation of the device at these or any other conditions

above those given in the Characteristics sections of this document is not implied. Exposure to limiting values for extended periods may affect device reliability.

Terms and conditions of sale — NXP Semiconductors products are sold subject to the general terms and conditions of commercial sale, as published at http://www.nxp.com/profile/terms, including those pertaining to warranty, intellectual property rights infringement and limitation of liability, unless explicitly otherwise agreed to in writing by NXP Semiconductors. In case of any inconsistency or conflict between information in this document and such terms and conditions, the latter will prevail.

No offer to sell or license — Nothing in this document may be interpreted or construed as an offer to sell products that is open for acceptance or the grant, conveyance or implication of any license under any copyrights, patents or other industrial or intellectual property rights.

**Export control** — This document as well as the item(s) described herein may be subject to export control regulations. Export might require a prior authorization from national authorities.

**Quick reference data** — The Quick reference data is an extract of the product data given in the Limiting values and Characteristics sections of this document, and as such is not complete, exhaustive or legally binding.

# **NXP Semiconductors**

#### **Customer notification**

This data sheet was changed to reflect the new company name NXP Semiconductors, including new legal definitions and disclaimers. No changes were made to the technical content, except for package outline drawings which were updated to the latest version.

#### **Contact information**

For additional information please visit: http://www.nxp.com

For sales offices addresses send e-mail to: salesaddresses@nxp.com

© NXP B.V. 2009

All rights are reserved. Reproduction in whole or in part is prohibited without the prior written consent of the copyright owner.

The information presented in this document does not form part of any quotation or contract, is believed to be accurate and reliable and may be changed without notice. No liability will be accepted by the publisher for any consequence of its use. Publication thereof does not convey nor imply any license under patent- or other industrial or intellectual property rights.

Printed in The Netherlands R75/04/pp7 Date of release: 2004 Jan 16 Document order number: 9397 750 12408

