

Chipsmall Limited consists of a professional team with an average of over 10 year of expertise in the distribution of electronic components. Based in Hongkong, we have already established firm and mutual-benefit business relationships with customers from, Europe, America and south Asia, supplying obsolete and hard-to-find components to meet their specific needs.

With the principle of "Quality Parts, Customers Priority, Honest Operation, and Considerate Service", our business mainly focus on the distribution of electronic components. Line cards we deal with include Microchip, ALPS, ROHM, Xilinx, Pulse, ON, Everlight and Freescale. Main products comprise IC, Modules, Potentiometer, IC Socket, Relay, Connector. Our parts cover such applications as commercial, industrial, and automotives areas.

We are looking forward to setting up business relationship with you and hope to provide you with the best service and solution. Let us make a better world for our industry!



# Contact us

Tel: +86-755-8981 8866 Fax: +86-755-8427 6832

Email & Skype: info@chipsmall.com Web: www.chipsmall.com

Address: A1208, Overseas Decoration Building, #122 Zhenhua RD., Futian, Shenzhen, China







# **Disconnect Switch Fusible, 200-800A, 600V**

# FD200 through FD800







FD200J3

FD400J3

FD600J3, FD800L3

Catalog Symbols\*: FD200J3, FD400J3, FD600J3,

FD800L3

**Ampere Rating:** 200, 400, 600, 800 Amperes

**Voltage Rating:** 600 Volts **Agency Approvals:** 

UL Listed, Guide WPZX, File E155130

CSA Certified, File 58077M9

IEC 947-1

#### **General Information:**

Bussmann fused disconnect switches are UL 98/CSA 22.2 No. 4 devices. This makes them suitable for use on service equipment, panel boards, switchboards, industrial control equipment, motor control centers, etc.

\*Catalog symbol is for switch only. Handles and shafts are ordered separately.

	Fuse		Maximum	num Horsepower Rating			
	Type	200V	208V	240V	480V	600V	
FD200J3	J†	50	50	60	125	150	
FD400J3	J†	100	125	125	250	350	
FD600J3	J†	150	150	200	400	500	
FD800L3	L	200	200	250	500	600	

†Class J fuses are standard. For 600V, Class T fuses, see table below.

#### Class T Adapters

200A	BDTA2	
400A	BDTA4	
600A	BDTA6	

(50-1000 VAC, 75-1500 VDC). Refer to BIF document #8002 or contact Bussmann Application Engineering at 314-527-1270 for more information.

C€CE logo denotes compliance with European Union Low Voltage Directive

# Components: Handles

Style	NEMA Type	Color	Grip Length (Inches)	Marking	Padlock- able	Defeat- able	Catalog Number
200A (□ 0.47" x 0.47")							
Pistol	1, 3R, 12	Blk	4.72	Off/On	Yes	Yes	BDH53
200-800A (□ 0.47" x 0.47")							
Pistol	1, 3R, 12	Blk	5.71	Off/On	Yes	Yes	BDH16
Pistol	1, 3R, 4, 4X, 12	Blk	5.71	Off/On	Yes	No	BDH35

#### Terminal Lug Kits - Kit Includes 6 Lugs

Amp Rating	Wire Size	Wire Type K	it Catalog Number
200 400	#6 - 300 kcmil #2 - 600 kcmil	Cu/Al Cu/Al	BDTL25 BDTL26
600 & 800	(2) #2 - 600 kemil	Cu/Al	BDTL27

#### **S**hafts

Mounting Depth**	Shaft Length	Catalog Number
	200 - 400 Amps (□ 0.47" x	0.47)
7.87 - 12.20	8.66	BDS220
9.05 - 13.38	9.84	BDS250
10.22 - 14.54	11.00	BDS280
12.0 - 16.32	12.78	BDS325
14.78 - 19.10	15.56	BDS395
17.53 - 21.85	18.31	BDS465
20.28 - 24.62	21.06	BDS535
	600 - 800 Amps (□ 0.47" x	0.47′)
10.04 - 12.83	9.84	BDS250
11.20 - 14.00	11.00	BDS280
12.98 - 15.77	12.78	BDS325
15.76 - 18.55	15.56	BDS395
18.51 - 21.30	18.31	BDS465
21.06 - 24.08	21.06	BDS535

<sup>\*\*</sup>Mounting depth is the distance from the outside of door to the disconnect switch mounting plate. Shaft can be cut to desired length.

#### **Accessories:**

#### Fuse Covers and Terminal Shrouds (line-side)

	Switch Typ	е	Fuse Covers	Terminal Shrouds
Amp Rating	Fuse Type	Voltage	Catalog Number	Catalog Number
200	J or T	600V	BFDC200‡	BDTSF2
400	J	600V	BFDC400‡	BDTSF4
600, 800	J or L	600V	BFDC600‡	BDTSF6

‡Fuse covers come standard on 200-800 amp switches.

#### **Auxiliary Contacts - F200 through F800**

Switch	Aux. Contact	Voltage	1 N.O. & 1 N.C.	2 N.O. & 2 N.C.
Amp Rating	Amp Rating		Catalog Number	Catalog Number
200-800	10	600	BDAUX1	BDAUX2

The only controlled copy of this BIF document is the electronic read-only version located on the Bussmann Network Drive. All other copies of this document are by definition uncontrolled. This bulletin is intended to clearly present comprehensive product data and provide technical information that will help the end user with design applications. Bussmann reserves the right, without notice, to change design or construction of any products and to discontinue or limit distribution of any products. Bussmann also reserves the right to change or update, without notice, any technical information contained in this bulletin. Once a product has been selected, it should be tested by the user in all possible applications.



SB98107 Rev. A

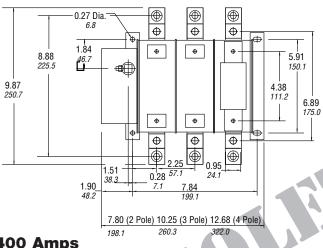
# **Disconnect Switch** Fusible, 200-800A, 600V

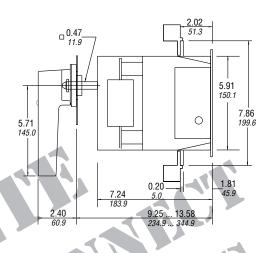
## FD200 through **FD800**

#### **Dimensional Data**

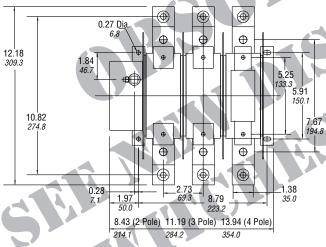
00.00 Inches 00.0 Millimeters

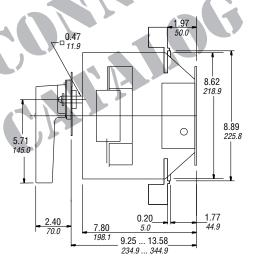
### **200 Amps**





### **400 Amps**





## 600 & 800 Amps

