

Chipsmall Limited consists of a professional team with an average of over 10 year of expertise in the distribution of electronic components. Based in Hongkong, we have already established firm and mutual-benefit business relationships with customers from, Europe, America and south Asia, supplying obsolete and hard-to-find components to meet their specific needs.

With the principle of "Quality Parts, Customers Priority, Honest Operation, and Considerate Service", our business mainly focus on the distribution of electronic components. Line cards we deal with include Microchip, ALPS, ROHM, Xilinx, Pulse, ON, Everlight and Freescale. Main products comprise IC, Modules, Potentiometer, IC Socket, Relay, Connector. Our parts cover such applications as commercial, industrial, and automotives areas.

We are looking forward to setting up business relationship with you and hope to provide you with the best service and solution. Let us make a better world for our industry!



# Contact us

Tel: +86-755-8981 8866 Fax: +86-755-8427 6832

Email & Skype: info@chipsmall.com Web: www.chipsmall.com

Address: A1208, Overseas Decoration Building, #122 Zhenhua RD., Futian, Shenzhen, China









# 5 x 15mm Time-Delay Glass Tube Fuses C519 Series

## **Description**


- · Time-delay
- 5 x 15mm physical size
- Nickel-plated brass endcap construction
- UL Listed product meets standard UL 248-14

Electrical Characteristics						
Rated Current	Amp Rating	Opening Time				
125mA - 250mA	135%	60 minutes max.				
	200%	3 seconds min.				
	200 /6	120 seconds max.				
350mA	100%	4 hours min.				
	470mA	30 minutes max.				
	600mA	90 seconds max.				
	2A	2 seconds max.				
	6A	500 milliseconds max.				
375mA - 5A	135%	60 minutes max.				
	200%	3 seconds min.				
	200/0	120 seconds max.				

# **Agency Information**

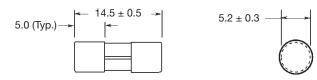
- UL Listed Card: C519 125mA-250mA and 375mA-3A (Guide JDYX, File E19180)
- UL Recognized Card: C519 350mA, and 3.5A-7A (Guide JDYX2, File E19180)
- CSA Certification Card: C519 125mA-250mA and 375mA-3A (Class 1422-01, File 53787)





#### **Dimensions - mm**

Drawing Not to Scale



### **Ordering**

Specify product code

 Insert packaging code prefix before part number. E.g. BK(BK1)/C519-2-R

Specifications								
	Voltage		errupting R	ating	Typical DC Cold	Typical	Max.	
Part Number	Rating		ted Voltage		Resistance*	Melting I <sup>2</sup> t**	Voltage	
	Vac	600Vac	250Vac	125Vac	$(\Omega)$	DC	Drop (mV)***	
C519-125-R	250	-	35	10,000	4.72	0.101	770	
C519-250-R	250	-	35	10,000	1.32	0.467	430	
C519-350-R	250	25	35	10,000	1.04	1.169	530	
C519-375-R	250	-	35	10,000	0.81	1.531	470	
C519-500-R	250	-	35	10,000	0.54	2.280	440	
C519-600-R	250	-	35	10,000	0.38	6.982	350	
C519-750-R	250	-	35	10,000	0.26	9.162	310	
C519-1-R	250	-	35	10,000	0.14	14.289	230	
C519-1.25-R	250	-	100	10,000	0.13	22.961	220	
C519-1.5-R	250	-	100	10,000	0.10	31.989	240	
C519-1.6-R	250	-	100	10,000	0.09	31.156	200	
C519-2-R	250	-	100	10,000	0.059	60.256	170	
C519-2.25-R	250	-	100	10,000	0.057	97.724	180	
C519-2.5-R	250	-	100	10,000	0.046	78.163	190	
C519-3-R	250	-	100	10,000	0.035	80.426	150	
C519-3.5-R	125	-	-	400	0.028	149.279	130	
C519-4-R	125	-	-	400	0.023	233.346	130	
C519-5-R	125	-	-	400	0.019	354.813	150	

<sup>\*</sup> DC Cold Resistance (Measured at <10% of rated current)

**COOPER** Bussmann

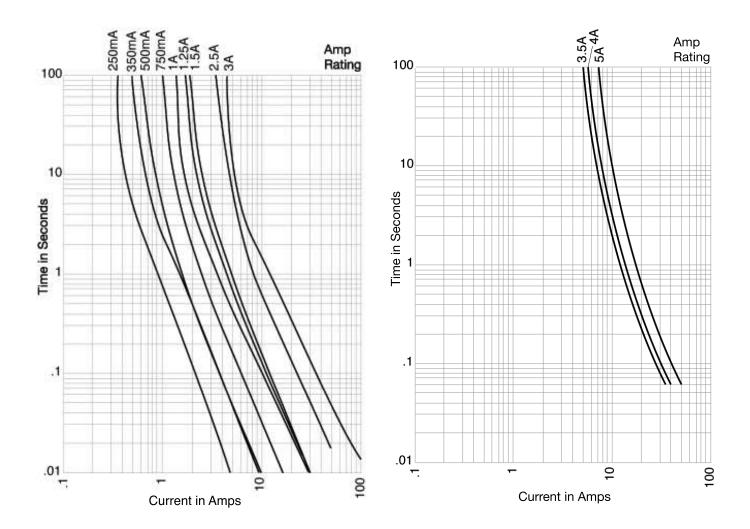
Data Sheet 2007

0909 BU-SB09719 Page 1 of 2

<sup>\*\*</sup> Typical Melting I²t (A²Sec) (Typical I²t at 10 times rated current)

<sup>\*\*\*</sup>Typical Voltage Drop (Voltage drop was measured at 25°C±3°C ambient temperature at rated current)

### **Time-Current Curve**



Packaging Code				
Packaging Code Prefix Description				
BK	100 fuses packed into a cardboard carton			
BK1	1,000 fuses packed into a cardboard carton			

The only controlled copy of this Data Sheet is the electronic read-only version located on the Cooper Bussmann Network Drive. All other copies of this document are by definition uncontrolled. This bulletin is intended to clearly present comprehensive product data and provide technical information that will help the end user with design applications. Cooper Bussmann reserves the right, without notice, to change design or construction of any products and to discontinue or limit distribution of any products. Cooper Bussmann also reserves the right to change or update, without notice, any technical information contained in this bulletin. Once a product has been selected, it should be tested by the user in all possible applications.

Life Support Policy: Cooper Bussmann does not authorize the use of any of its products for use in life support devices or systems without the express written approval of an officer of the Company. Life support systems are devices which support or sustain life, and whose failure to perform, when properly used in accordance with instructions for use provided in the labeling, can be reasonably expected to result in significant injury to the user.

© 2009 Cooper Bussmann St. Louis, MO 63178 www.cooperbussmann.com







Data Sheet 2007



0909 BU-SB09719 Page 2 of 2