# imall

Chipsmall Limited consists of a professional team with an average of over 10 year of expertise in the distribution of electronic components. Based in Hongkong, we have already established firm and mutual-benefit business relationships with customers from, Europe, America and south Asia, supplying obsolete and hard-to-find components to meet their specific needs.

With the principle of "Quality Parts, Customers Priority, Honest Operation, and Considerate Service", our business mainly focus on the distribution of electronic components. Line cards we deal with include Microchip, ALPS, ROHM, Xilinx, Pulse, ON, Everlight and Freescale. Main products comprise IC, Modules, Potentiometer, IC Socket, Relay, Connector. Our parts cover such applications as commercial, industrial, and automotives areas.

We are looking forward to setting up business relationship with you and hope to provide you with the best service and solution. Let us make a better world for our industry!



# Contact us

Tel: +86-755-8981 8866 Fax: +86-755-8427 6832 Email & Skype: info@chipsmall.com Web: www.chipsmall.com Address: A1208, Overseas Decoration Building, #122 Zhenhua RD., Futian, Shenzhen, China







### Features

- RoHS lead-free solder and lead-solder-exempted products are available
- Industry-standard 3" x 5" footprint
- · Main output remote sense
- · CE marked to Low Voltage Directive
- Compliance to EN61000-4-2/-3/-4/-5/-6/-8

# Description

The BLP55 Series' economical and compact construction provides single or three-output ac-dc power conversion to meet the requirements of networking and data communications systems, as well as commercial and industrial configurations.

The BLP55 is rated for convection, as well as forced-air cooling. Full output power is available with external forced-air cooling. Other features include main-output remote sense and an internal EMI filter.

#### Single Output Model Selection

MODEL	NOMINAL OUTPUT	MIN-MAXIMUM OUTPUT	MIN-MAXIMUM OUTPUT	PEAK OUTPUT	TOTAL	RIPPLE & NOISE
	VOLTAGE (VDC)	CURRENT, CONVECTION	CURRENT <sup>1</sup>	CURRENT <sup>2</sup>	REGULATION % <sup>3</sup>	%р-р <sup>4</sup>
BLP55-1005	5V	0 to 8A	0 to 11A	12A	±2	1
BLP55-1012	12V	0 to 3.3A	0 to 4.5A	5A	±2	1
BLP55-1024	24V	0 to 1.6A	0 to 2.3A	2.5A	±2	1

# **Triple Output Model Selection**

MODEL	NOMINAL OUTPUT	MIN-MAXIMUM OUTPUT	MIN-MAXIMUM OUTPUT	PEAK OUTPUT	TOTAL	RIPPLE & NOISE
	VOLTAGE (VDC)	CURRENT, CONVECTION	CURRENT <sup>1</sup>	CURRENT <sup>2</sup>	REGULATION % <sup>3</sup>	% <b>р-р</b> <sup>4</sup>
	+5V	0.4 to 4A	0.5 to 5A	7A	±2	1
SLP55-3000	+12V	0.2 to 2A	0.2 to 2.5A	4A	±5	1
	-12V	0.0 to 0.5A	0.0 to 0.7A	1	±5	1
	+3.3V	0.5 to 4A	0.5 to 5A	7A	±2.5	1
LP55-3300	+5V	0.0 to 2A	0.0 to 2.5A	4A	±2.5	1
	+12V	0.0 to 0.5A	0.0 to 0.7A	1A	±5	1

NOTES: <sup>1</sup> 10 CFM or 150 LFM (average measurement of six equally-distanced points through a 3.5" x 1.6" cross-sectional area) with power supply mounted on 0.25" standoffs. Recommended airflow direction is from the AC side to the DC side.

<sup>2</sup> Peak current duration for less than 30 Sec with a maximum duty cycle of 10%.

<sup>3</sup> At 25 °C ambient including voltage set point tolerance, line, and load regulation.

<sup>4</sup> Maximum peak-to-peak noise expressed as a percentage of output voltage, 20 MHz bandwidth, and bypass capacitors of 10 µF and 0.1 µF.

#### Ordering Information:

OPTIONS	SUFFIXES TO ADD TO PART NUMBER
RoHS lead solder exempt	No RoHS character required.
RoHS compliant for all 6 substances	Add "G" as the last character of the part number.



# **Input Specifications**

PARAMETER	CONDITIONS/DESCRIPTION		MIN	NOM	MAX	UNITS
Input Voltage - AC	Single-phase continuous input range.		85	100-250	264	VAC
Input Voltage - DC	Consult factory.					
Input Frequency	AC input.		47	50/60	63	Hz
Input Current	At 115 VAC input.			1		Arms
Inrush Surge Current	Internally limited.	Vin = 115 VAC, Max Power, 25 °C.		18		Арк
	Internally limited.	Vin = 230VAC, Max Power, 25 °C.		36		Арк
Input Fuse	Internally located AC input line fuse rated	at F, 250 V, 3.15 A.				
Efficiency	At Max Power, -3300 60% nominal.			70		%

# **Output Specifications**

PARAMETER	CONDITIONS/DESCRIPTION		MIN	NOM	MAX	UNITS
Output Power	With convection cooling (-3300 25 W). With forced-air cooling (-3300 41 W).	See Model Selection Table See Model Selection Table			40 55	Watts
Output DC Adjustability:	Adjustability of Vo1 (Vo2/Vo3 are not adjustab	lle).	-5%, +10%			Of Nom
Overshoot					5	%
Load Transient	Vo1, Vo2, or Vo3 deviation due to a 50 to 100 at a rate of 1A/µs.	% load change			±3	%
Turn-On Time from AC ON	Time required for output voltage to reach with of AC input.	in regulation after initial application			1.5	Sec
Turn-On Delay	Time required for output voltage to rise from	10% to 90%.			20	ms
Hold-Up Time	At 40 W, 115 VAC			20		ms
Remote Sense	Total compensation for cable losses on Vo1. (Remote Sense is not available for Vo2 or Vo3	3)			500	mV

# **Interface Signals and Internal Protection**

PARAMETER	CONDITIONS/DESCRIPTION		MIN	NOM	MAX	UNITS
Overvoltage Protection	Main output.	3.3V:	3.8		4.5	
, and the second s		5V:	5.7		6.8	
		12V:	13.8		16.2	V
		24V:	27.6		32.4	
		48V:	52.8		56.4	
Short Circuit Protection	Fully-protected against output short circuit.					



# Safety, Regulatory, and EMI Specifications

PARAMETER	CONDITIONS/DESCRIPTION		MIN	NOM	MAX	UNITS
Agency Approvals	UL60950-1/CSA 22.2 No. 609	950-1-03.				
	EN 60950-1/IEC 60950-1.					
	CB Approval.					
	CE Mark for LVD.					
Ground Continuity					40	Α
Dielectric Withstand Voltage	Input-to-Ground (Basic).		1500			VAC
			2121			VDC
	Input-to-Ouput (Reinforced).	The primary to secondary test is not performed	3000			VAC
		on completed assemblies.	4242			VDC
	Output-to-Ground (Functional	I).	500			VDC
Electromagnetic Interference	FCC Part 15.	Conducted:	В			Class
-	CISPR 22 and CISPR 11.	Conducted:	В			01855
ESD	Per EN61000-4-2, level 3.					
Flicker	Per EN61000-3-3.					
Radiated Susceptibility	Per EN61000-4-3, level 3.			3		V/m
EFT/Burst	Per EN61000-4-4, level 3.		1			kV
Input Transient Protection	Per EN61000-4-5, class 3.	Line-to-Line:	1			kV
		Line-to-Ground:	2			κv
RF Immunity	Per EN61000-4-6, level 3.			3		V/m
Magnetic Fields	Per EN61000-4-8.			1		A/m
Leakage Current	Per EN60950.	BLP55-1XXX At 264 VAC:			0.48	mA
		BLP55-3XXX AT 264 VAC:			0.72	IIIA

# **Environmental Specifications**

PARAMETER	CONDITIONS/DESCRIPTION	MIN	NOM	MAX	UNITS
Altitude	Operating.			10k	ASL Ft.
	Non-Operating.			50k	ASL Ft.
Operating Temperature	0 °C to 70 °C with linear derating to 50% above 50 °C. Unit will start up at 0 25 -20 °C but will not meet all published specifications.		70	°C	
Storage Temperature		-40		85	°C
Forced-Air Cooling	Forced-air cooling of 150 LFM at 10 CFM is required for full output power. <sup>1</sup> (See Model Selection Table).				
Convection Cooling	When unit is mounted horizontally with free-air convection. (See Model Selection Table).			40	W
Temperature Coefficient	0 °C to 70 °C (after 15-minute warm-up).		±0.02		%/°C
Relative Humidity	Non-Condensing.	5		95	%RH
Shock	Operating: half-sine 11 ±3ms, 3 axis.			15	G
	Non-operating: half-sine 11±3ms, 3 axis.			40	u
Vibration	Operating: Random vibration, 5-500 Hz (10 minutes each axis).			2.4	Grms
	Non-operating: Random vibration, 5-500 Hz (10 minutes each axis).			6.0	Grms

NOTES: 1 10 CFM or 150 LFM (average measurement of six equally-distanced points through a 3.5" x 1.6" cross-sectional area) with power supply mounted on 0.25" standoffs. Recommended airflow direction is from the AC side to the DC side.



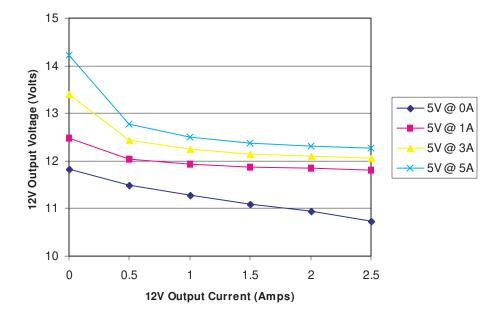
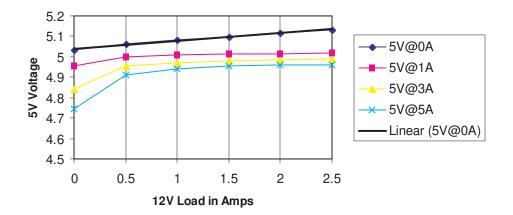


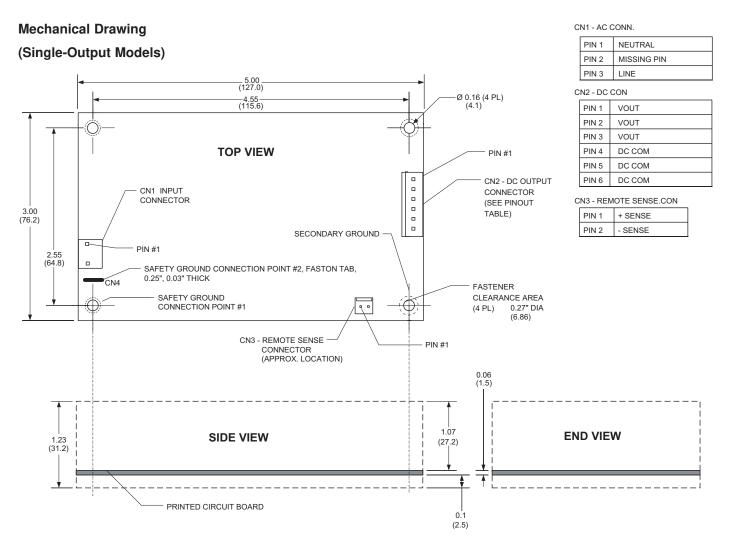
Figure 1. BLP55-3000 Typical Quasi-Regulation Performance for +12V Output

Figure 2. BLP55-3000 5V Output Voltage vs. 12V load





Overall Size: 3.00" x 5.00" x 1.23" (76.2mm x 127.0mm x 31.2mm) Weight: 0.51 lb (0.23 kg)



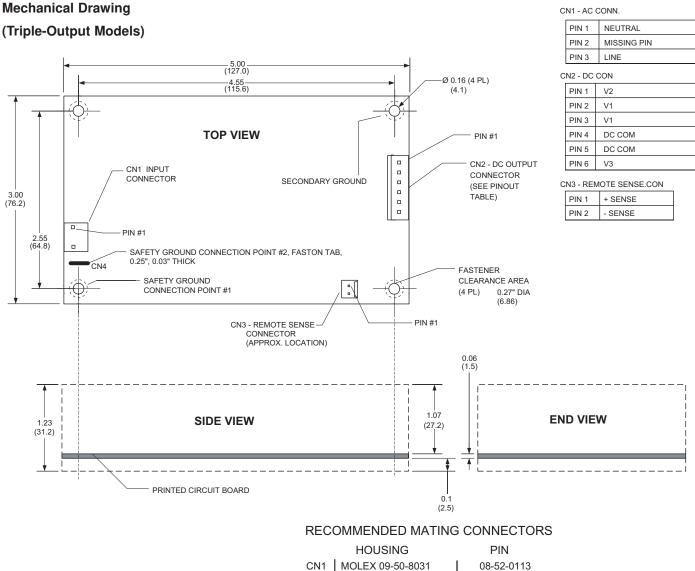
## RECOMMENDED MATING CONNECTORS

	HOUSING	PIN
CN1	MOLEX 09-50-8031	08-52-0113
	LEOCO 3940S030000	3983TCB0000
CN2	MOLEX 09-50-8061	08-52-0113
	LEOCO 3940S060000	3983TCB0000
CN3	MOLEX 22-01-3027	08-52-0113
	LEOCO 2530S020000	2533TPB0000

NOTE: This is an outline drawing only. The detailed location of components is not shown.



# Overall Size: 3.00" x 5.00" x 1.23" (76.2mm x 127.0mm x 31.2mm) Weight: 0.51 lb (0.23 kg)



CN1	MOLEX 09-50-8031	08-52-0113
	LEOCO 3940S030000	3983TCB0000
CN2	MOLEX 09-50-8061	08-52-0113
	LEOCO 3940S060000	3983TCB0000
CN3	MOLEX 22-01-3027	08-52-0113
	LEOCO 2530S020000	2533TPB0000

NOTE: This is an outline drawing only. The detailed location of components is not shown.

NUCLEAR AND MEDICAL APPLICATIONS - Power-One products are not designed, intended for use in, or authorized for use as critical components in life support systems, equipment used in hazardous environments, or nuclear control systems without the express written consent of the respective divisional president of Power-One, Inc.

TECHNICAL REVISIONS - The appearance of products, including safety agency certifications pictured on labels, may change depending on the date manufactured. Specifications are subject to change without notice.