imall

Chipsmall Limited consists of a professional team with an average of over 10 year of expertise in the distribution of electronic components. Based in Hongkong, we have already established firm and mutual-benefit business relationships with customers from, Europe, America and south Asia, supplying obsolete and hard-to-find components to meet their specific needs.

With the principle of "Quality Parts, Customers Priority, Honest Operation, and Considerate Service", our business mainly focus on the distribution of electronic components. Line cards we deal with include Microchip, ALPS, ROHM, Xilinx, Pulse, ON, Everlight and Freescale. Main products comprise IC, Modules, Potentiometer, IC Socket, Relay, Connector. Our parts cover such applications as commercial, industrial, and automotives areas.

We are looking forward to setting up business relationship with you and hope to provide you with the best service and solution. Let us make a better world for our industry!

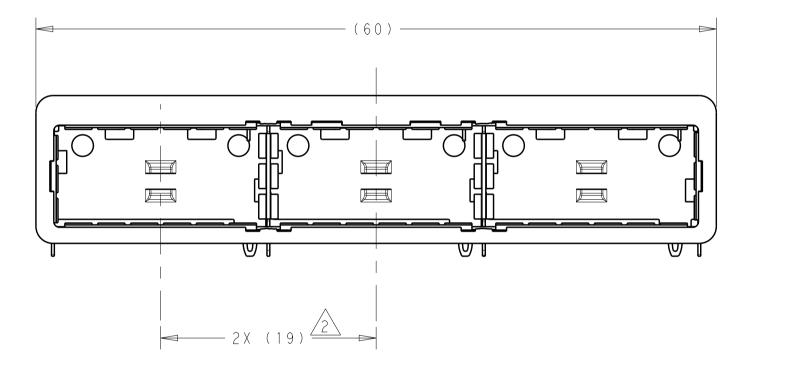


Contact us

Tel: +86-755-8981 8866 Fax: +86-755-8427 6832 Email & Skype: info@chipsmall.com Web: www.chipsmall.com Address: A1208, Overseas Decoration Building, #122 Zhenhua RD., Futian, Shenzhen, China

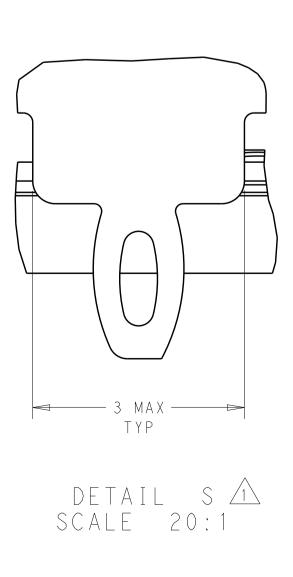


8		7		6
THIS DRAWING IS UNPUBLISHED.	RELEASED FOR PUBLICATION	2007		
(C) COPYRIGHT 2007 BY TYCO ELECTRONICS CORPORAT	ION ALL RIGHTS RESERVED.			
\ ∧ SURFACE TRACES PI	ERMITTED WITHIN T	LIS AREA EYCEPT WHE	RE CAGE	
	IN DETAIL S, CON		INE CAOL	
2 PITCH BETWEEN POI	,			
3 SPACING BETWEEN (PECIFIED BY	
		IM DIMENSIONS SHOWN.		
A REFERENCE APPLIC			DRILL HOLF	
DIAMETER AND PLA		L FOR RECOMMENDED	DRILL HOLL	
5 UNPLATED THRU HO				
A DATUMS AND BASIC		LISHED BY CUSTOMER		
DATUM A IS TOP SI				
A DIMENSION C IS T			PLIED PC BOARD	
MINIMUM PC BOARD		less of costomen out		
SINGLE SIDED =				
DOUBLE SIDED = 2				
9 MATES WITH QSFP 1		ANSCEIVER		
BASELINE FOR THE			IANT PIN HOLF	
DATE CODE (YYWWD				
REFERENCE APP SPI	EC 114 FOR	GASKET THICKNESS CA	LCULATION.	
MATERIAL:				
CAGE ASSEMBLY:	NICKEL SILVER, O.	25 THICK		
EMI SPRINGS: CO				
FRONT FLANGE: Z	INC ALLOY			
FINISH:				
EMI SPRINGS: 2 µr	m MINIMUM TIN			
,		/ER 1.27μm MINIMUM N	IICKEL OVER	
5.08µm MINIMUM CO		·		

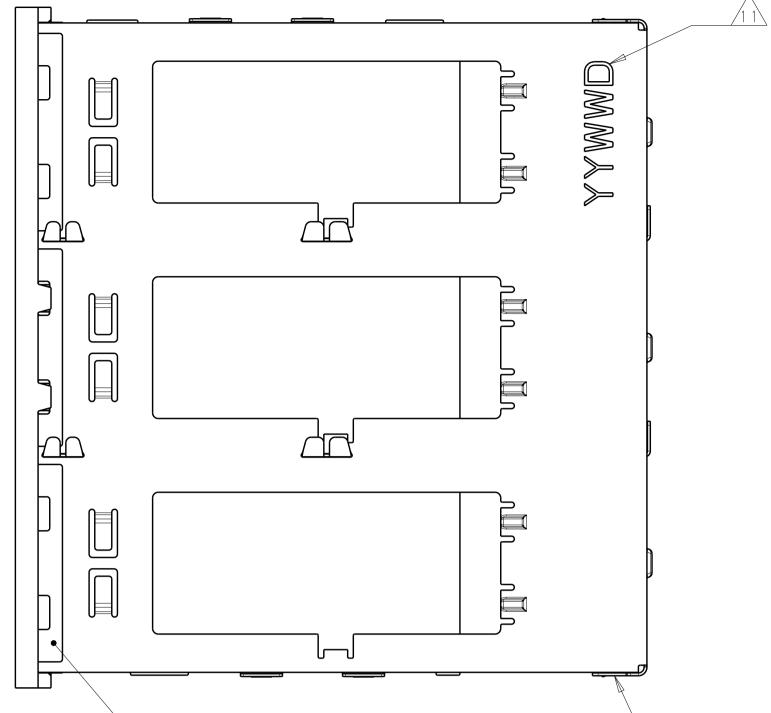


(13.03)

FRONT FLANGE----



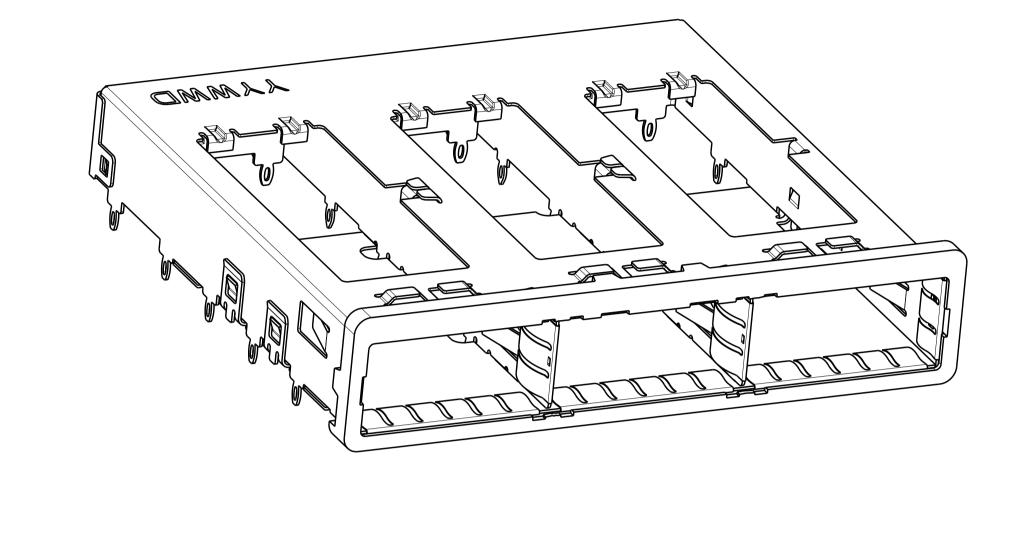
4805 (3/11)



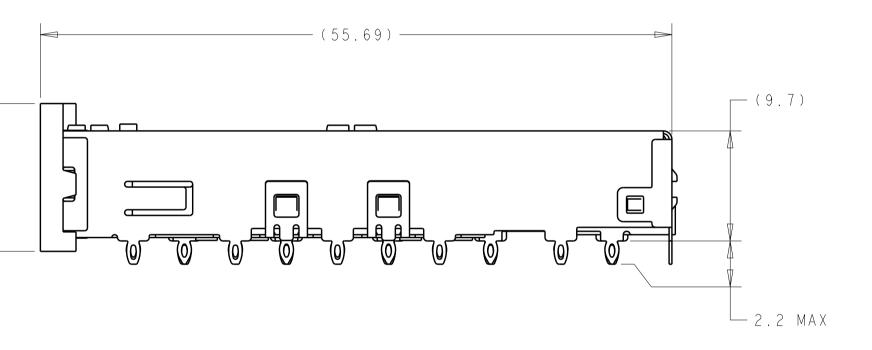
4

CAGE ASSEMBLY------

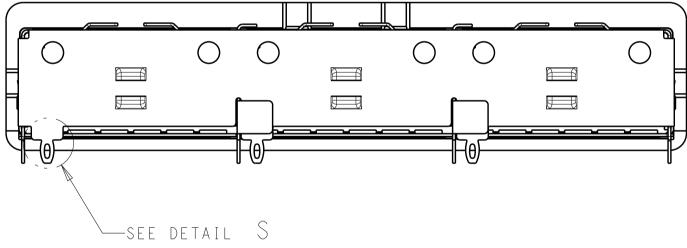
5

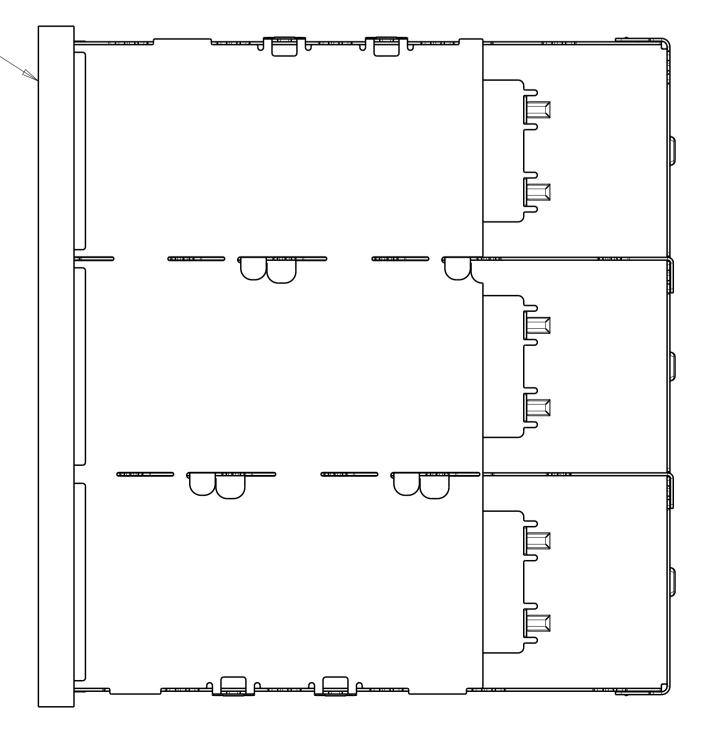


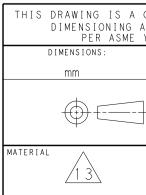
3



----EMI SPRINGS



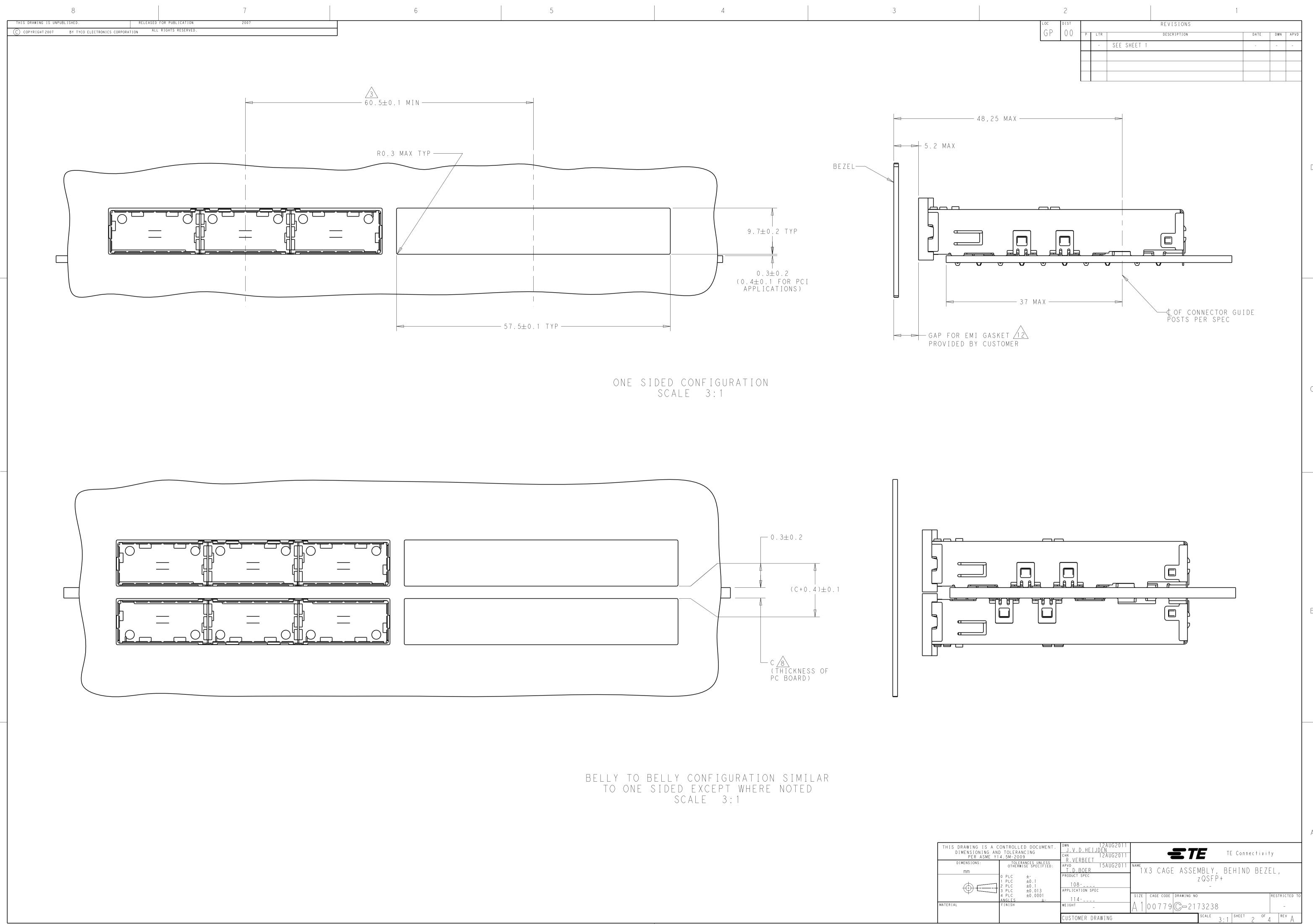




	2			1			
loc G P	D I S T	P	LTR	REVISIONS	DATE	DWN	APVD
			А	RELEASED PER ECO-12-000076	17JAN2013	CJV	EDB

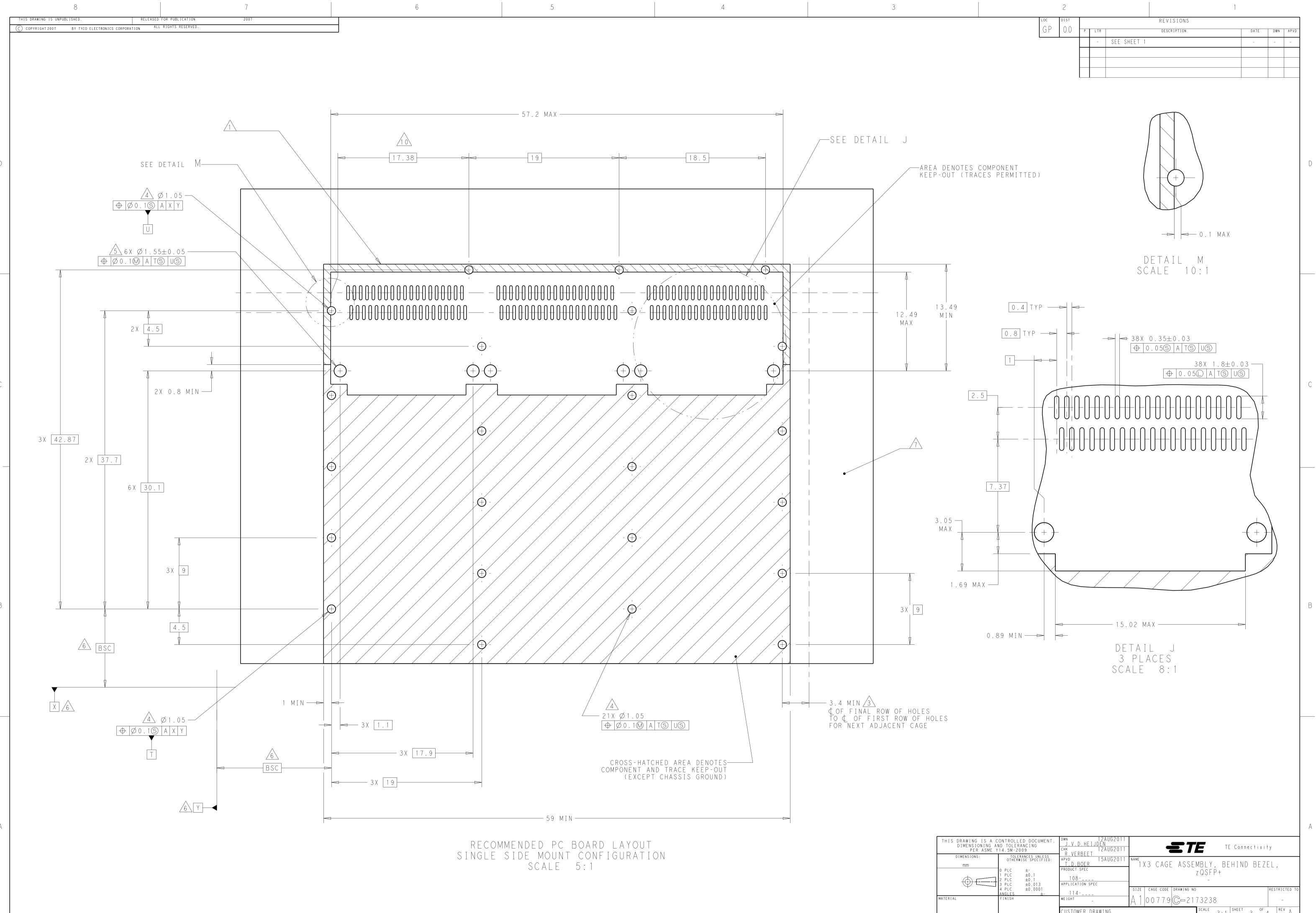
	2173238-1
	N U M B E R
CONTROLLED DOCUMENT. AND TOLERANCING Y14.5M-2009 CHK 12AUG2011 CHK 12AUG2011 CHK 12AUG2011 R.VERBEET	TE Connectivity
otherwise specified: T.D.BOER	1X3 CAGE ASSEMBLY, BEHIND BEZEL,
0 PLC ±- 1 PLC ±0.1 2 PLC ±0.1 1 08	z QSFP + -
→ 3 PLC ±0.013 4 PLC ±0.0001 ANGLES ±- 114	SIZE CAGE CODE DRAWING NO
FINISH WEIGHT -	A 00779 C = 2173238
CUSTOMER DRAWING	SCALE 3:1 SHEET 1 OF 4 REV A

В



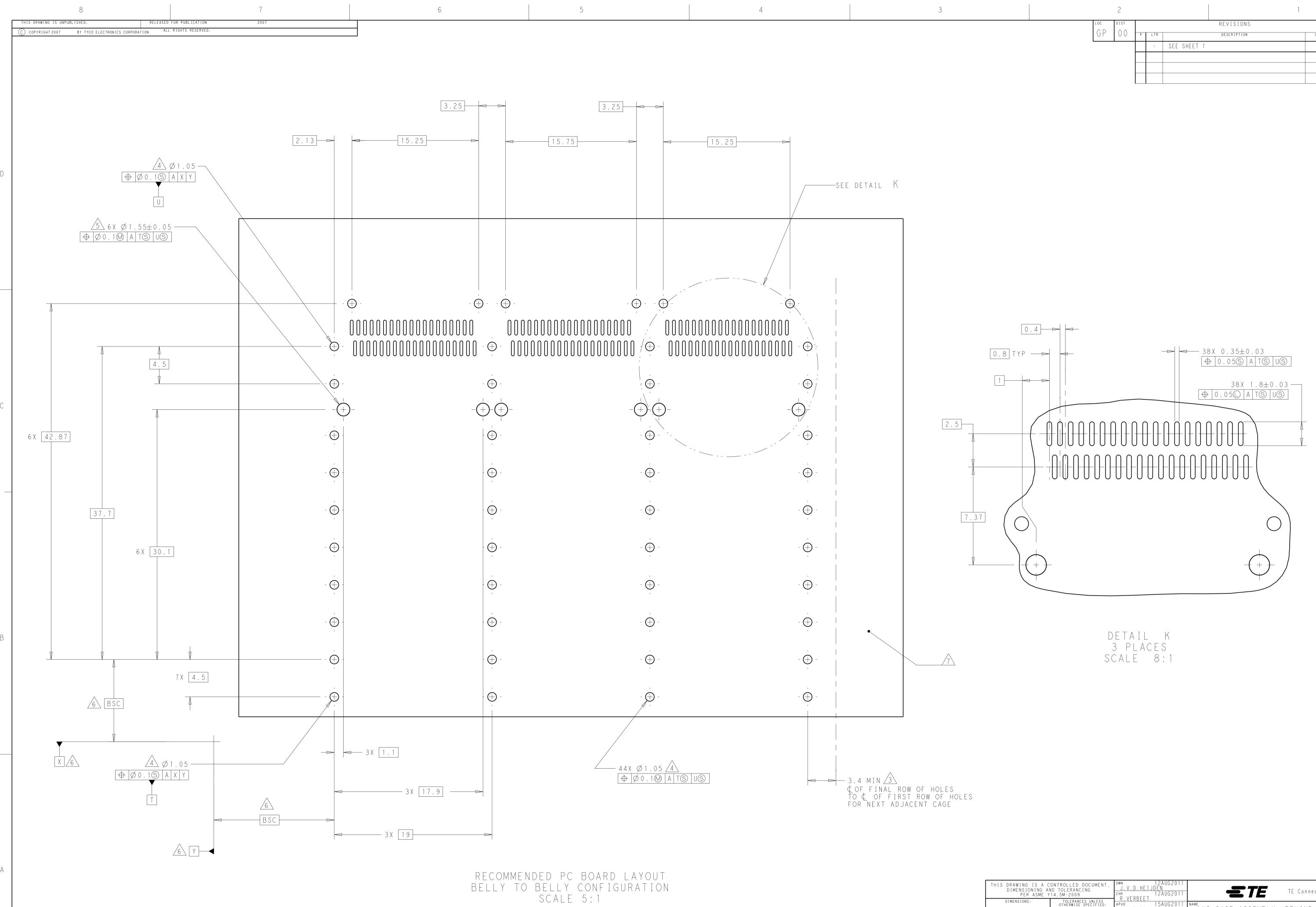
4805 (3/11)

THIS DRAWING IS A C DIMENSIONING AN PER ASME Y1
DIMENSIONS:
mm
MATERIAL



4805 (3/11)

A CONTROLLED DOCUMENT. 5 AND TOLERANCING E Y14.5M-2009		DWN 12AUG2011 J.V.D.HEIJDEN снк 12AUG2011 R.VERBEET	TE Connectivit	у
	TOLERANCES UNLESS OTHERWISE SPECIFIED: 0 PLC ±- 1 PLC ±0.1 2 PLC ±0.1 3 PLC ±0.013	APVD 15AUG2011 T.D.BOER 15AUG2011 PRODUCT SPEC 2 ZQSFP+ 108 APPLICATION SPEC -	BEHIND BEZE	ĒĹ,
	4 PLC ±0.0001 ANGLES ±- FINISH	114 size cage code drawing no weight _ A 1 0 0 7 9 C = 2173238		RESTRICTED TO
		CUSTOMER DRAWING	1 SHEET OF A	REV A



THIS DRAWING IS A (DIMENSIONING A PER ASME ` DIMENSIONS: mm \bigcirc

4805 (3/11)

	2			1			
loc G P	dist	Ρ	LTR	REVISIONS	DATE	DWN	APVD
			-	SEE SHEET 1	-	-	-

CONTROLLED DOCUMENT. AND TOLERANCING Y14.5M-2009		DWN 12AUG2011 J.V.D.HEIJDEN снк 12AUG2011 R.VERBEET	TE Connectivity
	TOLERANCES UNLESS OTHERWISE SPECIFIED: 0 PLC ±-	APVD 15AUG2011 T.D.BOER PRODUCT SPEC	1X3 CAGE ASSEMBLY, BEHIND BEZEL, 7QSFP+
]	1 PLC ±0.1 2 PLC ±0.1 3 PLC ±0.013 4 PLC ±0.0001	108 Application spec	Z WOFFT
	ANGLES ±- FINISH	114 WEIGHT	$\begin{array}{c c} A & A & A & A \\ A & A & A & A \\ A & A &$
		CUSTOMER DRAWING	SCALE 3.1 SHEET 4 4 REV A

В