## imall

Chipsmall Limited consists of a professional team with an average of over 10 year of expertise in the distribution of electronic components. Based in Hongkong, we have already established firm and mutual-benefit business relationships with customers from, Europe, America and south Asia, supplying obsolete and hard-to-find components to meet their specific needs.

With the principle of "Quality Parts, Customers Priority, Honest Operation, and Considerate Service", our business mainly focus on the distribution of electronic components. Line cards we deal with include Microchip, ALPS, ROHM, Xilinx, Pulse, ON, Everlight and Freescale. Main products comprise IC, Modules, Potentiometer, IC Socket, Relay, Connector. Our parts cover such applications as commercial, industrial, and automotives areas.

We are looking forward to setting up business relationship with you and hope to provide you with the best service and solution. Let us make a better world for our industry!



## Contact us

Tel: +86-755-8981 8866 Fax: +86-755-8427 6832 Email & Skype: info@chipsmall.com Web: www.chipsmall.com Address: A1208, Overseas Decoration Building, #122 Zhenhua RD., Futian, Shenzhen, China



**Vishay Semiconductors** 

## Silicon NPN Phototransistor



- Package type: leaded
- Package form: T-1¾
- Dimensions (in mm): Ø 5
- Leads with stand-off
- High photo sensitivity
- · High radiant sensitivity
- Suitable for visible and near infrared radiation
- Fast response times
- Angle of half sensitivity:  $\varphi = \pm 20^{\circ}$
- Compliant to RoHS Directive 2002/95/EC and in accordance to WEEE 2002/96/EC

### Note

\*\* Please see document "Vishay Material Category Policy": www.vishay.com/doc?99902

### **APPLICATIONS**

• Detector in electronic control and drive circuits

PRODUCT SUMMARY						
COMPONENT	I <sub>ca</sub> (mA)	φ (deg)	λ <sub>0.1</sub> (nm)			
BPW96B	2.5 to 7.5	± 20	450 to 1080			
BPW96C	4.5 to 15	± 20	450 to 1080			

#### Note

DESCRIPTION

visible and near infrared radiation.

• Test condition see table "Basic Characteristics"

ORDERING INFORMATION					
ORDERING CODE	PACKAGING	REMARKS	PACKAGE FORM		
BPW96B	Bulk	MOQ: 4000 pcs, 4000 pcs/bulk	T-1¾		
BPW96C	Bulk	MOQ: 4000 pcs, 4000 pcs/bulk	T-1¾		

Note

MOQ: minimum order quantity

ABSOLUTE MAXIMUM RATINGS (T <sub>amb</sub> = 25 °C, unless otherwise specified)						
PARAMETER	TEST CONDITION	SYMBOL	VALUE	UNIT		
Collector emitter voltage		V <sub>CEO</sub>	70	V		
Emitter collector voltage		V <sub>ECO</sub>	5	V		
Collector current		Ι <sub>C</sub>	50	mA		
Collector peak current	$t_p/T \le 0.5, t_p \le 10 \text{ ms}$	I <sub>CM</sub>	100	mA		
Power dissipation	T <sub>amb</sub> ≤ 47 °C	Pv	150	mW		
Junction temperature		Tj	100	°C		
Operating temperature range		T <sub>amb</sub>	- 40 to + 100	°C		
Storage temperature range		T <sub>stg</sub>	- 40 to + 100	°C		
Soldering temperature	t ≤ 3 s	T <sub>sd</sub>	T <sub>sd</sub> 260			
Thermal resistance junction/ambient	Connected with Cu wire, 0.14 mm <sup>2</sup>	R <sub>thJA</sub>	350	K/W		


ARE SUBJECT TO SPECIFIC DISCLAIMERS, SET FORTH AT www.vishay.com/doc?91000



RoHS

COMPLIANT

GREEN (5-2008)\*\*



BPW96 is a silicon NPN phototransistor with high radiant

sensitivity in clear, T-1¾ plastic package. It is sensitive to

# www.vishay.com



## Vishay Semiconductors

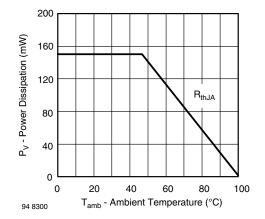
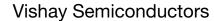


Fig. 1 - Power Dissipation Limit vs. Ambient Temperature

<b>BASIC CHARACTERISTICS</b> ( $T_{amb} = 25 \text{ °C}$ , unless otherwise specified)							
PARAMETER	TEST CONDITION	SYMBOL	MIN.	TYP.	MAX.	UNIT	
Collector emitter breakdown voltage	I <sub>C</sub> = 1 mA	V <sub>(BR)CEO</sub>	70			V	
Collector emitter dark current	$V_{CE} = 20 \text{ V}, \text{ E} = 0$	I <sub>CEO</sub>		1	200	nA	
Collector emitter capacitance	$V_{CE} = 5 V, f = 1 MHz, E = 0$	C <sub>CEO</sub>		3		pF	
Angle of half sensitivity		φ		± 20		deg	
Wavelength of peak sensitivity		λρ		850		nm	
Range of spectral bandwidth		λ <sub>0.1</sub>		450 to 1080		nm	
Collector emitter saturation voltage	$\begin{array}{l} E_{e} = 1 \ mW/cm^2,  \lambda = 950 \ nm, \\ I_C = 0.1 \ mA \end{array}$	V <sub>CEsat</sub>			0.3	V	
Turn-on time	$V_{S}$ = 5 V, $I_{C}$ = 5 mA, $R_{L}$ = 100 $\Omega$	t <sub>on</sub>		2.0		μs	
Turn-off time	$V_{S}$ = 5 V, $I_{C}$ = 5 mA, $R_{L}$ = 100 $\Omega$	t <sub>off</sub>		2.3		μs	
Cut-off frequency	$V_S$ = 5 V, $I_C$ = 5 mA, $R_L$ = 100 $\Omega$	f <sub>c</sub>		180		kHz	

TYPE DEDICATED CHARACTERISTICS							
PARAMETER	TEST CONDITION	PART	SYMBOL	MIN.	TYP.	MAX.	UNIT
Collector light current	$E_e = 1 \text{ mW/cm}^2$ , $\lambda = 950 \text{ nm}$ ,	BPW96B	I <sub>ca</sub>	2.5	4.5	7.5 15	mA
	$V_{CE} = 5 V$	BPW96C	I <sub>ca</sub>	4.5	8		mA





### BASIC CHARACTERISTICS (T<sub>amb</sub> = 25 °C, unless otherwise specified)

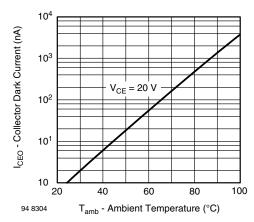


Fig. 1 - Collector Dark Current vs. Ambient Temperature

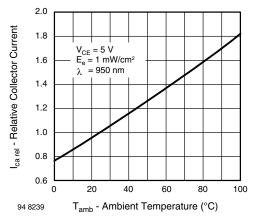


Fig. 2 - Relative Collector Current vs. Ambient Temperature

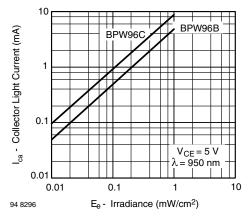


Fig. 3 - Collector Light Current vs. Irradiance

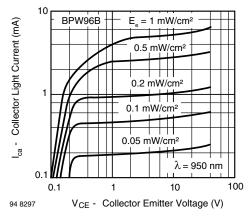


Fig. 4 - Collector Light Current vs. Collector Emitter Voltage

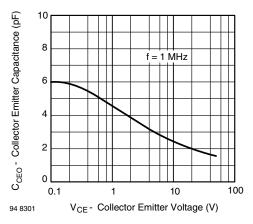


Fig. 5 - Collector Emitter Capacitance vs. Collector Emitter Voltage

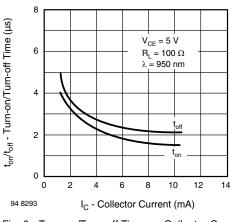


Fig. 6 - Turn-on/Turn-off Time vs. Collector Current

THIS DOCUMENT IS SUBJECT TO CHANGE WITHOUT NOTICE. THE PRODUCTS DESCRIBED HEREIN AND THIS DOCUMENT ARE SUBJECT TO SPECIFIC DISCLAIMERS, SET FORTH AT www.vishay.com/doc?91000



BPW96B, BPW96C

## Vishay Semiconductors

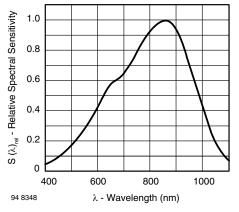


Fig. 7 - Relative Spectral Sensitivity vs. Wavelength

### **PACKAGE DIMENSIONS** in millimeters

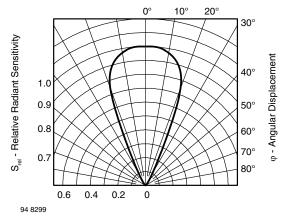
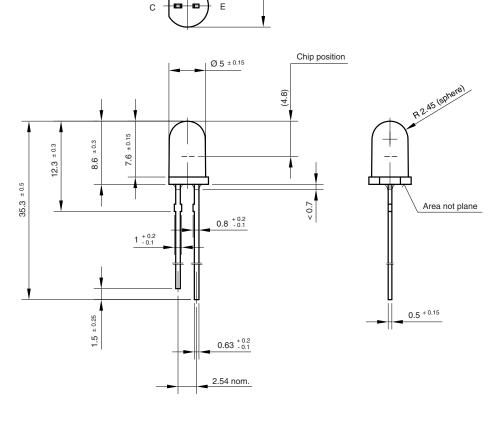


Fig. 8 - Relative Radiant Sensitivity vs. Angular Displacement



 $5.75 \pm 0.15$ 

Drawing-No.: 6.544-5086.01-4 Issue:1; 01.07.96 96 12192

Rev. 1.8, 23-Aug-11

4 For technical questions, contact: <u>detectortechsupport@vishay.com</u> technical drawings according to DIN specifications

THIS DOCUMENT IS SUBJECT TO CHANGE WITHOUT NOTICE. THE PRODUCTS DESCRIBED HEREIN AND THIS DOCUMENT ARE SUBJECT TO SPECIFIC DISCLAIMERS, SET FORTH AT www.vishay.com/doc?91000



Vishay

## Disclaimer

ALL PRODUCT, PRODUCT SPECIFICATIONS AND DATA ARE SUBJECT TO CHANGE WITHOUT NOTICE TO IMPROVE RELIABILITY, FUNCTION OR DESIGN OR OTHERWISE.

Vishay Intertechnology, Inc., its affiliates, agents, and employees, and all persons acting on its or their behalf (collectively, "Vishay"), disclaim any and all liability for any errors, inaccuracies or incompleteness contained in any datasheet or in any other disclosure relating to any product.

Vishay makes no warranty, representation or guarantee regarding the suitability of the products for any particular purpose or the continuing production of any product. To the maximum extent permitted by applicable law, Vishay disclaims (i) any and all liability arising out of the application or use of any product, (ii) any and all liability, including without limitation special, consequential or incidental damages, and (iii) any and all implied warranties, including warranties of fitness for particular purpose, non-infringement and merchantability.

Statements regarding the suitability of products for certain types of applications are based on Vishay's knowledge of typical requirements that are often placed on Vishay products in generic applications. Such statements are not binding statements about the suitability of products for a particular application. It is the customer's responsibility to validate that a particular product with the properties described in the product specification is suitable for use in a particular application. Parameters provided in datasheets and / or specifications may vary in different applications and performance may vary over time. All operating parameters, including typical parameters, must be validated for each customer application by the customer's technical experts. Product specifications do not expand or otherwise modify Vishay's terms and conditions of purchase, including but not limited to the warranty expressed therein.

Except as expressly indicated in writing, Vishay products are not designed for use in medical, life-saving, or life-sustaining applications or for any other application in which the failure of the Vishay product could result in personal injury or death. Customers using or selling Vishay products not expressly indicated for use in such applications do so at their own risk. Please contact authorized Vishay personnel to obtain written terms and conditions regarding products designed for such applications.

No license, express or implied, by estoppel or otherwise, to any intellectual property rights is granted by this document or by any conduct of Vishay. Product names and markings noted herein may be trademarks of their respective owners.