imall

Chipsmall Limited consists of a professional team with an average of over 10 year of expertise in the distribution of electronic components. Based in Hongkong, we have already established firm and mutual-benefit business relationships with customers from, Europe, America and south Asia, supplying obsolete and hard-to-find components to meet their specific needs.

With the principle of "Quality Parts, Customers Priority, Honest Operation, and Considerate Service", our business mainly focus on the distribution of electronic components. Line cards we deal with include Microchip, ALPS, ROHM, Xilinx, Pulse, ON, Everlight and Freescale. Main products comprise IC, Modules, Potentiometer, IC Socket, Relay, Connector. Our parts cover such applications as commercial, industrial, and automotives areas.

We are looking forward to setting up business relationship with you and hope to provide you with the best service and solution. Let us make a better world for our industry!



Contact us

Tel: +86-755-8981 8866 Fax: +86-755-8427 6832 Email & Skype: info@chipsmall.com Web: www.chipsmall.com Address: A1208, Overseas Decoration Building, #122 Zhenhua RD., Futian, Shenzhen, China



Silicon NPN Phototransistor Version 1.3

BPY 62



Features:

- Spectral range of sensitivity: (typ) 400 ... 1100 nm
- Package: Metal Can (TO-18), hermetically sealed
- Special: Base connection
- Suitable up to 125 °C
- High photosensitivity
- Available in groups

Applications

- Photointerrupters
- Industrial electronics
- For control and drive circuits

Ordering Information

Туре:	Photocurrent	Ordering Code
	I _{PCE} [μA]	
	λ = 950 nm, E _e = 0.5 mW/cm ² , V _{CE} = 5 V	
BPY 62	≥ 500	Q60215Y0062
BPY 62-3/4	800 2500	Q62702P5198
BPY 62-4	1250 2500	Q60215Y1113

Note: Only one bin within one packing unit (variation less than 2:1)



Maximum Ratings (T_A = 25 °C)

Symbol	Values	Unit
T _{op} ; T _{stg}	-40 125	°C
V _{CE}	35	V
I _C	100	mA
I _{CS}	200	mA
V _{EC}	7	V
P _{tot}	200	mW
V _{ESD}	2000	V
	$ \begin{array}{c} T_{op}; T_{stg} \\ V_{CE} \\ I_{C} \\ I_{CS} \\ V_{EC} \\ P_{tot} \\ \end{array} $	$T_{op}; T_{stg}$ -40 125 V_{CE} 35 I_C 100 I_{CS} 200 V_{EC} 7 P_{tot} 200

Characteristics (T_A = 25 °C)

Parameter		Symbol	Values	Unit
Wavelength of max. sensitivity	(typ)	$\lambda_{S max}$	830	nm
Spectral range of sensitivity	(typ)	λ _{10%}	(typ) 400 1100	nm
Radiant sensitive area	(typ)	A	0.11	mm ²
Dimensions of chip area	(typ)	LxW	(typ)0.55 x 0.55	mm x mm
Halfangle	(typ)	φ	± 8	0
Photocurrent of collector-base photodiode ($\lambda = 950 \text{ nm}, \text{ E}_{e} = 0.5 \text{ mW/cm}^{2}, \text{ V}_{CB} = 5 \text{ V}$)	(typ)	I _{PCB}	5.5	μA
Photocurrent of collector-base photodiode $(E_V = 1000 \text{ lx}, \text{ Std. Light A, } V_{CB} = 5 \text{ V})$	(typ)	I _{PCB}	17	μA
Capacitance (V _{CE} = 0 V, f = 1 MHz, E = 0)	(typ)	C _{CE}	7.5	pF
Capacitance (V _{CB} = 0 V, f = 1 MHz, E = 0)	(typ)	C _{CB}	14	pF
Capacitance (V _{EB} = 0 V, f = 1 MHz, E = 0)	(typ)	C _{EB}	19	pF
Dark current (V _{CE} = 20 V, E = 0)	(typ (max))	I _{CE0}	1 (≤ 50)	nA



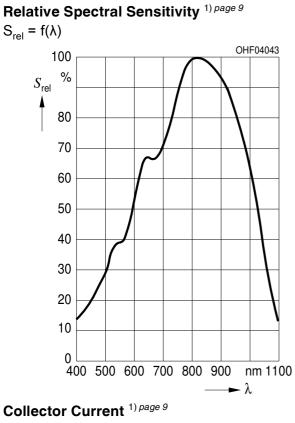
Group	Min Photocurrent	Max Photocurrent	Typ Photocurrent	Rise and fall time
	$E_e = 0.5 \text{ mW/cm}^2,$ V _{CE} = 5 V	$E_e = 0.5 \text{ mW/cm}^2,$ $V_{CE} = 5 \text{ V}$	E _V = 1000 lx, Std. Light A, V _{CE} = 5 V	
	Ι _{PCE, min} [μΑ]	Ι _{PCE, max} [μA]	Ι _{ΡCE} [μΑ]	t _r , t _f [μs]
BPY 62-2	500	1000	2400	5
BPY 62-3	800	1600	3800	7
BPY 62-4	1250	2500	5800	9
BPY 62-5	2000		9600	12

Grouping (T_A = 25 °C, λ = 950 nm)

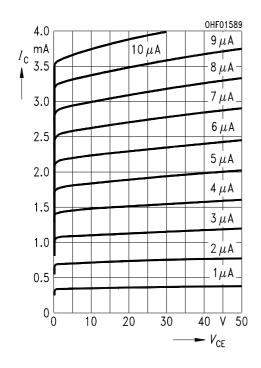
Group	Collector-emitter saturation voltage	Current gain	
	$I_{\rm C} = I_{\rm PCEmin} \times 0.3,$ $E_{\rm e} = 0.5 \text{ mW/cm}^2$	$E_{e} = 0.5 \text{ mW/cm}^{2}, V_{CE} = 5 \text{ V}$	
	V _{CEsat} [mV]	I _{PCE} / I _{PCB}	
BPY 62-2	150	140	
BPY 62-3	150	220	
BPY 62-4	160	340	
BPY 62-5	180	550	

Note.: I_{PCEmin} is the min. photocurrent of the specified group.



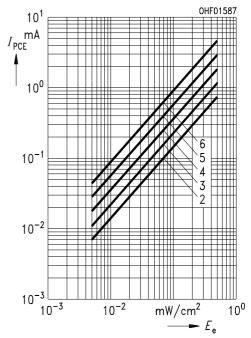


 $I_{C} = f(V_{CE}), I_{B} = Parameter$

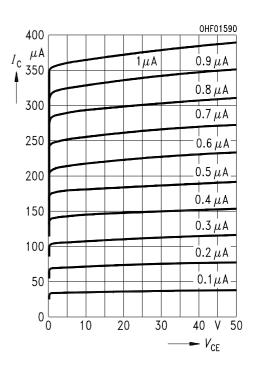


Photocurrent ^{1) page 9}

 $I_{PCE} = f(E_e), V_{CE} = 5 V$



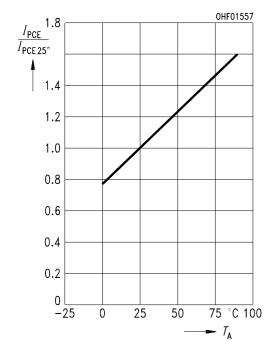
Collector Current ^{1) page 9} $I_{C} = f(V_{CE}), I_{B} = Parameter$



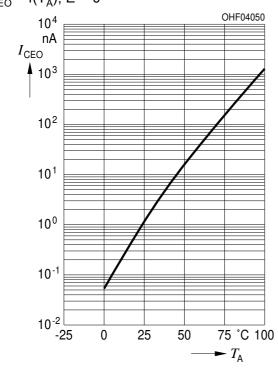


Photocurrent ^{1) page 9}

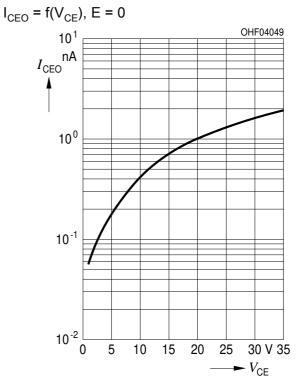
 $I_{PCE} / I_{PCE}(25^{\circ}C) = f(T_A), V_{CE} = 5 V$



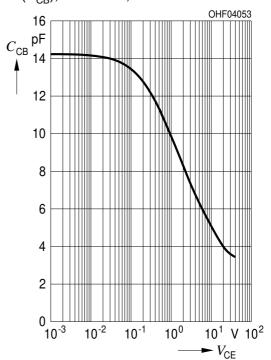
Dark Current ^{1) page 9} $I_{CEO} = f(T_A), E = 0$



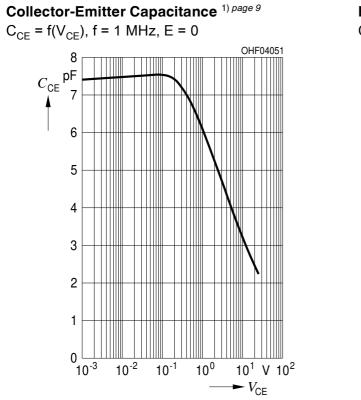
Dark Current 1) page 9

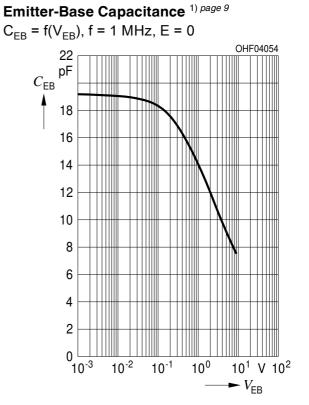


Collector-Base Capacitance ^{1) page 9} $C_{CB} = f(V_{CB}), f = 1 \text{ MHz}, E = 0$



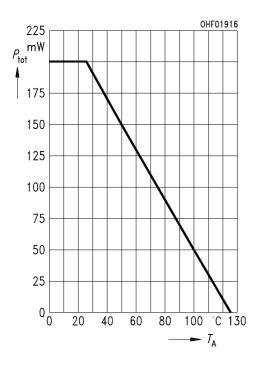






Power Consumption

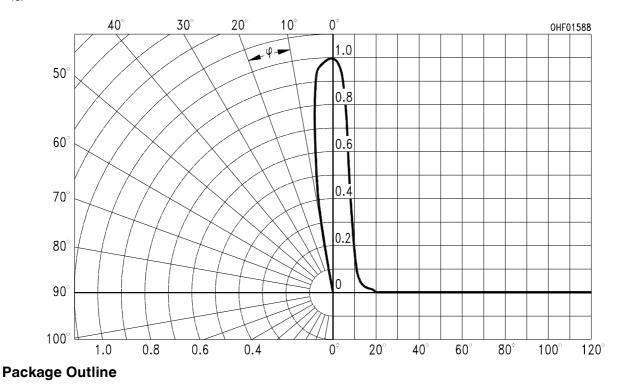
 $P_{tot} = f(T_A)$

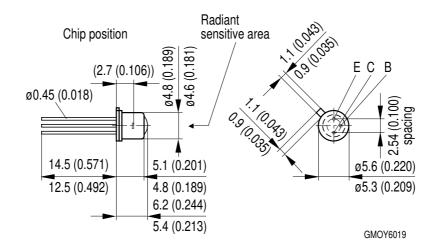




Directional Characteristics 1) page 9

 $S_{rel} = f(\phi)$





Dimensions in mm (inch).

Package Metal Can (TO-18), hermetically sealed

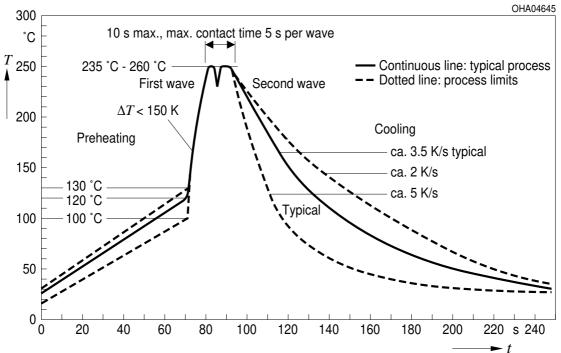


Approximate Weight:

0.3 g

TTW Soldering

IEC-61760-1 TTW



Disclaimer

Language english will prevail in case of any discrepancies or deviations between the two language wordings.

Attention please!

The information describes the type of component and shall not be considered as assured characteristics.

Terms of delivery and rights to change design reserved. Due to technical requirements components may contain dangerous substances.

For information on the types in question please contact our Sales Organization.

If printed or downloaded, please find the latest version in the Internet.

Packing

Please use the recycling operators known to you. We can also help you – get in touch with your nearest sales office. By agreement we will take packing material back, if it is sorted. You must bear the costs of transport. For packing material that is returned to us unsorted or which we are not obliged to accept, we shall have to invoice you for any costs incurred.

Components used in life-support devices or systems must be expressly authorized for such purpose! Critical components* may only be used in life-support devices** or systems with the express written approval of OSRAM OS.

*) A critical component is a component used in a life-support device or system whose failure can reasonably be expected to cause the failure of that life-support device or system, or to affect its safety or the effectiveness of that device or system.

**) Life support devices or systems are intended (a) to be implanted in the human body, or (b) to support and/or maintain and sustain human life. If they fail, it is reasonable to assume that the health and the life of the user may be endangered.



Glossary

¹⁾ Typical Values: Due to the special conditions of the manufacturing processes of LED, the typical data or calculated correlations of technical parameters can only reflect statistical figures. These do not necessarily correspond to the actual parameters of each single product, which could differ from the typical data and calculated correlations or the typical characteristic line. If requested, e.g. because of technical improvements, these typ. data will be changed without any further notice.



Published by OSRAM Opto Semiconductors GmbH Leibnizstraße 4, D-93055 Regensburg www.osram-os.com © All Rights Reserved.

EU RoHS and China RoHS compliant product

•

此产品符合欧盟 RoHS 指令的要求; 按照中国的相关法规和标准,不含有毒有害物质或元素。

