

Chipsmall Limited consists of a professional team with an average of over 10 year of expertise in the distribution of electronic components. Based in Hongkong, we have already established firm and mutual-benefit business relationships with customers from, Europe, America and south Asia, supplying obsolete and hard-to-find components to meet their specific needs.

With the principle of "Quality Parts, Customers Priority, Honest Operation, and Considerate Service", our business mainly focus on the distribution of electronic components. Line cards we deal with include Microchip, ALPS, ROHM, Xilinx, Pulse, ON, Everlight and Freescale. Main products comprise IC, Modules, Potentiometer, IC Socket, Relay, Connector. Our parts cover such applications as commercial, industrial, and automotives areas.

We are looking forward to setting up business relationship with you and hope to provide you with the best service and solution. Let us make a better world for our industry!



Contact us

Tel: +86-755-8981 8866 Fax: +86-755-8427 6832

Email & Skype: info@chipsmall.com Web: www.chipsmall.com

Address: A1208, Overseas Decoration Building, #122 Zhenhua RD., Futian, Shenzhen, China











Miniature 25 Amps • 1PDT To MIL-PRF-6106 **DC Suppressed Coils**

SPECIFICATIONS

GENERAL

Contact Arrangement1PDT (1 Form C) Weight......1.6 oz approx. Designed to meet the requirements of MIL-PRF-6106

PERFORMANCE

Contact Rating (Note 1)

115/208V 400 Hz (Case Grounded) Inductive15 Amps @ 115/208V 400 Hz (Case Grounded) 10 Amps @ 28 VDC (Case Grounded) 115/208V 400 Hz (Case Grounded)

Lamp5 Amps @ 28 VDC or

Life50,000 operations minimum @ rated resistive load, 125°C

Pull In Power500 mw approx.

Operate/Release Time:	DC Coil
	15 ms max

Excluding bounce time at nominal coil voltage

Contact Bounce Time......1 ms max @ rated contact load, 28 VDC

Contact Voltage Drop:

Before Life......150 mv max @ 25 Amps and 6 VDC After Life175 mv max @ 25 Amps and 6 VDC

ENVIRONMENTAL

Temperature Range-70°C to +125°C 30 G's 70 - 3.000 Hz **Shock (Operating)**(Note 2)200 G's 6 ms

ELECTRICAL CHARACTERISTICS

Duty Cycle......Continuous @ 500V 25°C

Dielectric Strength:

Sea Level:

Contact to Case1.250 VRMS Coil to Case1,000 VRMS Across Open Contacts1,250 VRMS 80,000 Feet:

All Points350 VRMS

MIL-PRF-6106/19 QUALIFIED

115/208V 400 Hz

(Case Grounded)

Notes

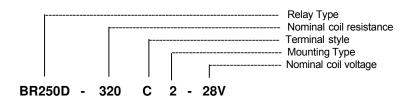
1. For other ratings consult the factory.

2. For applications requiring higher shock and vibration, consult the factory.

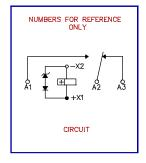


COIL DATA

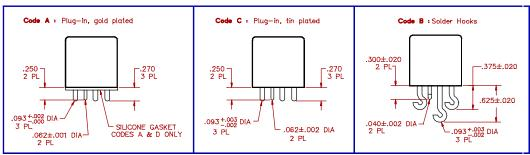
MODEL BR250D PART NUMBER	BR250D-20()()-6V	BR250D-80()()-12V	BR250D-320()()-28V	BR250D-1000()()-48V
NOMINAL COIL VOLTAGE	6 VDC	12 VDC	28 VDC	48 VDC
MAXIMUM COIL VOLTAGE	8 VDC	15 VDC	29 VDC	59 VDC
PULL IN VOLTAGE (MAX @ +125°C)	4.5 VDC	9 VDC	18 VDC	36 VDC
DROP OUT VOLTAGE (MAX)	1.8 VDC	3.5 VDC	5.1 VDC	11 VDC
MAXIMUM BACK EMF	9 VDC	18 VDC	42 VDC	72 VDC
COIL RESISTANCE ± 10% @ 25°C	20 OHMS	80 OHMS	320 OHMS	1000 OHMS



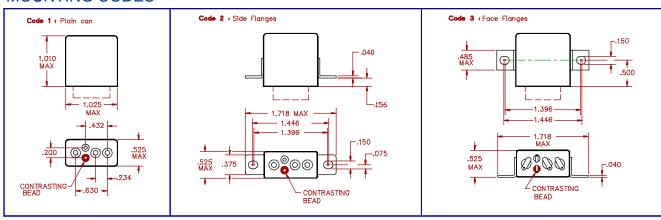
SCHEMATIC TERMINAL VIEW



TERMINAL STYLES



MOUNTING CODES



GENERAL NOTES

- Unless otherwise specified, all tests made at nominal coil voltages, @ 25°C.
- For special coil variations, switching configurations, terminals styles and mounting types, consult the factory.
- Unless otherwise specified, tolerances on decimal dimensions are ± .010".
- Specifications contained herein are subject to change without notice.



Microsemi Corporate Headquarters One Enterprise, Aliso Viejo, CA 92656 USA

Within the USA: +1 (800) 713-4113 Outside the USA: +1 (949) 380-6100 Sales: +1 (949) 380-6136 Fax: +1 (949) 215-4996

E-mail: sales.support@microsemi.com

© 2015 Microsemi Corporation. All rights reserved. Microsemi and the Microsemi logo are trademarks of Microsemi Corporation. All other trademarks and service marks are the property of their respective owners.

Microsemi Corporation (Nasdaq: MSCC) offers a comprehensive portfolio of semiconductor and system solutions for communications, defense & security, aerospace and industrial markets. Products include high-performance and radiation-hardened analog mixed-signal integrated circuits, FPGAs, SoCs and ASICs; power management products; timing and synchronization devices and precise time solutions, setting the world's standard for time; voice processing devices; RF solutions; discrete components; security technologies and scalable anti-tamper products; Power-over-Ethernet ICs and midspans; as well as custom design capabilities and services. Microsemi is headquartered in Aliso Viejo, Calif., and has approximately 3,400 employees globally. Learn more at www.microsemi.com.

Microsemi makes no warranty, representation, or guarantee regarding the information contained herein or the suitability of its products and services for any particular purpose, nor does Microsemi assume any liability whatsoever arising out of the application or use of any product or circuit. The products sold hereunder and any other products sold by Microsemi have been subject to limited testing and should not be used in conjunction with mission-critical equipment or applications. Any performance specifications are believed to be reliable but are not verified, and Buyer must conduct and complete all performance and other testing of the products, alone and together with, or installed in, any end-products. Buyer shall not rely on any data and performance specifications or parameters provided by Microsemi. It is the Buyer's responsibility to independently determine suitability of any products and to test and verify the same. The information provided by Microsemi hereunder is provided "as is, where is" and with all faults, and the entire risk associated with such information is entirely with the Buyer. Microsemi does not grant, explicitly or implicitly, to any party any patent rights, licenses, or any other IP rights, whether with regard to such information itself or anything described by such information. Information provided in this document is proprietary to Microsemi, and Microsemi reserves the right to make any changes to the information in this document or to any products and services at any time without notice.