

Chipsmall Limited consists of a professional team with an average of over 10 year of expertise in the distribution of electronic components. Based in Hongkong, we have already established firm and mutual-benefit business relationships with customers from, Europe, America and south Asia, supplying obsolete and hard-to-find components to meet their specific needs.

With the principle of "Quality Parts, Customers Priority, Honest Operation, and Considerate Service", our business mainly focus on the distribution of electronic components. Line cards we deal with include Microchip, ALPS, ROHM, Xilinx, Pulse, ON, Everlight and Freescale. Main products comprise IC, Modules, Potentiometer, IC Socket, Relay, Connector. Our parts cover such applications as commercial, industrial, and automotives areas.

We are looking forward to setting up business relationship with you and hope to provide you with the best service and solution. Let us make a better world for our industry!



Contact us

Tel: +86-755-8981 8866 Fax: +86-755-8427 6832

Email & Skype: info@chipsmall.com Web: www.chipsmall.com

Address: A1208, Overseas Decoration Building, #122 Zhenhua RD., Futian, Shenzhen, China









BSPD Surge Protective Devices

High capacity Type 1 and Type 2 SPDs for overvoltage protection on switchgear and power distribution panels







Contents

Description	Page
Introduction	2
Applications	2
Features	2
Standards and certifications	2
Configuration	3
Enclosure options, dimensions, and weights	3
Voltage protection ratings	4-5
Specifications	6
Catalog number system	7
Technical support information	7



Introduction

The BSPD Series of surge protective devices are tested by Underwriters Laboratory and Listed to UL 1449, 4th Edition to help ensure equipment is protected with highly reliable surge protection technology. Delta and Wye system units are available in three configurations to increase application flexibility. The BSPD Series is for installation external to an electrical enclosure or panelboard. Application of BSPD Series units throughout a facility will help ensure that equipment is protected.

Applications

BSPD Series units are available for common Delta and Wye system voltages in a variety of surge current capacity ratings from 120kA to 400kA. Available in three configurations, the BSPD Series' features and options make it easy to specify units for many electrical applications including service entrances, distribution switchboards, panelboards and point-of-use. All possible combinations of product attributes are available for ordering in the catalog number system (see page 7).

Features

- BSPD uses Bussmann series SurgePOD™ thermally protected Metal Oxide Varistor (MOV) technology to safely shunt overvoltages to ground while its thermal disconnect capability eliminates the need for additional fusing
- 200kA SCCR meets the highest NEC® requirements
- Models available to meet the overvoltage protection needs of Wye and Delta electrical systems from 208 to 600 volts, 3-phase
- BSPD has the highest nominal discharge current (I_n) of 20kA per UL 1449 4th Edition. This rating indicates the SPD's ability to handle a number of large-magnitude surges over a short period of time and remain operational.
- 120kA to 400kA surge current capacity (I_{max}) ratings meet the needs of larger switchgear and power distribution panel applications
- Optional Form C contact relay, EMI/RFI filtering and surge counter available to meet additional system requirements.
- 200kA Short-Circuit Current Rating (SCCR)
- NEMA 1 or NEMA 4X enclosures
- RoHS compliant
- 10 year warranty

Agency information

- Basic, Standard and Standard with Surge Counter configurations UL Listed, 1449 4th Edition, File E316410, Guide VZCA, CSA Certified, Notice 516, File 243397
- Standard and Standard with Surge Counter configurations are also UL Recognized, 1283 5th Edition, File E316410, Guide VZCA2, CSA Component Acceptance, Std. C22.2, No. 8-M1986, File 243397







Factory sealed to improve electrical safety

All BSPD Series units are factory-sealed to eliminate arc flash and shock hazards, as the user/installer has no chance of coming into contact with energized parts. The units also contain no user-serviceable parts or wire lugs that require periodic retightening to eliminate the need for periodic maintenance.

Bussmann SurgePOD technology eliminates the need for additional fusing

BSPD uses Bussmann SurgePOD modules that each contain an internal element that safely disconnects upon reaching an overvoltage breakdown condition.

Prewired

All BSPD units are factory wired for ease of installation. Simply install any necessary conduit runs, mount the unit and make all wire connections. No need for internal wiring or access to the unit's inside.

Compact size takes less space

Available in enclosures that are up to 50% smaller than other products with comparable ratings the BSPD Series come in NEMA 1 and 4X enclosures that differ in size according to their surge current capacity (I_{max}).

NEMA 1 BSPD Series units.

- The 120-200kA surge current capacity units are housed in a 74 square-inch enclosure that is only 3-1/2 inches deep.
- The 300-400kA surge current capacity units are housed in a 74 square-inch enclosure that is only 6 inches deep.

NEMA 4X BSPD Series units.

- The 120-200kA surge current capacity units are housed in a 108 square-inch enclosure that is only 5-3/8 inches deep.
- The 300-400kA surge current capacity units are housed in a 108 square-inch enclosure that is only 7-11/16 inches deep.



BSPD Series unit mounted externally to a Bussmann Quik-Spec $^{\text{TM}}$ Coordination Panelboard

BSPD SPDs for overvoltage protection on switchgear and power distribution panels

Enhanced protection status indicators

Unlike many SPDs that only have single-color indicators, all BSPD units include green and red Light Emitting Diodes (LEDs) that indicate the true protection status for each phase.

If power is removed from any one phase, the unit's LEDs continue to indicate the protection status on that phase — regardless if power is applied to the phase. This feature ensures proper indication.

Although many SPDs on the market have N-G surge protection, they do not always have a means of monitoring and indicating the protection status of that mode. All BSPD units for Wye systems also contain green and red LED surge protection status indicators for the Neutral-to-Ground (N-G) connection. Like the phase protection status LEDs, the N-G protection status LEDs show the true protection status in the N-G mode.

By specifying the BSPD Series, users are supplied with accurate information concerning the surge protection status of their electrical systems.

Configurations

The BSPD Series provides users with three configurations. These are:

- Basic (UL Type 1 can be installed in UL Type 2 locations)
- Standard (UL Type 2)
- Standard with Surge Counter (UL Type 2)

The proper configuration can be selected based on application requirements or specification.

Table 1. Configuration comparisons

		Configura	tion
Feature	Basic (Type 1)	Standard (Type 2)	Standard with Surge Counter (Type 2)
Surge protection using thermally protected MOV technology	X	X	X
Green and red LED protection status indicators for each phase	X	X	X
Green and red LED protection status indicators for the Neutral-to-Ground protection mode (Wye systems only)	X	Х	X
Audible alarm with silence button		Х	X
Form C relay contact		Х	X
EMI/RFI filtering, providing up to 50dB of noise attenuation from 10kHz to 100MHz		X	Х
Surge counter with reset button held in nonvolatile memory			X

Dimensions - in (mm) and weights

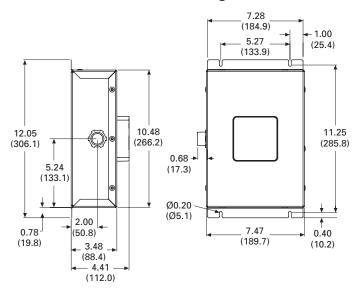


Figure 1. NEMA 1, 120kA-200kA Units, Weight = 6.8 Lbs (3.1 kg)

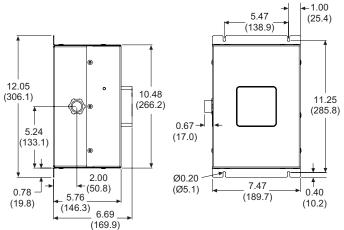


Figure 2. NEMA 1, 300kA-400kA Units, Weight = 13.5 Lbs (6.1 kg)

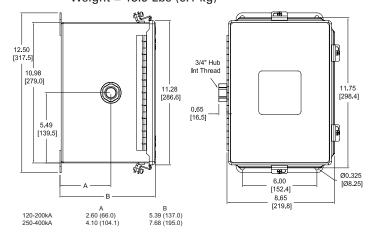


Figure 3. NEMA 4X, 120kA-400kA Units, Weight = 120-200kA; 14.6 Lbs (6.6 kg), 250-400kA; 21.0 Lbs (9.5 kg)

Voltage protection ratings

ANSI/UL 1449 4th Edition voltage protection ratings

Voltage Protection Rating ($V_{\rm PR}$) data for all units is included in the following tables, The data varies based upon the configuration and NEMA enclosure. $V_{\rm PR}$ values for the *Basic* configurations are on the left-hand side of the page. Tables on the right-hand side contain VPR values for the *Standard* or *Standard with Surge Counter* configurations.

NEMA 1: Basic (cat. nos. ending with 1K)

Table 2. 120-200kA

Voltage/		Protection	on mode	
system code	L-N	L-G	N-G	L-L
208Y	700	700	700	1200
480Y	1200	1200	1200	2000
600Y	1500	1500	1500	2500
240D	_	1000	_	1000
480D	_	2000	_	2500
600D	_	2500	_	2500

Table 3. 300kA

Voltage/	Protection mode			
system code	L-N	L-G	N-G	L-L
208Y	700	700	700	1000
480Y	1200	1200	1200	1800
600Y	1500	1500	1500	2500
240D	_	1000	_	1000
480D	_	1800	_	2000
600D	_	2500	_	2500

Table 4. 400kA

Voltage/		Protection	on mode	
system code	L-N	L-G	N-G	L-L
208Y	700	700	700	1000
480Y	1200	1200	1200	1800
600Y	1500	1500	1500	2500
240D	_	1000	_	1000
480D	_	1800	_	2000
600D	_	2500	_	2500

NEMA 1: Standard or Standard w/ Surge Counter (cat. nos. ending with 2K or 3K)

Table 5. 120-200kA

Voltage/				
system code	L-N	L-G	N-G	L-L
208Y	600	800	600	1000
480Y	1200	1200	1200	1800
600Y	1500	1500	1500	2500
240D	_	1000	_	1000
480D	_	2500	_	2500
600D	_	2500	_	2500

Table 6. 300kA

Voltage/				
system code	L-N	L-G	N-G	L-L
208Y	600	700	600	1000
480Y	1000	1200	1000	1800
600Y	1500	1500	1500	2500
240D	_	1000	_	1000
480D	_	1800	_	2000
600D	_	2500	_	2500

Table 7. 400kA

Voltage/				
system code	L-N	L-G	N-G	L-L
208Y	600	700	600	1000
480Y	1000	1200	1000	1800
600Y	1500	1500	1500	2500
240D	_	1000	_	1000
480D	_	1800	_	2000
600D	_	2500	_	2500

NEMA 4X: Basic (cat. nos ending with 1P)

Table 8 120-200kA

Voltage/		Protection	on mode	
system code	L-N	L-G	N-G	L-L
208Y	700	800	700	1200
480Y	1200	1200	1000	2000
600Y	1500	1500	1500	2500
240D	_	1000	_	1000
480D	_	2000	_	2500
600D	_	2500	_	2500

Table 9. 300kA

Voltage/		Protection	on mode	
system code	L-N	L-G	N-G	L-L
208Y	700	800	700	1200
480Y	1200	1200	1200	2000
600Y	1500	1500	1500	2500
240D	_	1000	_	1000
480D	_	1800	_	2000
600D	_	2500	_	2500

Table 10. 400kA

Voltage/		Protection	on mode	
system code	L-N	L-G	N-G	L-L
208Y	700	800	700	1200
480Y	1200	1200	1200	2000
600Y	1500	1500	1500	2500
240D	_	1000	_	1000
480D	_	1800	_	2000
600D	_	2500	_	2500

NEMA 4X: Standard or Standard w/ Surge Counter (cat. nos. ending with 2P or 3P)

Table 11. 120-200kA

Voltage/	Protection mode			
system code	L-N	L-G	N-G	L-L
208Y	900	900	700	1500
480Y	1200	1200	1000	2500
600Y	1500	1500	1500	2500
240D	_	1000	_	1000
480D	_	2500	_	2500
600D	_	2500	_	2500

Table 12. 300kA

Voltage/ system code	Protection mode				
	L-N	L-G	N-G	L-L	
208Y	800	900	700	1500	
480Y	1200	1200	1000	2000	
600Y	1500	1500	1500	2500	
240D	_	1000	_	1000	
480D	_	2000	_	2000	
600D	_	2500	_	2500	

Table 13. 400kA

Voltage/ system code	Protection mode				
	L-N	L-G	N-G	L-L	
208Y	800	900	700	1500	
480Y	1200	1200	1000	2000	
600Y	1500	1500	1500	2500	
240D	_	1000	_	1000	
480D	_	2000	_	2000	
600D	_	2500	_	2500	

5.0 Specifications

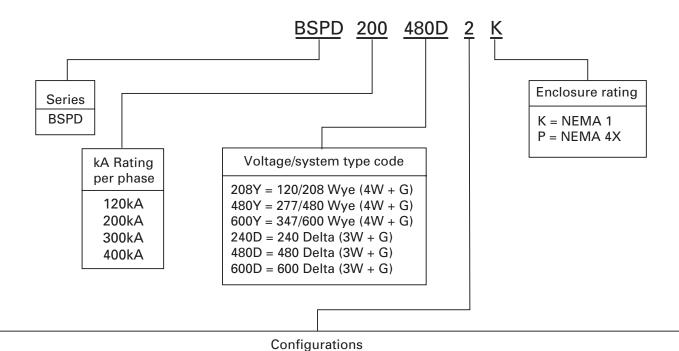
Table 14. Specifications

Description	Specification		
Available system voltages			
Three-phase Wye	120/208, 277/480 and 347/600		
Three-phase Delta	240, 480 and 600		
Input power frequency	50/60Hz		
Maximum Continuous Operating Voltage (MCOV)			
208Y, and 240D voltage/system type codes	150 L-N,150 L-G, 150 N-G, 300 L-L		
480Y Voltage/system type code	320 L-N, 320 L-G, 320 N-G, 640 L-L		
600Y Voltage/system type code	420 L-N, 420 L-G, 420 N-G, 840 L-L		
480D Voltage/system type code	640 L-G, 640 L-L		
600D Voltage/system type code	840 L-G, 840 L-L		
Short-Circuit Current Rating (SCCR)	200kA		
Nominal discharge current (I _n)	20kA		
Surge current capacity per phase (I _{max})	120kA, 200kA, 300kA and 400kA ratings available		
SPD Types	Type 1 (<i>Basic</i> configuration, can also be used in Type 2 applications) Type 2 (<i>Standard</i> and <i>Standard With Surge Counter</i> configurations)		
Enclosure types	NEMA 1, NEMA 4X 304 Stainless Steel		
Ports	1		
SPD Conductor length/gauge	48" (1.22m) 10AWG Stranded copper		
Form C contact relay (Standard and Standard With Sun	rge Counter configurations only)		
Contact ratings	150Vac or 125Vdc, 1A maximum		
Lead length/gauge	48 inches (1.22m) / 14AWG		
Contact logic	Power ON, normal state; N.O. contact = OPEN, N.C. contact = CLOSED Power OFF, fault state; N.O. contact = CLOSED, N.C. contact = OPEN		
Power consumption			
Basic configuration			
208Y and 240D voltage/system type codes	0.5W		
480Y and 480D voltage/system type codes	1.1W		
600Y and 600D voltage/system type codes	1.3W		
Standard and Standard with Surge Counter confi	gurations		
208Y and 240D voltage/system type codes	0.6W		
480Y, and 480D voltage/system type codes	1.7W		
600Y and 600D voltage/system type codes	2.1W		
Protection modes	Three-phase Delta; L-G, L-L Three-phase Wye; L-N, L-G, N-G, L-L		
Operating temperature / humidity	-40 to +50°C (-40 to +122°F) / 5% to 95%, non-condensing		
Operating altitude - ft (m)	16,000 (5000)		
EMI/RFI filtering attenuation	Up to 50dB from 10kHz to 100MHz (Standard and Standard With Surge Counter configurations)		
Weight - lbs (kg)	NEMA 1: 120kA-200kA - 6.8 (3.1), 30- 400kA -13.5 (6.1) NEMA 4X: 120-200kA - 14.6 (6.6), 300-400kA - 21.0 (9.5)		
Agency information	 Basic, Standard and Standard with Surge Counter configurations UL Listed 1449 3rd Edition File E316410 Guide VZCA, CSA Certified Notice 516 File 243397 Standard and Standard with Surge Counter configurations are also UL Recognized 1283 5th Edition File E316410 Guide VZCA2, CSA Component Acceptance Std. C22.2 No. 8-M1986 File 243397 		
Seismic withstand capability	Meets or exceeds the requirements specific to I.B.C. 2006, C.B.C 2007 and U.B.C Zone 4		
	10 Years (see warranty statement 3A1502 for details at www.cooperbussmann.com/Surge)		

6.0 Catalog Number System

Table 15. BSPD part number system

All possible combinations of the BSPD attributes are available for ordering.



1 = Basic

Green and red LEDs per phase to indicate protection status

Green and red LEDs on Wye units to indicate protection status of the Neutral-to-Ground mode

2 = Standard

Green and red LEDs per phase to indicate protection status

Green and red LEDs on Wye units to indicate protection status of the Neutral-to-Ground mode Audible alarm with Silence button

Form C contact relay. See Table 3, Specifications

EMI/RFI filtering providing up to 50dB of noise attenuation from 10kHz to 100MHz

3 = Standard With Surge Counter

Green and red LEDs per phase to indicate protection status

Green and red LEDs on Wye units to indicate protection status of the Neutral-to-Ground mode Audible alarm with silence button

Form C contact relay

EMI/RFI filtering providing up to 50dB of noise attenuation from 10kHz to 100MHz

Surge counter with reset button

Technical support information

If you have any questions or need additional information, please contact the Eaton's Bussmann Business Application Engineers between the hours of 7:00 a.m. and 5:00 p.m. Central Time at 855-287-7626 (855-Bussmann) or by e-mailing FuseTech@Eaton.com.

The only controlled copy of this data sheet is the electronic read-only version located on the Eaton network drive. All other copies of this document are by definition uncontrolled. This bulletin is intended to clearly present comprehensive product data and provide technical information that will help the end user with design applications. Eaton reserves the right, without notice, to change design or construction of any products and to discontinue or limit distribution of any products. Eaton also reserves the right to change or update, without notice, any technical information contained in this bulletin. Once a product has been selected, it should be tested by the user in all possible applications.

Eaton 1000 Eaton Boulevard Cleveland, OH 44122 Eaton.com

Bussmann Division 114 Old State Road Ellisville, MO 63021 United States Eaton.com/bussmannseries

© 2017 Eaton All Rights Reserved Printed in USA Publication No. 10209 — BU-SB14678 April 2017

Eaton and Bussmann are valuable trademarks of Eaton in the US and other countries. You are not permitted to use the Eaton trademarks without prior written consent of Eaton.

CSA is a registered trademark of the Canadian Standards Group.

UL is a registered trademark of the Underwriters Laboratories, Inc.

For Eaton's Bussmann series product information, call 1-855-287-7626 or visit: Eaton.com/bussmannseries

Follow us on social media to get the latest product and support information.











