

Chipsmall Limited consists of a professional team with an average of over 10 year of expertise in the distribution of electronic components. Based in Hongkong, we have already established firm and mutual-benefit business relationships with customers from, Europe, America and south Asia, supplying obsolete and hard-to-find components to meet their specific needs.

With the principle of "Quality Parts, Customers Priority, Honest Operation, and Considerate Service", our business mainly focus on the distribution of electronic components. Line cards we deal with include Microchip, ALPS, ROHM, Xilinx, Pulse, ON, Everlight and Freescale. Main products comprise IC, Modules, Potentiometer, IC Socket, Relay, Connector. Our parts cover such applications as commercial, industrial, and automotives areas.

We are looking forward to setting up business relationship with you and hope to provide you with the best service and solution. Let us make a better world for our industry!



Contact us

Tel: +86-755-8981 8866 Fax: +86-755-8427 6832

Email & Skype: info@chipsmall.com Web: www.chipsmall.com

Address: A1208, Overseas Decoration Building, #122 Zhenhua RD., Futian, Shenzhen, China









One-pole IEC Class II surge arresters for TN and TT systems





Catalog symbols:

- BSPM_TN
- BSPM_TNR
- BSPG_NPE
- BSPG_NPER

Description:

Eaton's Bussmann™ series one-pole IEC Class II modular surge arresters for TN and TT systems feature local easyID™ visual status indication and optional remote contact signaling. The unique module locking system fixes the protection module to the base. Modules can be easily replaced without tools by simply depressing the release buttons. Integrated mechanical coding between the base and protection module ensures against installing an incorrect replacement module.

TN system arresters

The features of these single-pole devices are for use as a single device or in combination with other devices.

TT System Arrester

Provides a current arresting means between neutral conductor and protective conductor in TT systems, this device helps ensure fulfilling the requirements for protection of personnel and equipment in "3+1" and "1+1" circuits.

Optional remote contact signaling

The three-pole terminal remote contact signaling option has a floating changeover contact for use as a break or make contact, according to circuit concept.

Specifications:

System volts

- 275
- 320
- 385
- 440
- 600

Systems types

- TN
- TT

Agency information

- CE
- CSA (420V, 500V TT/TN and 585V TN systems)
- KEMA
- RoHS compliant

Mounting

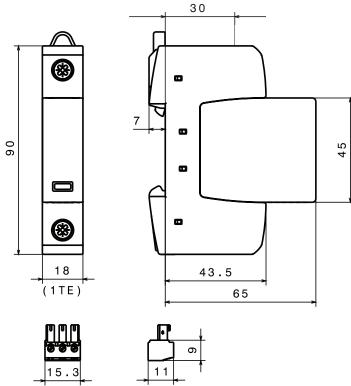
• 35mm DIN-Rail

Warranty

· Five years



Dimensions - mm:



Shown with optional remote contact signaling.

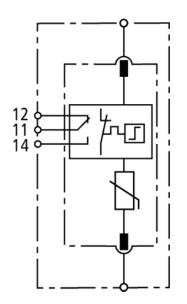
Module circuit diagrams:

Shown with optional remote contact signaling

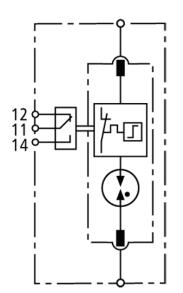


¬□ Thermal disconnector

Gas discharge tube (single)



BSPM1275TN(R) BSPM1320TN(R) BSPM1385TN(R) BSPM1440TN(R) BSPM1600TN(R)



BSPG1255NPE(R)

Ordering information:

System voltage (50-60Hz) / poles		230V/1	230V/1	230V/1	400V/1	480V/1	230V/1*
Max. Continuous Operating Voltage (MCOV) $\left[\text{U}_{\text{c}} \right]$ AC (50-60Hz)		275V	320V	385V	440V	600V	255V
Catalog numbers (base + modules)	W/O remote signaling	BSPM1275TN	BSPM1320TN	BSPM1385TN	BSPM1440TN	BSPM1600TN	BSPG1255NPE
	W/ remote signaling	BSPM1275TNR	BSPM1320TNR	BSPM1385TNR	BSPM1440TNR	BSPM1600TNR	BSPG1255NPER
Replacement modules		BPM275IEC	BPM320IEC	BPM385IEC	BPM440IEC	BPM600IEC	BPG255NPE
Specifications							
Line system type		TN /TT	TN /TT	TN /TT	TN	TN	TT
Max. continuous operating DC voltage [U	ار]	350V	420V	500V	585V	600V	_
Voltage protection level [U _p]		≤ 1.5kV	≤ 1.5kV	≤ 1.75kV	≤ 2kV	≤ 2.5kV	≤ 1.5kV
	at 5kA	≤ 1kV	≤ 1.2kV	≤ 1.35kV	≤ 1.7kV	≤ 2kV	_
Max. mains-side overcurrent protection		125A gG	125A gG	125A gG	125A gG	100A gG	_
Short-circuit withstand capability for max overcurrent protection (I _{SCCR})	. mains-side	50kA _{rms}	25kA _{rms}	25kA _{ms}	25kA _{rms}	25kA _{rms}	_
Temporary Overvoltage (TOV) [U _T]	Withstand	335V / 5 sec.	335V / 5 sec.	440V / 120 min.	580V / 5 sec.	700V / 5 sec.	1200V / 200 ms
	Safe failure	440V / 120 min.	440V / 120 min.	_	765V / 120 min.	915V / 120 min.	_
Response time [t _A]		≤ 25 ns	≤ 25 ns	≤ 25 ns	≤ 25 ns	≤ 25 ns	≤ 100 ns
Follow current extinguishing capability [I _{fi}]		_	_	_	_	_	100A _{rms}
Lightning impulse current (10/350µs) [I _{imp}]		_	_	_	_	_	12kA
Nominal discharge current (8/20µs) [In]		20kA	20kA	20kA	20kA	15kA	20kA
Max. Discharge current (8/20μs) [I _{max}]		40kA	40kA	40kA	40kA	30kA	40kA
Agency information		KEMA	KEMA, CSA	KEMA, CSA	KEMA, CSA	KEMA, CSA	KEMA
Capacity		1 mod., DIN 4388	30				
SPD according to		EN 61643-11 Type 2, IEC 61643-11 Class II					
Operating environment [T _U]		-40°C to +80°C, 5% to 95% RH					
Operating state/fault indication		Green (good) / Red (replace)					
Number of ports		1					
Cross-sectional area	Min.	1.5mm²/14AWG solid/flexible					
	Max.	35mm²/2AWG stranded — 25mm²/4AWG flexible					
Mounting		35mm DIN-Rail p	er EN 60715				
Enclosure material		Thermoplastic, U	L 94V0				
Location category		Indoor					
Degree of protection		IP20					
Product warranty		Five years**					
Remote contact signaling							
Contact signaling type		Changeover cont	act				
Switching capacity (volts/amps)	AC	250V/0.5A					
Switching capacity (voits/amps)	DC	250V/0.1A; 125V/0.2A; 75V/0.5A					
Conductor ratings and cross-sectional area		60/75°C max. 1.5mm²/14AWG solid/flexible					
Ordering information		Order from catalo	og numbers above				

Recommended Bussmann series back up fuses

	TT / TN system NH fuse catalog numbers			
DIN fuse size	275, 320, 385, 440V	600V		
00	125NHG00B	100NHG00B-690		
0	125NHG0B	_		
01	125NHG01B	_		
1	125NHG1B	100NHG1B-690		
02	125NHG02B	_		

^{*} N-PE surge arrester for location between neutral conductor and protective conductor in TT systems.

** See Eaton Bussmann series SPD limited warranty statement (3A1502) for details at www.cooperbussmann.com/surge.

The only controlled copy of this data sheet is the electronic read-only version located on the Eaton network drive. All other copies of this document are by definition uncontrolled. This bulletin is intended to clearly present comprehensive product data and provide technical information that will help the end user with design applications. Eaton reserves the right, without notice, to change design or construction of any products and to discontinue or limit distribution of any products. Eaton also reserves the right to change or update, without notice, any technical information contained in this bulletin. Once a product has been selected, it should be tested by the user in all possible applications.

KEMA

Faton

1000 Eaton Boulevard Cleveland, OH 44122 Eaton.com

Bussmann Division 114 Old State Road Ellisville, MO 63021 United States Eaton.com/bussmannseries

© 2015 Eaton All Rights Reserved Printed in USA Publication No. 1166 — BU-SB15XXX December 2015

Eaton, Bussmann and easyID are valuable trademarks of Eaton in the U.S. and other countries. You are not permitted to use the Eaton trademarks without prior written consent of Eaton. For Eaton's Bussmann series product information, call 1-855-287-7626 or visit: Eaton.com/bussmannseries

Follow us on social media to get the latest product and support information.











