imall

Chipsmall Limited consists of a professional team with an average of over 10 year of expertise in the distribution of electronic components. Based in Hongkong, we have already established firm and mutual-benefit business relationships with customers from, Europe, America and south Asia, supplying obsolete and hard-to-find components to meet their specific needs.

With the principle of "Quality Parts, Customers Priority, Honest Operation, and Considerate Service", our business mainly focus on the distribution of electronic components. Line cards we deal with include Microchip, ALPS, ROHM, Xilinx, Pulse, ON, Everlight and Freescale. Main products comprise IC, Modules, Potentiometer, IC Socket, Relay, Connector. Our parts cover such applications as commercial, industrial, and automotives areas.

We are looking forward to setting up business relationship with you and hope to provide you with the best service and solution. Let us make a better world for our industry!



Contact us

Tel: +86-755-8981 8866 Fax: +86-755-8427 6832 Email & Skype: info@chipsmall.com Web: www.chipsmall.com Address: A1208, Overseas Decoration Building, #122 Zhenhua RD., Futian, Shenzhen, China





Is Now Part of



ON Semiconductor®

To learn more about ON Semiconductor, please visit our website at <u>www.onsemi.com</u>

ON Semiconductor and the ON Semiconductor logo are trademarks of Semiconductor Components Industries, LLC dba ON Semiconductor or its subsidiaries in the United States and/or other countries. ON Semiconductor owns the rights to a number of patents, trademarks, copyrights, trade secrets, and other intellectual property. A listing of ON Semiconductor's product/patent coverage may be accessed at www.onsemi.com/site/pdf/Patent-Marking.pdf. ON Semiconductor reserves the right to make changes without further notice to any products herein. ON Semiconductor makes no warranty, representation or guarantee regarding the suitability of its products for any particular purpose, nor does ON Semiconductor assume any liability arising out of the application or use of any product or circuit, and specifically disclaims any and all liability, including without limitation special, consequential or incidental damages. Buyer is responsible for its products and applications using ON Semiconductor dates sheds, regardless of any support or applications information provided by ON Semiconductor. "Typical" parameters which may be provided in ON Semiconductor dates sheds and/or specifications can and do vary in different applications and actual performance may vary over time. All operating parameters, including "Typicals" must be validated for each customer application by customer's technical experts. ON Semiconductor does not convey any license under its patent rights of others. ON Semiconductor products are not designed, intended, or authorized for use on similar classification in a foreign jurisdiction or any devices intended for implantation in the human body. Should Buyer purchase or use ON Semiconductor and its officers, employees, subsidiaries, affliates, and distributors harmless against all claims, costs, damages, and expenses, and reasonable attorney fees arising out or i, directly or indirectly, any claim of personal injury or death associated with such unintended or unauthorized use, even if such claim alleges that ON Semiconduc



February 2013

BSS84 P-Channel Enhancement Mode Field-Effect Transistor

Features

- -0.13 A, -50 V, R_{DS(ON)} = 10 Ω at V_{GS} = -5 V
- Voltage-Controlled P-Channel Small-Signal Switch
- High-Density Cell Design for Low R_{DS(ON)}
- High Saturation Current



Description

This P-channel enhancement-mode field-effect transistor is produced using Fairchild's proprietary, high cell density, DMOS technology. This very high density process minimizes on-state resistance and to provide rugged and reliable performance and fast switching. The BSS84 can be used, with a minimum of effort, in most applications requiring up to 0.13 A DC and can deliver current up to 0.52 A. This product is particularly suited to low-voltage applications requiring а low-current high-side switch.

Absolute Maximum Ratings

Stresses exceeding the absolute maximum ratings may damage the device. The device may not function or be operable above the recommended operating conditions and stressing the parts to these levels is not recommended. In addition, extended exposure to stresses above the recommended operating conditions may affect device reliability. The absolute maximum ratings are stress ratings only. Values are at T_A = 25°C unless otherwise noted.

Symbol	Parameter		Ratings	Unit
V_{DSS}	Drain-Source Voltage		-50	V
V _{GSS}	Gate-Source Voltage		±20	V
I _D	Drain Current ⁽¹⁾	Continuous	-0.13	A
		Pulsed	-0.52	A
P	Maximum Power Dissipation ⁽¹⁾		0.36	W
PD	Derate Above 25°C		2.9	mW / °C
T _J , T _{STG}	Operating and Storage Junction Temperature Range		-55 to +150	°C
TL	Maximum Lead Tempera		300	°C
١L	Purposes, 1/16" from Ca	se for 10 Seconds	300	C

Thermal Characteristics

R _{0JA}	Thermal Resistance, Junction-to-Ambient ⁽¹⁾	350	°C/W
Notor			

1. R_{0.JA} is the sum of the junction-to-case and case-to-ambient thermal resistance where the case thermal reference is defined as the solder mounting surface of the drain pins. R_{0JA} is guaranteed by design, while R_{0JA} is determined by the user's board design.

a) 350°C/W when mounted on a minimum pad

Scale 1: 1 on letter-size paper.

Package Marking and Ordering Information

Device Marking	Device	Reel Size	Tape width	Quantity
SP	BSS84	7"	8mm	3000

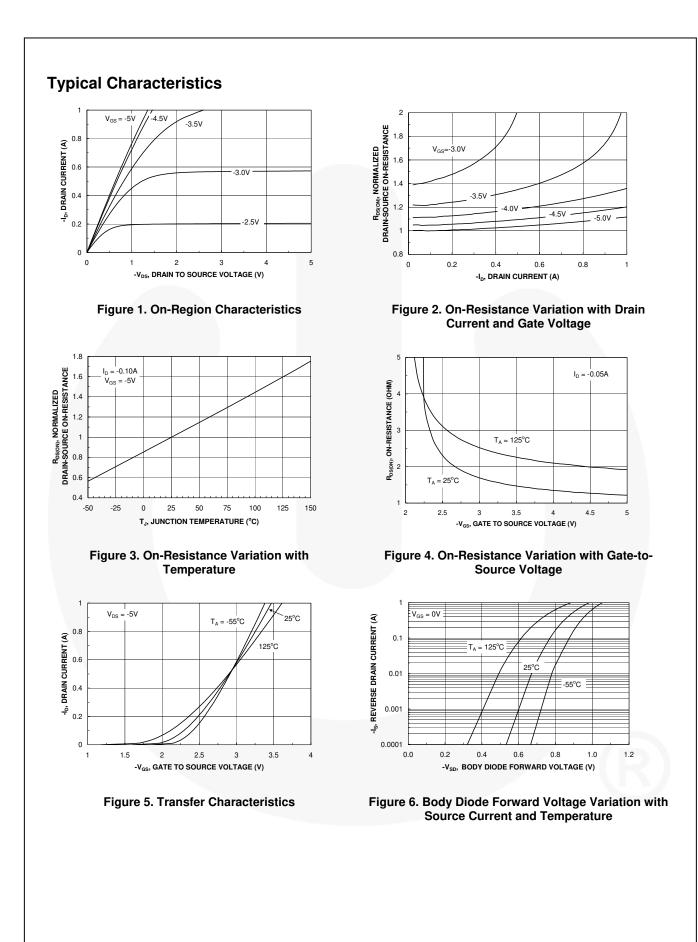
Electrical Characteristics⁽²⁾

Symbol	Parameter	Conditions	Min.	Тур.	Max.	Unit
Off Chara	acteristics					
BV _{DSS}	Drain-Source Breakdown Voltage	$V_{GS} = 0 V, I_D = -250 \mu A$	-50			V
ΔBV_{DSS}	Breakdown Voltage Temperature	$I_{\rm D} = -250 \ \mu \text{A},$				
	Coefficient	Referenced to 25°C		-48		mV / ℃
		$V_{DS} = -50 \text{ V}, V_{GS} = 0 \text{ V}$			-15	μA
IDSS	Zero Gate Voltage Drain Current	$V_{DS} = -50 \text{ V}, V_{GS} = 0 \text{ V},$			-	
		$T_J = 125^{\circ}C$			-60	μA
I _{GSS}	Gate–Body Leakage.	$V_{GS}=\pm 20~V,~V_{DS}=0~V$			±10	nA
BV _{DSS}	Drain–Source Breakdown Voltage	$V_{GS} = 0 V$, $I_D = -250 \mu A$	-50			V
On Chara	acteristics ⁽²⁾					
V _{GS(th)}	Gate Threshold Voltage	$V_{DS} = V_{GS}, I_D = -1 \text{ mA}$	-0.8	-1.7	-2	V
V _{GS(TH)}	Gate Threshold Voltage	$I_D = -1 \text{ mA},$		0		
T _J	Temperature Coefficient	Referenced to 25℃		3		mV / ℃
		$V_{GS} = -5 V, I_D = -0.10 A$		1.2	10.0	Ω
Broken	Static Drain–Source On–Resistance	$V_{GS} = -5 V$, $I_D = -0.10 A$,		1.9		Ω
		$T_{\rm J} = 125^{\circ}{\rm C}$			17.0	
I _{D(on)}	On-State Drain Current	$V_{GS} = -5 V, V_{DS} = -10 V$	-0.6			Α
g fs	Forward Transconductance	$V_{DS} = -25 V$, $I_D = -0.10 A$	0.05	0.60		S
Dynamic	Characteristics					
CISS	Input Capacitance	$V_{DS} = -25 V$,		73		pF
Coss	Output Capacitance	$V_{GS} = 0 V,$		10		pF
C _{RSS}	Reverse Transfer Capacitance	f = 1.0 MHz		5		pF
RG	Gate Resistance	$V_{GS} = -15 \text{ mV}, \text{ f} = 1.0 \text{ MHz}$		9		Ω
Switchin	g Characteristics ⁽²⁾					
t _{d(on)}	Turn–On Delay			2.5	5.0	ns
tr	Turn–On Rise Time	$V_{DD} = -30 \text{ V}, \text{ I}_{D} = -0.27 \text{ A},$		6.3	13.0	ns
t _{d(off)}	Turn-Off Delay	$V_{GS} = -10 \text{ V}, \text{ R}_{GEN} = 6$		10	20	ns
t _f	Turn–Off Fall Time			4.8	9.6	ns
Q _a	Total Gate Charge			0.9	1.3	nC
Q _{qs}	Gate-Source Charge	$V_{DS} = -25 V, I_D = -0.10 A,$		0.2		nC
Q _{gd}	Gate-Drain Charge	$V_{GS} = -5 V$		0.3		nC
Drain-So	urce Diode Characteristics and	Maximum Ratings	/			
Is	Maximum Continuous Drain-Source	Diode Forward Current			-0.13	А
V _{SD}	Drain-Source Diode Forward Voltage	$V_{GS} = 0 V, I_S = -0.26 A^{(2)}$		-0.8	-1.2	V
t _{RR}	Diode Reverse-Recovery Time	I _F = -0.1 A,		10		ns
Q _{BB}	Diode Reverse-Recovery Charge	$d_{iF} / d_t = 100 \text{ A} / \mu \text{s}^{(2)}$		3	/	nC

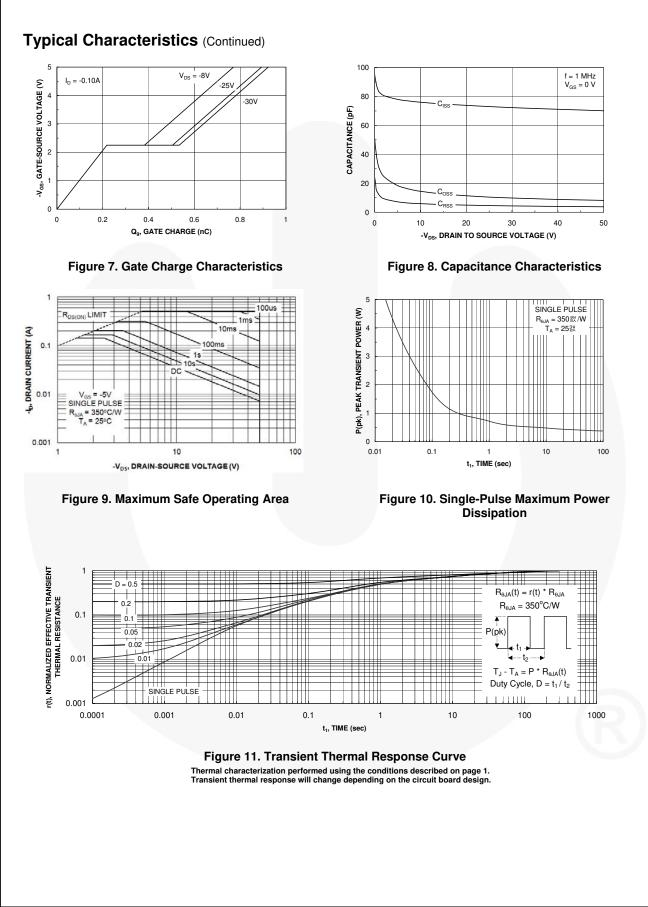
BSS84 — P-Channel Enhancement Mode Field-Effect Transistor

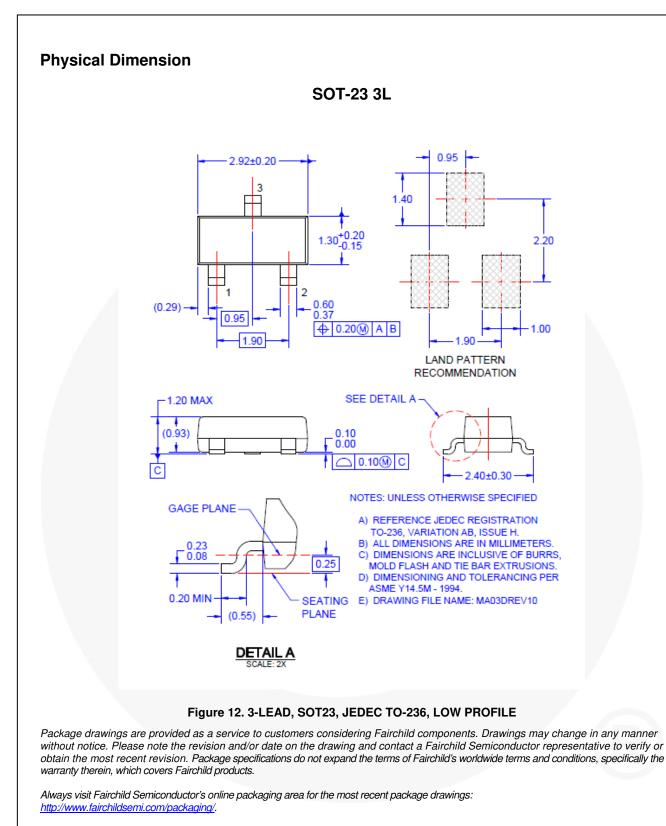
Note:

2. Pulse Test: Pulse Width \leq 300 μ s, Duty Cycle \leq 2.0%.



BSS84 — P-Channel Enhancement Mode Field-Effect Transistor





For current tape and reel specifications, visit Fairchild Semiconductor's online packaging area: <u>http://www.fairchildsemi.com/packaging/tr/SOT23-3L_tr.pdf</u>.

FAIRCHILD

SEMICONDUCTOR

TRADEMARKS

The following includes registered and unregistered trademarks and service marks, owned by Fairchild Semiconductor and/or its global subsidiaries, and is not intended to be an exhaustive list of all such trademarks.

2Cool™ AccuPower™ AX-CAP® BitSiC™ Build it Now™ CorePLUS™ CorePOWER™ **CROSSVOLT™** CTL™ Current Transfer Logic™ DEUXPEED[®] Dual Cool™ EcoSPARK[®] EfficientMax™ ESBC™ R F Fairchild®

Fairchild Semiconductor[®] FACT_Quiet Series™ FAST® FastvCore™ FETBench™

F-PFS™ FRFET® Global Power Resource[™] GreenBridge™ Green FPS™ Green FPS™ e-Series™ Gmax™ GTO™ IntelliMAX™ ISOPLANAR™ Making Small Speakers Sound Louder and Better™ MegaBuck™ MICROCOUPLER™ MicroFET™ MicroPak™ MicroPak2™ MillerDrive™ MotionMax™ mWSaver™ OptoHiT™ **OPTOLOGIC[®] OPTOPLANAR[®]**

FPS™

PowerTrench[®] PowerXS™ Programmable Active Droop™ OFET QS™ Quiet Series™ RapidConfigure™ ⊃™ Saving our world, 1mW/W/kW at a time™ SignalWise™ SmartMax™ SMART START™ Solutions for Your Success™ SPM[®] STEALTH™ SuperFET[®] SuperSOT™-3 SuperSOT™-6 SuperSOT™-8 SupreMOS[®] SyncFET™

Sync-Lock™ GENERAL®*

TinyBoost™ TinyBuck™ TinyCalc™ TinyLogic® TINYOPTO™ TinyPower™ TinyPWM™ TinyWire™ TranSiC™ TriFault Detect™ TRUECURRENT®*



UHC[®] Ultra FRFET™ UniFFT™ **VCX™** VisualMax™ VoltagePlus™ XS™

* Trademarks of System General Corporation, used under license by Fairchild Semiconductor.

DISCLAIMER

FACT

FAIRCHILD SEMICONDUCTOR RESERVES THE RIGHT TO MAKE CHANGES WITHOUT FURTHER NOTICE TO ANY PRODUCTS HEREIN TO IMPROVE RELIABILITY, FUNCTION, OR DESIGN. FAIRCHILD DOES NOT ASSUME ANY LIABILITY ARISING OUT OF THE APPLICATION OR USE OF ANY PRODUCT OR CIRCUIT DESCRIBED HEREIN: NEITHER DOES IT CONVEY ANY LICENSE UNDER ITS PATENT RIGHTS. NOR THE RIGHTS OF OTHERS. THESE SPECIFICATIONS DO NOT EXPAND THE TERMS OF FAIRCHILD'S WORLDWIDE TERMS AND CONDITIONS. SPECIFICALLY THE WARRANTY THEREIN. WHICH COVERS THESE PRODUCTS.

LIFE SUPPORT POLICY

FAIRCHILD'S PRODUCTS ARE NOT AUTHORIZED FOR USE AS CRITICAL COMPONENTS IN LIFE SUPPORT DEVICES OR SYSTEMS WITHOUT THE EXPRESS WRITTEN APPROVAL OF FAIRCHILD SEMICONDUCTOR CORPORATION.

As used herein

- 1. Life support devices or systems are devices or systems which, (a) are intended for surgical implant into the body or (b) support or sustain life, and (c) whose failure to perform when properly used in accordance with instructions for use provided in the labeling, can be reasonably expected to result in a significant injury of the user.
- 2. A critical component in any component of a life support, device, or system whose failure to perform can be reasonably expected to cause the failure of the life support device or system, or to affect its safety or effectiveness.

ANTI-COUNTERFEITING POLICY

Fairchild Semiconductor Corporation's Anti-Counterfeiting Policy. Fairchild's Anti-Counterfeiting Policy is also stated on our external website, www.fairchildsemi.com, under Sales Support.

Counterfeiting of semiconductor parts is a growing problem in the industry. All manufacturers of semiconductor products are experiencing counterfeiting of their parts. Customers who inadvertently purchase counterfeit parts experience many problems such as loss of brand reputation, substandard performance, failed applications, and increased cost of production and manufacturing delays. Fairchild is taking strong measures to protect ourselves and our customers from the proliferation of counterfeit parts. Fairchild strongly encourages customers to purchase Fairchild parts either directly from Fairchild or from Authorized Fairchild Distributors who are listed by country on our web page cited above. Products customers buy either from Fairchild directly or from Authorized Fairchild Distributors are genuine parts, have full traceability, meet Fairchild's quality standards for handling and storage and provide access to Fairchild's full range of up-to-date technical and product information. Fairchild and our Authorized Distributors will stand behind all warranties and will appropriately address any warranty issues that may arise. Fairchild will not provide any warranty coverage or other assistance for parts bought from Unauthorized Sources. Fairchild is committed to combat this global problem and encourage our customers to do their part in stopping this practice by buying direct or from authorized distributors.

PRODUCT STATUS DEFINITIONS

Datasheet Identification	Product Status	Definition
Advance Information	Formative / In Design	Datasheet contains the design specifications for product development. Specifications may change in any manner without notice.
Preliminary	First Production	Datasheet contains preliminary data; supplementary data will be published at a later date. Fairchild Semiconductor reserves the right to make changes at any time without notice to improve design.
No Identification Needed	Full Production	Datasheet contains final specifications. Fairchild Semiconductor reserves the right to make changes at any time without notice to improve the design.
Obsolete	Not In Production	Datasheet contains specifications on a product that is discontinued by Fairchild Semiconductor. The datasheet is for reference information only.
		Rev. [64

ON Semiconductor and are trademarks of Semiconductor Components Industries, LLC dba ON Semiconductor or its subsidiaries in the United States and/or other countries. ON Semiconductor owns the rights to a number of patents, trademarks, copyrights, trade secrets, and other intellectual property. A listing of ON Semiconductor's product/patent coverage may be accessed at <u>www.onsemi.com/site/pdf/Patent-Marking.pdf</u>. ON Semiconductor reserves the right to make changes without further notice to any products herein. ON Semiconductor makes no warranty, representation or guarantee regarding the suitability of its products for any particular purpose, nor does ON Semiconductor assume any liability arising out of the application or use of any product or circuit, and specifically disclaims any and all liability, including without limitation special, consequential or incidental damages. Buyer is responsible for its products and applications using ON Semiconductor products, including compliance with all laws, regulations and safety requirements or standards, regardless of any support or applications information provided by ON Semiconductor. "Typical" parameters which may be provided in ON Semiconductor data sheets and/or specifications can and do vary in different applications and actual performance may vary over time. All operating parameters, including "Typicals" must be validated for each customer application by customer's technical experts. ON Semiconductor does not convey any license under its patent rights of others. ON Semiconductor products are not designed, intended, or authorized for use as a critical component in life support systems or any FDA Class 3 medical devices or medical devices with a same or similar classification in a foreign jurisdiction or any devices intended for implantation in the human body. Should Buyer purchase or use ON Semiconductor has against all claims, costs, damages, and expenses, and reasonable attorney fees arising out of, directly or indirectly, any claim of personal injury or death ass

PUBLICATION ORDERING INFORMATION

LITERATURE FULFILLMENT:

Literature Distribution Center for ON Semiconductor 19521 E. 32nd Pkwy, Aurora, Colorado 80011 USA Phone: 303-675-2175 or 800-344-3860 Toll Free USA/Canada Fax: 303-675-2176 or 800-344-3867 Toll Free USA/Canada Email: orderlit@onsemi.com N. American Technical Support: 800–282–9855 Toll Free USA/Canada Europe, Middle East and Africa Technical Support: Phone: 421 33 790 2910

Japan Customer Focus Center Phone: 81-3-5817-1050 ON Semiconductor Website: www.onsemi.com

Order Literature: http://www.onsemi.com/orderlit

For additional information, please contact your local Sales Representative

© Semiconductor Components Industries, LLC