

Chipsmall Limited consists of a professional team with an average of over 10 year of expertise in the distribution of electronic components. Based in Hongkong, we have already established firm and mutual-benefit business relationships with customers from, Europe, America and south Asia, supplying obsolete and hard-to-find components to meet their specific needs.

With the principle of "Quality Parts, Customers Priority, Honest Operation, and Considerate Service", our business mainly focus on the distribution of electronic components. Line cards we deal with include Microchip, ALPS, ROHM, Xilinx, Pulse, ON, Everlight and Freescale. Main products comprise IC, Modules, Potentiometer, IC Socket, Relay, Connector. Our parts cover such applications as commercial, industrial, and automotives areas.

We are looking forward to setting up business relationship with you and hope to provide you with the best service and solution. Let us make a better world for our industry!



Contact us

Tel: +86-755-8981 8866 Fax: +86-755-8427 6832

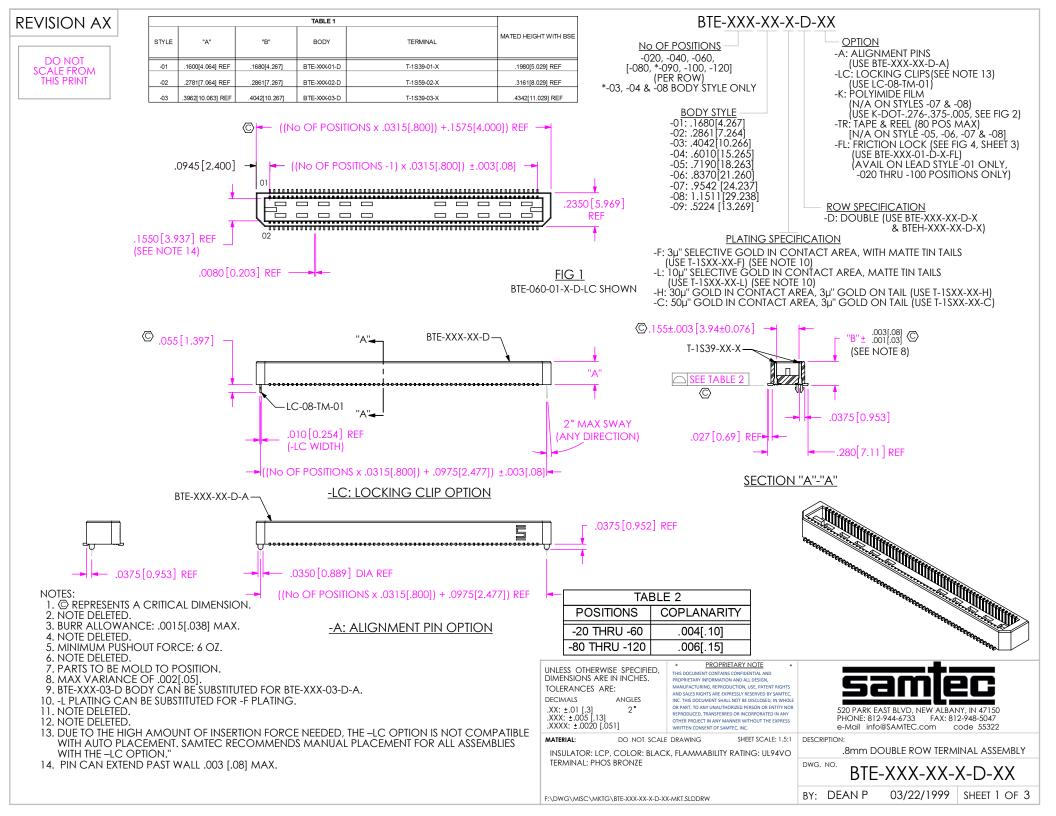
Email & Skype: info@chipsmall.com Web: www.chipsmall.com

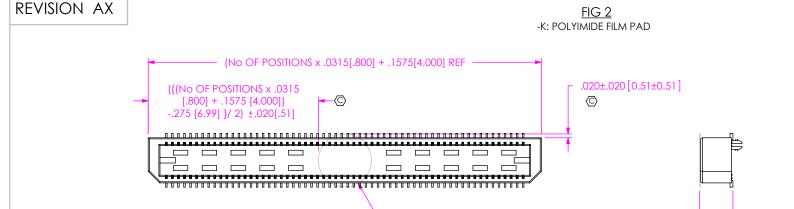
Address: A1208, Overseas Decoration Building, #122 Zhenhua RD., Futian, Shenzhen, China











 $\emptyset.276[7.01]$

TABLE 3				
STYLE	"R"			
-01	.173 4.39			
-02	.291 7.39			
-03	.409 10.39			
-04	.606 15.39			
-05	.724 18.39			
-06	.842 21.39			
-09	.527 13.40			

PACKAGING VIEW

[PARTS NEED TO BE LOADED PER PACKAGING VIEWS]
[-05 LEADSTYLE PARTS WITH KAPTON TO BE
LOADED WITH KAPTON RESTING ON THE TUBE RIBS].

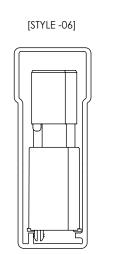
[STYLES -04, -05 & -09]

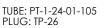
[STYLES -01, -02 & -03]

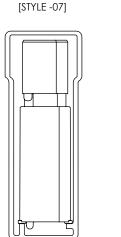
TUBE: PT-1-24-01-78

PLUG: TP-07

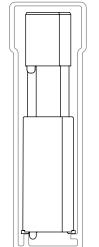
TUBE: PT-1-24-01-98 PLUG: TP-26







TUBE: PT-1-24-02-104 PLUG: TP-26



[STYLE -08]

TUBE: PT-1-24-01-104 PLUG: TP-26

PACKAGING TABLE					
STYLE	PACKAGING TUBE	PLUG			
-01		TP-07			
-02	PT-1-24-01-78				
-03					
-04	PT-1-24-01-98				
-05	1 1-1-2-1-90	TP-26			
-06	PT-1-24-01-105				
-07	PT-1-24-02-104				
-08	PT-1-24-01-104				

PT-1-24-01-98

F:\DWG\MISC\MKTG\BTE-XXX-XX-X-D-XX-MKT.SLDDRW

TP-26

* PROPRIETARY NOTE THIS DOCUMENT CONTAINS CONFIDENTIAL AND

-09

PROPRIETARY INFORMATION AND ALL DESIGN,
MANUACTURING, REPODUCTION, USE, PATENT RIGHTS
AND SALES RIGHTS ARE EXPRESSLY RESERVED BY SAMTEC,
INC. THIS DOCUMENT SHALL NOT BE DISCLOSED, IN WHOLE
OF PART, TO ANY UNAUTHORIZED PERSON OR ENTITY NOR
REPRODUCED, TRANSFERBED OR INCORPORATED IN ANY
OTHER PROJECT IN ANY MANNER WITHOUT THE EXPRESS
WRITTEN CONSENT OF SAMTEC, INC.

DO NOT SCALE DRAWING

SHEET SCALE: 2:1



520 PARK EAST BLVD, NEW ALBANY, IN 47150 PHONE: 812-944-6733 FAX: 812-948-5047 e-Mail info@SAMTEC.com code 55322

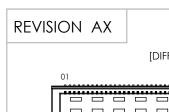
DESCRIPTION:

.8mm DOUBLE ROW TERMINAL ASSEMBLY

DWG. NO.

BTE-XXX-XX-X-D-XX

BY: DEAN P 03/22/1999 SHEET 2 OF 3



<u>FIG 3</u>

BTE-060-06-X-D-LC SHOWN [DIFFERENT AS SHOWN, OTHERWISE SAME AS FIG 1]

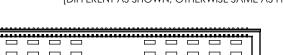
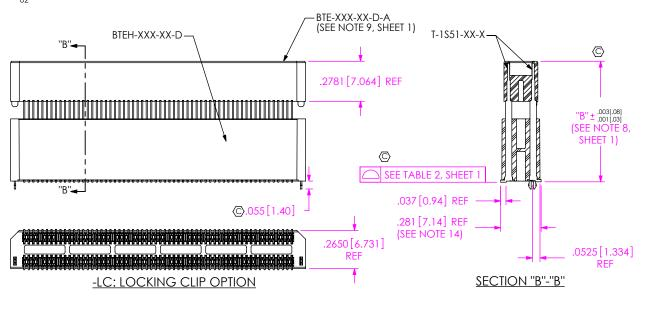
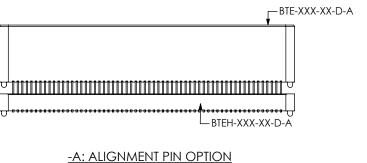


TABLE 4				MATED HEIGHT
"B"	TERMINAL	BOTTOM BODY	TOP BODY	WITH BSE
.6010[15.265]	T-1S41-04-X	BTEH-XXX-01-D-X	BTE-XXX-03-D-A	.634 [16.10] REF
.7190[18.263]	T-1S41-05-X	BTEH-XXX-01-D-X	BTE-XXX-03-D-A	.752 [19.10] REF
.8370[21.260]	T-1S51-06-X	BTEH-XXX-03-D-X	BTE-XXX-02-D-A	.867 [22.02] REF
.9542 [24.237]	T-1S61-21-F, T-1S61-21-L, T-1S61-21-H	BTEH-XXX-04-D-X	BTE-XXX-02-D-A	.9842 [25.00] REF
1.1511 [29.238]	T-1S61-22-X	BTEH-XXX-04-D-X	BTE-XXX-02-D-A	1.1811 [30.00] REF
.5224 [13.269]	T-1S60-09-X	BTEH-XXX-01-D-X	BTE-XXX-02-D-A	.551 [14.00] REF
	.6010[15.265] .7190[18.263] .8370[21.260] .9542 [24.237] 1.1511 [29.238]	"B" TERMINAL .6010[15.265] T-1S41-04-X .7190[18.263] T-1S41-05-X .8370[21.260] T-1S51-06-X .9542 [24.237] T-1S61-21-F, T-1S61-21-L, T-1S61-21-H 1.1511 [29.238] T-1S61-22-X	"B" TERMINAL BOTTOM BODY .6010[15.265] T-1S41-04-X BTEH-XXX-01-D-X .7190[18.263] T-1S41-05-X BTEH-XXX-01-D-X .8370[21.260] T-1S51-06-X BTEH-XXX-03-D-X .9542 [24.237] T-1S61-21-F, T-1S61-21-L, T-1S61-21-H BTEH-XXX-04-D-X 1.1511 [29.238] T-1S61-22-X BTEH-XXX-04-D-X	"B" TERMINAL BOTTOM BODY TOP BODY .6010[15.265] T-1S41-04-X BTEH-XXX-01-D-X BTE-XXX-03-D-A .7190[18.263] T-1S41-05-X BTEH-XXX-01-D-X BTE-XXX-03-D-A .8370[21.260] T-1S51-06-X BTEH-XXX-03-D-X BTE-XXX-02-D-A .9542 [24.237] T-1S61-21-F, T-1S61-21-L, T-1S61-21-H BTEH-XXX-04-D-X BTE-XXX-02-D-A 1.1511 [29.238] T-1S61-22-X BTEH-XXX-04-D-X BTE-XXX-02-D-A





[STYLE -04, -05, -06, -07, -08 & -09]

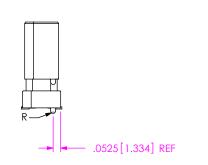
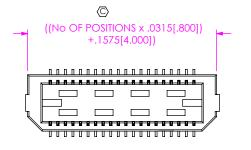
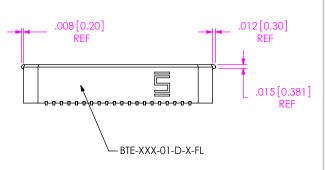


FIG 4 -FL OPTION BTE-020-01-X-D-FL SHOWN (AVAILABLE ON -01 LEAD STYLE ONLY, -020 THRU -100 POSITIONS ONLY) [DIFFERENT AS SHOWN, OTHERWISE SAME AS FIG 1]







DO NOT SCALE DRAWING

SHEET SCALE: 1.5:1



520 PARK EAST BLVD, NEW ALBANY, IN 47150 PHONE: 812-944-6733 FAX: 812-948-5047 e-Mail info@SAMTEC.com code 55322

DESCRIPTION:

.8mm DOUBLE ROW TERMINAL ASSEMBLY

03/22/1999 SHEET 3 OF 3

DWG. NO.

BY: DEAN P

BTE-XXX-XX-X-D-XX

F:\DWG\MISC\MKTG\BTE-XXX-XX-X-D-XX-MKT.SLDDRW