# imall

Chipsmall Limited consists of a professional team with an average of over 10 year of expertise in the distribution of electronic components. Based in Hongkong, we have already established firm and mutual-benefit business relationships with customers from, Europe, America and south Asia, supplying obsolete and hard-to-find components to meet their specific needs.

With the principle of "Quality Parts, Customers Priority, Honest Operation, and Considerate Service", our business mainly focus on the distribution of electronic components. Line cards we deal with include Microchip, ALPS, ROHM, Xilinx, Pulse, ON, Everlight and Freescale. Main products comprise IC, Modules, Potentiometer, IC Socket, Relay, Connector. Our parts cover such applications as commercial, industrial, and automotives areas.

We are looking forward to setting up business relationship with you and hope to provide you with the best service and solution. Let us make a better world for our industry!



## Contact us

Tel: +86-755-8981 8866 Fax: +86-755-8427 6832 Email & Skype: info@chipsmall.com Web: www.chipsmall.com Address: A1208, Overseas Decoration Building, #122 Zhenhua RD., Futian, Shenzhen, China



### **Standard ICs**

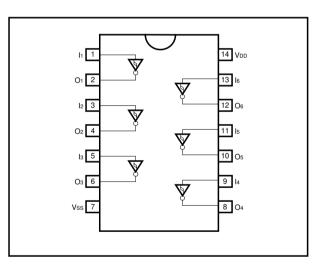
## Hex Schmitt trigger BU4584B / BU4584BF / BU4584BFV

The BU4584B, BU4584BF, and BU4584BFV are inverter-type Schmitt trigger circuits, with six circuits mounted on a single chip. These are ideal when enhanced noise immunity is required, and when wave form rectification circuits with slow rise or fall input times are involved.

4) High fan-out.

5) Direct drive of 2 L-TTL inputs and LS-TTL input.

- Features
- 1) Low power dissipation.
- 2) Wide range of operating power supply voltage.
- 3) High input impedance.
- Block diagram



#### Absolute maximum ratings (Vss = 0v, Ta = 25°C)

Parameter	Symbol	Limits	Unit
Power supply voltage	Vdd	- 0.3 ~ + 18	V
Power dissipation	Pd	1000 (DIP), 450 (SOP), 350 (SSOP)	mW
Operating temperature	Topr	- 40 ~ + 85	°C
Storage temperature	Tstg	– 55 ~ + 150	°C
Input voltage	VIN	$-0.3 \sim V_{DD} + 0.3$	V



#### Electrical characteristics

DC characteristics (unless otherwise noted, Vss = 0V,  $Ta = 25^{\circ}C$ )

Parameter	Symbol	Min.	Turn	Max.	Unit	Conditions		Measurement
			Тур.			Vdd (V)	Conditions	circuit
Input high level voltage	ViH	3.5	—	—	V	5		_
		7.0	—	—		10		
		11.0	_	—		15		
Input low level voltage	VIL		_	1.5	v	5		
			_	3.0		10		
			_	4.0		15		
Input high level current	Ін	_	_	0.3	μA	15	Vін = 15V	
Input low level current	١L	_	_	- 0.3	μA	15	VIL = 0V	1
		4.95	_	—		5		Fig.1
Output high level voltage	Vон	9.95	_	_	V	10	lo = 0mA	
		14.95	_			15		
Output low level voltage	Vol	_	_	0.05	v	5	lo = 0mA	
		_	_	0.05		10		
		_	_	0.05		15		
Output high level current	Іон	- 0.44	_		mA	5	Vон = 4.6V	
		- 1.1	_	_		10	Vон = 9.5V	
		- 3.0	_	_		15	Vон = 13.5V	
Output low level current	lol	0.44	_		mA	5	Vol = 0.4V	
		1.1	_			10	Vol = 0.5V	
		3.0	_	_		15	Vol = 1.5V	
Static current consumption	loo	_	_	1	μA	5		_
		_	_	2		10		
		_	_	4		5		
Hysteresis voltage	Vн	0.15	_	0.6	v	5		Fig.1
		0.25	_	1.0		10		
		0.40	_	1.5		15		

Switching characteristics (unless otherwise noted, Ta = 25°C, Vss = 0 V, CL = 50pF)

Parameter	Symbol	Min.	Тур.	Max.	Unit	Vdd (V)	Conditions	Measurement circuit
Output rise time	tтıн	—	100	_	ns	5		Fig.2
		—	50	—		10		
		—	40	—		15		
Output fall time	t⊤н∟	—	100	—	ns	5		Fig.2
		—	50	—		10		
		—	40	—		15		
Propagation delay time, "L" to "H"	tрін	—	125	—	ns	5		Fig.2
		—	60	—		10		
		—	50	—		15		
Propagation delay time, "H" to "L"	tph∟	—	125	_	ns	5		Fig.2
		—	60	_		10		
		—	50			15		



Measurement circuits

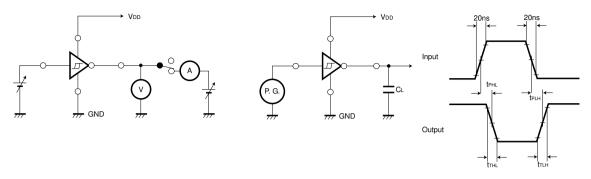


Fig.1 DC characteristics

Fig.2 Switching characteristics

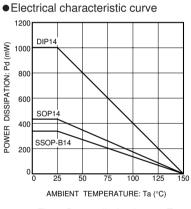
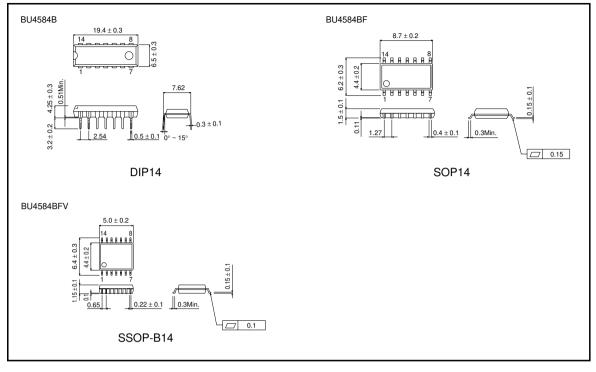


Fig.3 Power dissipation vs. Ta



#### • External dimensions (Units: mm)



#### Notes

- No technical content pages of this document may be reproduced in any form or transmitted by any means without prior permission of ROHM CO.,LTD.
- The contents described herein are subject to change without notice. The specifications for the product described in this document are for reference only. Upon actual use, therefore, please request that specifications to be separately delivered.
- Application circuit diagrams and circuit constants contained herein are shown as examples of standard use and operation. Please pay careful attention to the peripheral conditions when designing circuits and deciding upon circuit constants in the set.
- Any data, including, but not limited to application circuit diagrams information, described herein
  are intended only as illustrations of such devices and not as the specifications for such devices. ROHM
  CO.,LTD. disclaims any warranty that any use of such devices shall be free from infringement of any
  third party's intellectual property rights or other proprietary rights, and further, assumes no liability of
  whatsoever nature in the event of any such infringement, or arising from or connected with or related
  to the use of such devices.
- Upon the sale of any such devices, other than for buyer's right to use such devices itself, resell or otherwise dispose of the same, no express or implied right or license to practice or commercially exploit any intellectual property rights or other proprietary rights owned or controlled by
- ROHM CO., LTD. is granted to any such buyer.
- Products listed in this document use silicon as a basic material.
   Products listed in this document are no antiradiation design.

The products listed in this document are designed to be used with ordinary electronic equipment or devices (such as audio visual equipment, office-automation equipment, communications devices, electrical appliances and electronic toys).

Should you intend to use these products with equipment or devices which require an extremely high level of reliability and the malfunction of with would directly endanger human life (such as medical instruments, transportation equipment, aerospace machinery, nuclear-reactor controllers, fuel controllers and other safety devices), please be sure to consult with our sales representative in advance.

About Export Control Order in Japan

Products described herein are the objects of controlled goods in Annex 1 (Item 16) of Export Trade Control Order in Japan.

In case of export from Japan, please confirm if it applies to "objective" criteria or an "informed" (by MITI clause) on the basis of "catch all controls for Non-Proliferation of Weapons of Mass Destruction.