

Chipsmall Limited consists of a professional team with an average of over 10 year of expertise in the distribution of electronic components. Based in Hongkong, we have already established firm and mutual-benefit business relationships with customers from, Europe, America and south Asia, supplying obsolete and hard-to-find components to meet their specific needs.

With the principle of "Quality Parts, Customers Priority, Honest Operation, and Considerate Service", our business mainly focus on the distribution of electronic components. Line cards we deal with include Microchip, ALPS, ROHM, Xilinx, Pulse, ON, Everlight and Freescale. Main products comprise IC, Modules, Potentiometer, IC Socket, Relay, Connector. Our parts cover such applications as commercial, industrial, and automotives areas.

We are looking forward to setting up business relationship with you and hope to provide you with the best service and solution. Let us make a better world for our industry!



### Contact us

Tel: +86-755-8981 8866 Fax: +86-755-8427 6832

Email & Skype: info@chipsmall.com Web: www.chipsmall.com

Address: A1208, Overseas Decoration Building, #122 Zhenhua RD., Futian, Shenzhen, China









#### Important notice

Dear Customer,

On 7 February 2017 the former NXP Standard Product business became a new company with the tradename **Nexperia**. Nexperia is an industry leading supplier of Discrete, Logic and PowerMOS semiconductors with its focus on the automotive, industrial, computing, consumer and wearable application markets

In data sheets and application notes which still contain NXP or Philips Semiconductors references, use the references to Nexperia, as shown below.

Instead of <a href="http://www.nxp.com">http://www.nxp.com</a>, <a href="http://www.semiconductors.philips.com/">http://www.nxp.com</a>, <a href="http://www.nexperia.com">http://www.nexperia.com</a>, <a href="http://www.nexperia.com">http://www.nexperia.com</a>)

Instead of sales.addresses@www.nxp.com or sales.addresses@www.semiconductors.philips.com, use salesaddresses@nexperia.com (email)

Replace the copyright notice at the bottom of each page or elsewhere in the document, depending on the version, as shown below:

- © NXP N.V. (year). All rights reserved or © Koninklijke Philips Electronics N.V. (year). All rights reserved

Should be replaced with:

- © Nexperia B.V. (year). All rights reserved.

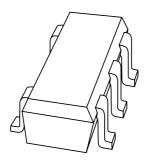
If you have any questions related to the data sheet, please contact our nearest sales office via e-mail or telephone (details via **salesaddresses@nexperia.com**). Thank you for your cooperation and understanding,

Kind regards,

Team Nexperia

### **DISCRETE SEMICONDUCTORS**

# DATA SHEET



# **BZA800A-series**Quadruple ESD transient voltage suppressor

Product data sheet Supersedes data of 2000 May 01 2000 Sep 25



### **Quadruple ESD transient voltage** suppressor

### **BZA800A-series**

#### **FEATURES**

- ESD rating >8 kV, according to IEC1000-4-2
- SOT353 (SC-88A) surface mount package
- Common anode configuration.

### **APPLICATIONS**

- · Computers and peripherals
- · Audio and video equipment
- · Communication systems.

### **DESCRIPTION**

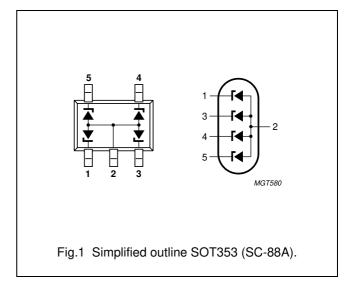
Monolithic transient voltage suppressor diode in a five lead SOT353 (SC-88A) package for 4-bit wide ESD transient suppression.

### **MARKING**

TYPE NUMBER	MARKING CODE
BZA856A	Z1
BZA862A	Z2
BZA868A	Z3
BZA820A	Z4

#### **PINNING**

PIN	DESCRIPTION	
1	cathode 1	
2	common anode	
3	cathode 2	
4	cathode 3	
5	cathode 4	



# Quadruple ESD transient voltage suppressor

BZA800A-series

### **LIMITING VALUES**

In accordance with the Absolute Maximum Rating System (IEC 60134).

SYMBOL	PARAMETER	CONDITIONS	MIN.	MAX.	UNIT
Per diode					
I <sub>Z</sub>	working current	T <sub>amb</sub> = 25 °C	_	note 1	mA
I <sub>F</sub>	continuous forward current	T <sub>amb</sub> = 25 °C	_	200	mA
I <sub>FSM</sub>	non-repetitive peak forward current	t <sub>p</sub> = 1 ms; square pulse	_	3.75	Α
P <sub>tot</sub>	total power dissipation	T <sub>amb</sub> = 25 °C	_	335	mW
P <sub>ZSM</sub>	non repetitive peak reverse power dissipation:	square pulse; t <sub>p</sub> = 1 ms; see Fig.3			
	BZA856A, BZA862A, BZA868A,		_	24	W
	BZA820A		_	17	W
T <sub>stg</sub>	storage temperature		-65	+150	°C
T <sub>i</sub>	junction temperature		_	150	°C

### Note

1. DC working current limited by  $P_{tot(max)}$ .

### THERMAL CHARACTERISTICS

SYMBOL	PARAMETER	CONDITIONS	VALUE	UNIT
R <sub>th j-a</sub>	thermal resistance from junction to ambient	all diodes loaded	370	K/W

# Quadruple ESD transient voltage suppressor

BZA800A-series

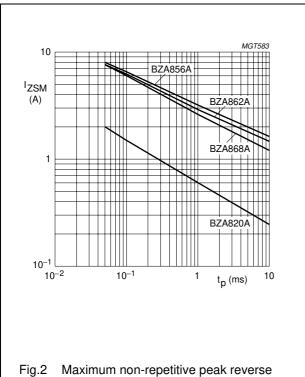
### **ELECTRICAL CHARACTERISTICS**

 $T_j$  = 25 °C unless otherwise specified.

SYMBOL	PARAMETER	CONDITIONS	MIN.	TYP.	MAX.	UNIT
V <sub>F</sub>	forward voltage	I <sub>F</sub> = 200 mA	_	_	1.3	V
I <sub>R</sub>	reverse current					
	BZA856A	$V_R = 3 V$	_	_	2000	nA
	BZA862A	V <sub>R</sub> = 4 V	_	_	700	nA
	BZA868A	V <sub>R</sub> = 4.3 V	_	_	200	nA
	BZA820A	V <sub>R</sub> = 15 V	_	_	100	nA
V <sub>Z</sub>	working voltage	I <sub>Z</sub> = 1 mA				
	BZA856A		5.32	5.6	5.88	V
	BZA862A		5.89	6.2	6.51	V
	BZA868A		6.46	6.8	7.14	V
	BZA820A		19	20	21	V
r <sub>diff</sub>	differential resistance	$I_Z = 1 \text{ mA}$				
	BZA856A		_	_	400	Ω
	BZA862A		_	_	300	Ω
	BZA868A		_	_	200	Ω
	BZA820A		_	_	125	Ω
Sz	temperature coefficient	$I_Z = 1 \text{ mA}$				
	BZA856A		_	-0.2	_	mV/K
	BZA862A		_	1.8	_	mV/K
	BZA868A		_	3	_	mV/K
	BZA820A		_	16	_	mV/K
C <sub>d</sub>	diode capacitance	f = 1 MHz; V <sub>R</sub> = 0				
	BZA856A		_	_	240	pF
	BZA862A		_	_	200	pF
	BZA868A		_	_	180	pF
	BZA820A		_	_	50	pF
I <sub>ZSM</sub>	non-repetitive peak reverse current	$t_p = 1 \text{ ms}; T_{amb} = 25 ^{\circ}\text{C}$				
	BZA856A		_	_	3.2	Α
	BZA862A		_	_	2.9	Α
	BZA868A		_	_	2.6	Α
	BZA820A			_	0.6	Α

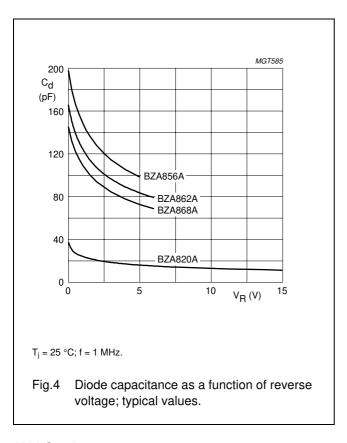
# Quadruple ESD transient voltage suppressor

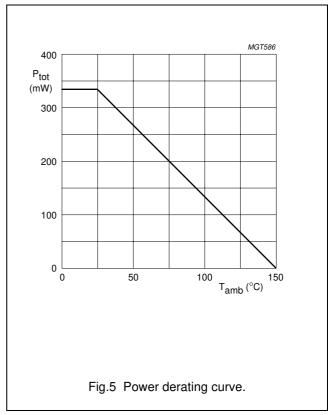
### BZA800A-series



MGT584 10<sup>2</sup> BZA856A, BZA862A, BZA868A  $\mathsf{P}_{\mathsf{ZSM}}$ (W) BZA820A 10 10-2  $10^{-1}$ 10 t<sub>p</sub> (ms)  $P_{ZSM} = V_{ZSM} \times I_{ZSM}.$  $V_{ZSM}$  is the non-repetitive peak reverse voltage at  $I_{ZSM}$ . Maximum non-repetitive peak reverse power dissipation as a function of pulse duration (square pulse).

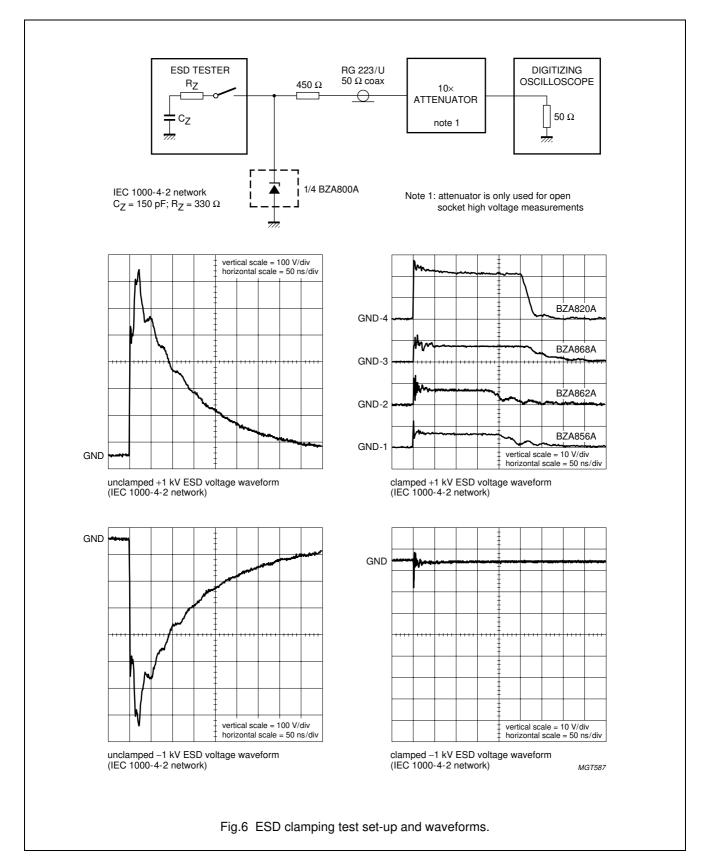
Fig.2 Maximum non-repetitive peak reverse current as a function of pulse time.





# Quadruple ESD transient voltage suppressor

### BZA800A-series



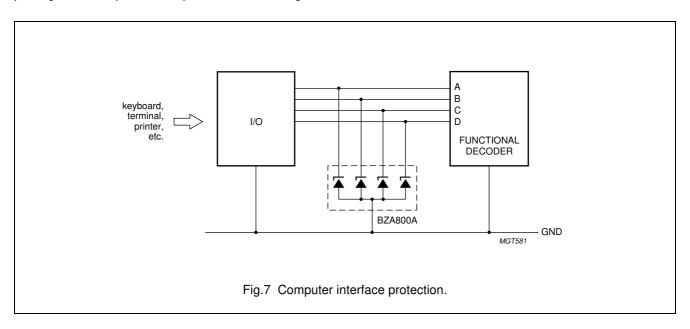
# Quadruple ESD transient voltage suppressor

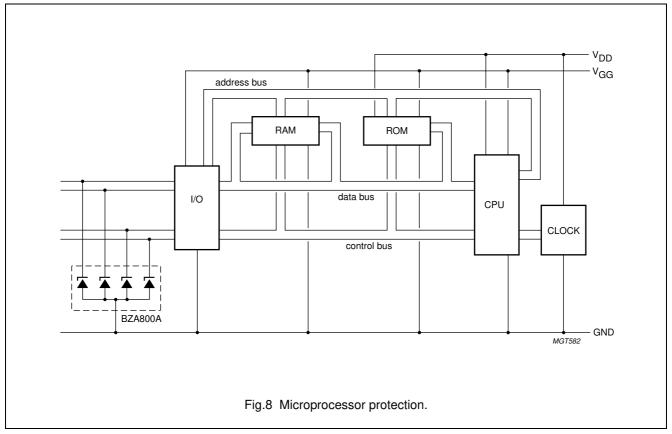
BZA800A-series

### **APPLICATION INFORMATION**

### Typical common anode application

A quadruple transient suppressor in a SOT353 package makes it possible to protect four separate lines using only one package. Two simplified examples are shown in Figs 7 and 8.





### Quadruple ESD transient voltage suppressor

BZA800A-series

### Device placement and printed-circuit board layout

Circuit board layout is of extreme importance in the suppression of transients. The clamping voltage of the BZA800A is determined by the peak transient current and the rate of rise of that current (di/dt). Since parasitic inductances can further add to the clamping voltage (V = L di/dt) the series conductor lengths on the printed-circuit board should be kept to a minimum. This includes the lead length of the suppression element.

In addition to minimizing conductor length the following printed-circuit board layout guidelines are recommended:

- 1. Place the suppression element close to the input terminals or connectors
- 2. Keep parallel signal paths to a minimum
- Avoid running protection conductors in parallel with unprotected conductors
- 4. Minimize all printed-circuit board loop areas including power and ground loops
- Minimize the length of the transient return path to ground
- 6. Avoid using shared transient return paths to a common ground point.

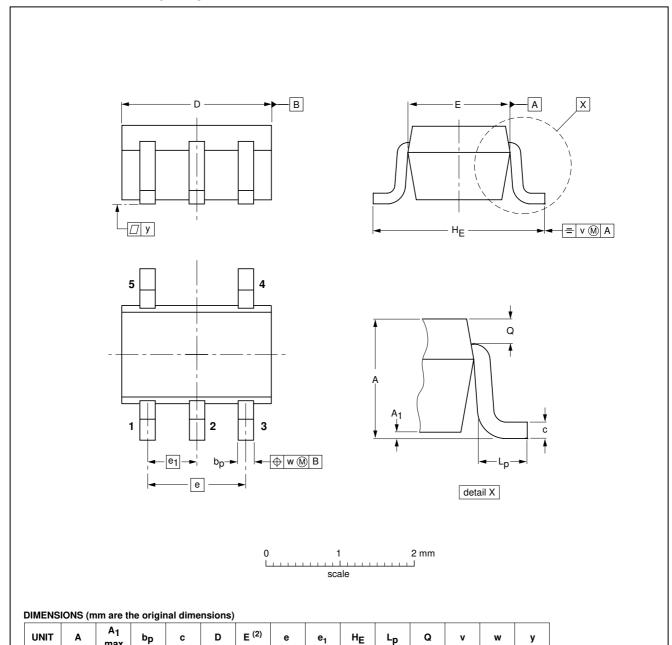
# Quadruple ESD transient voltage suppressor

### BZA800A-series

### **PACKAGE OUTLINE**

Plastic surface mounted package; 5 leads

**SOT353** 



OUTLINE		REFERENCES		EUROPEAN	ISSUE DATE	
VERSION	IEC	JEDEC	EIAJ		PROJECTION ISSUE DATE	
SOT353			SC-88A			97-02-28

0.65

0.45 0.15 0.25 0.15

0.2

0.1

0.2

2000 Sep 25 9

0.25 0.10

0.30

0.20

1.1 0.8

mm

0.1

2.2 1.8 1.35 1.15

1.3

### Quadruple ESD transient voltage suppressor

BZA800A-series

#### **DATA SHEET STATUS**

DOCUMENT STATUS(1)	PRODUCT STATUS <sup>(2)</sup>	DEFINITION
Objective data sheet	Development	This document contains data from the objective specification for product development.
Preliminary data sheet	Qualification	This document contains data from the preliminary specification.
Product data sheet	Production	This document contains the product specification.

#### **Notes**

- 1. Please consult the most recently issued document before initiating or completing a design.
- 2. The product status of device(s) described in this document may have changed since this document was published and may differ in case of multiple devices. The latest product status information is available on the Internet at URL http://www.nxp.com.

#### **DISCLAIMERS**

**General** — Information in this document is believed to be accurate and reliable. However, NXP Semiconductors does not give any representations or warranties, expressed or implied, as to the accuracy or completeness of such information and shall have no liability for the consequences of use of such information.

Right to make changes — NXP Semiconductors reserves the right to make changes to information published in this document, including without limitation specifications and product descriptions, at any time and without notice. This document supersedes and replaces all information supplied prior to the publication hereof.

Suitability for use — NXP Semiconductors products are not designed, authorized or warranted to be suitable for use in medical, military, aircraft, space or life support equipment, nor in applications where failure or malfunction of an NXP Semiconductors product can reasonably be expected to result in personal injury, death or severe property or environmental damage. NXP Semiconductors accepts no liability for inclusion and/or use of NXP Semiconductors products in such equipment or applications and therefore such inclusion and/or use is at the customer's own risk.

**Applications** — Applications that are described herein for any of these products are for illustrative purposes only. NXP Semiconductors makes no representation or warranty that such applications will be suitable for the specified use without further testing or modification.

Limiting values — Stress above one or more limiting values (as defined in the Absolute Maximum Ratings System of IEC 60134) may cause permanent damage to the device. Limiting values are stress ratings only and operation of the device at these or any other conditions

above those given in the Characteristics sections of this document is not implied. Exposure to limiting values for extended periods may affect device reliability.

Terms and conditions of sale — NXP Semiconductors products are sold subject to the general terms and conditions of commercial sale, as published at http://www.nxp.com/profile/terms, including those pertaining to warranty, intellectual property rights infringement and limitation of liability, unless explicitly otherwise agreed to in writing by NXP Semiconductors. In case of any inconsistency or conflict between information in this document and such terms and conditions, the latter will prevail.

No offer to sell or license — Nothing in this document may be interpreted or construed as an offer to sell products that is open for acceptance or the grant, conveyance or implication of any license under any copyrights, patents or other industrial or intellectual property rights.

**Export control** — This document as well as the item(s) described herein may be subject to export control regulations. Export might require a prior authorization from national authorities.

**Quick reference data** — The Quick reference data is an extract of the product data given in the Limiting values and Characteristics sections of this document, and as such is not complete, exhaustive or legally binding.

### **NXP Semiconductors**

### **Customer notification**

This data sheet was changed to reflect the new company name NXP Semiconductors. No changes were made to the content, except for the legal definitions and disclaimers.

### **Contact information**

For additional information please visit: http://www.nxp.com

For sales offices addresses send e-mail to: salesaddresses@nxp.com

© NXP B.V. 2009

All rights are reserved. Reproduction in whole or in part is prohibited without the prior written consent of the copyright owner.

The information presented in this document does not form part of any quotation or contract, is believed to be accurate and reliable and may be changed without notice. No liability will be accepted by the publisher for any consequence of its use. Publication thereof does not convey nor imply any license under patent- or other industrial or intellectual property rights.

Printed in The Netherlands 613514/03/pp11 Date of release: 2000 Sep 25 Document order number: 9397 750 07142

