imall

Chipsmall Limited consists of a professional team with an average of over 10 year of expertise in the distribution of electronic components. Based in Hongkong, we have already established firm and mutual-benefit business relationships with customers from, Europe, America and south Asia, supplying obsolete and hard-to-find components to meet their specific needs.

With the principle of "Quality Parts, Customers Priority, Honest Operation, and Considerate Service", our business mainly focus on the distribution of electronic components. Line cards we deal with include Microchip, ALPS, ROHM, Xilinx, Pulse, ON, Everlight and Freescale. Main products comprise IC, Modules, Potentiometer, IC Socket, Relay, Connector. Our parts cover such applications as commercial, industrial, and automotives areas.

We are looking forward to setting up business relationship with you and hope to provide you with the best service and solution. Let us make a better world for our industry!



Contact us

Tel: +86-755-8981 8866 Fax: +86-755-8427 6832 Email & Skype: info@chipsmall.com Web: www.chipsmall.com Address: A1208, Overseas Decoration Building, #122 Zhenhua RD., Futian, Shenzhen, China





Is Now Part of



ON Semiconductor®

To learn more about ON Semiconductor, please visit our website at <u>www.onsemi.com</u>

ON Semiconductor and the ON Semiconductor logo are trademarks of Semiconductor Components Industries, LLC dba ON Semiconductor or its subsidiaries in the United States and/or other countries. ON Semiconductor owns the rights to a number of patents, trademarks, copyrights, trade secrets, and other intellectual property. A listing of ON Semiconductor's product/patent coverage may be accessed at www.onsemi.com/site/pdf/Patent-Marking.pdf. ON Semiconductor reserves the right to make changes without further notice to any products herein. ON Semiconductor makes no warranty, representation or guarantee regarding the suitability of its products for any particular purpose, nor does ON Semiconductor assume any liability arising out of the application or use of any product or circuit, and specifically disclaims any and all liability, including without limitation special, consequential or incidental damages. Buyer is responsible for its products and applications using ON Semiconductor dates sheds, regardless of any support or applications information provided by ON Semiconductor. "Typical" parameters which may be provided in ON Semiconductor dates sheds and/or specifications can and do vary in different applications and actual performance may vary over time. All operating parameters, including "Typicals" must be validated for each customer application by customer's technical experts. ON Semiconductor does not convey any license under its patent rights of others. ON Semiconductor products are not designed, intended, or authorized for use on similar classification in a foreign jurisdiction or any devices intended for implantation in the human body. Should Buyer purchase or use ON Semiconductor and its officers, employees, subsidiaries, affliates, and distributors harmless against all claims, costs, damages, and expenses, and reasonable attorney fees arising out or i, directly or indirectly, any claim of personal injury or death associated with such unintended or unauthorized use, even if such claim alleges that ON Semiconduc



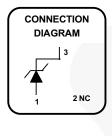
BZX84C3V3 - BZX84C33 — Zeners

BZX84C3V3 - BZX84C33 Zeners

FAIRCHILD

Tolerance: C = 5%

3 1 SOT-23



Absolute Maximum Ratings(1),(2)

Stresses exceeding the absolute maximum ratings may damage the device. The device may not function or be operable above the recommended operating conditions and stressing the parts to these levels is not recommended. In addition, extended exposure to stresses above the recommended operating conditions may affect device reliability. The absolute maximum ratings are stress ratings only. Values are at $T_A = 25^{\circ}$ C unless otherwise noted.

Symbol	Pa	arameter	Value	Unit	
I _{FRM}	Repetitive Peak Forward Current		250	mA	
I _{ZRM}	Repetitive Peak Working Current		250	mA	
P _D	Power Dissipation	Referencing $R_{\theta JA}$, $T_A = 25^{\circ}C$	250	— mW	
		Referencing ψ_{JL} , $T_L = 25^{\circ}C$	550		
$R_{ extsf{ heta}JA}$	Junction-to-Ambient Thermal Resistance ⁽³⁾		465	°C/W	
ΨJL	Junction-to-Lead Thermal Characteristics (with reference to Cathode)		220	°C/W	
T _{STG}	Storage Temperature Rang	je	-55 to +150	°C	
TJ	Operating Junction Temperature		-55 to +150	°C	

Notes:

1. These ratings are based on a maximum junction temperature of 150°C.

- 2. These are steady-state limits. Fairchild Semiconductor should be consulted on applications involving pulsed or low-duty-cycle operations.
- 3. Device mounted on FR-4 PCB, board size = 76.2 mm x 114.3 mm

Electrical Characteristics

Values are at T_{A} = 25°C unless otherwise noted.

	Mark	l _Z = 5.0 mA		l _Z = 1.0 mA			I _Z = 20 mA			
Device		V _Z (V)		7 (0)	V _Z (V)		7 (0)	V _Z (V)		7 (0)
		Min.	Max.	Z _Z (Ω)	Min.	Max.	Z _Z (Ω)	Min.	Max.	Z _Z (Ω)
BZX84C3V3	Z14	3.1	3.5	95	2.3	2.9	600	3.6	4.2	40
BZX84C3V6	Z15	3.4	3.8	90	2.7	3.3	600	3.9	4.5	40
BZX84C3V9	Z16	3.7	4.1	90	2.9	3.5	600	4.1	4.7	30
BZX84C4V3	Z17	4.0	4.6	90	3.3	4.0	600	4.4	5.1	30
BZX84C4V7	Z1	4.4	5.0	80	3.7	4.7	500	4.5	5.4	15
BZX84C5V1	Z2	4.8	5.4	60	4.2	5.3	480	5.0	5.9	15
BZX84C5V6	Z3	5.2	6.0	40	4.8	6.0	400	5.2	6.3	10
BZX84C6V2	Z4	5.8	6.6	10	5.6	6.6	150	5.8	6.8	6
BZX84C6V8	Z5	6.4	7.2	15	6.3	7.2	80	6.4	7.4	6
BZX84C7V5	Z6	7.0	7.9	15	6.9	7.9	80	7.0	8.0	6
BZX84C8V2	Z7	7.7	8.7	15	7.6	8.7	80	7.7	8.8	6
BZX84C9V1	Z8	8.5	9.6	15	8.4	9.6	100	8.5	9.7	8
BZX84C10	Z9	9.4	10.6	20	9.3	10.6	150	9.4	10.7	10
BZX84C11	Y1	10.4	11.6	20	10.2	11.6	150	10.4	11.8	10
BZX84C12	Y2	11.4	12.7	25	11.2	12.7	150	11.4	12.9	10
BZX84C13	Y3	12.4	14.1	30	12.3	14.0	170	12.5	14.2	15
BZX84C15	Y4	13.8	15.6	30	13.7	15.5	200	13.9	15.7	20
BZX84C16	Y5	15.3	17.1	40	15.2	17.0	200	15.4	17.2	20
BZX84C18	Y6	16.8	19.1	45	16.7	19.0	225	16.9	19.2	20
BZX84C20	Y7	18.8	21.2	55	18.7	21.1	225	18.9	21.4	20
BZX84C22	Y8	20.8	23.3	55	20.7	23.2	250	20.9	23.4	25
BZX84C24	Y9	22.8	25.6	70	22.7	25.5	250	22.9	25.7	25
BZX84C27	Y10	25.1	28.9	80	25.0	28.9	300	25.2	29.3	45
BZX84C30	Y11	28.0	32.0	80	27.8	32.0	300	28.1	32.4	50
BZX84C33	Y12	31.0	35.0	80	30.8	35.0	325	31.1	35.4	55

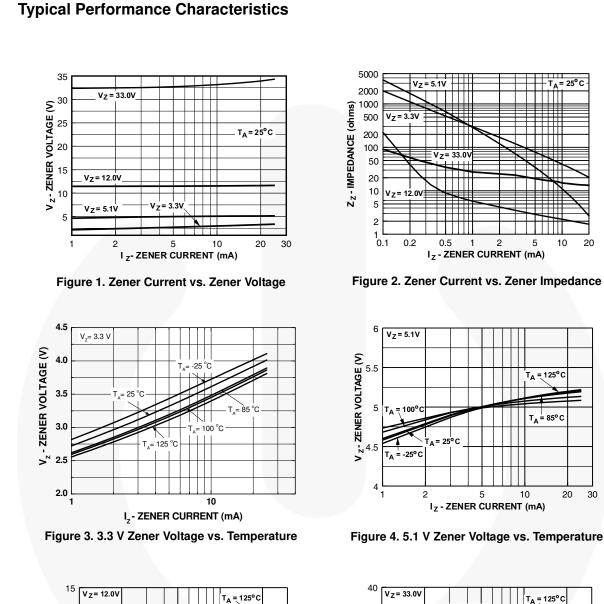
Electrical Characteristics (Continued)

Values are at $T_A = 25^{\circ}C$ unless otherwise noted.

Device	V _R (V)	Ι _R (μΑ)	Cap ⁽⁴⁾ (pF)	D _{VZ} / D _t at 5.0 mA (mV/k)		
Device				Min.	Max.	
BZX84C3V3	1.0	5.0	450	-3.5	0.0	
BZX84C3V6	1.0	5.0	450	-3.5	0.0	
BZX84C3V9	1.0	5.0	450	-3.5	0.0	
BZX84C4V3	1.0	5.0	450	-3.5	0.0	
BZX84C4V7	2.0	3	260	-3.5	0.2	
BZX84C5V1	2.0	2	225	-2.7	1.2	
BZX84C5V6	2.0	1	200	-2.0	2.5	
BZX84C6V2	4.0	3	185	0.4	3.7	
BZX84C6V8	4.0	2	155	1.2	4.5	
BZX84C7V5	5.0	1	140	2.5	5.3	
BZX84C8V2	5.0	0.7	135	3.2	6.2	
BZX84C9V1	6.0	0.5	130	3.8	7.0	
BZX84C10	7.0	0.2	130	4.5	8.0	
BZX84C11	8.0	0.1	130	5.4	9.0	
BZX84C12	8.0	0.1	130	6.0	10	
BZX84C13	8.0	0.1	120	7.0	11	
BZX84C15	10.5	0.05	110	9.2	13	
BZX84C16	11.2	0.05	105	10.4	14	
BZX84C18	12.6	0.05	100	12.4	16	
BZX84C20	14	0.05	85	14.4	18	
BZX84C22	15.4	0.05	85	16.4	20	
BZX84C24	16.8	0.05	80	18.4	22	
BZX84C27	18.9	0.05	70	21.4	25.3	
BZX84C30	21	0.05	70	24.4	29.4	
BZX84C33	23.1	0.05	70	27.4	33.4	

Note:

4. Capacitance at V_R = 0.0 V, f = 1.0 MHz.



100°C

20 30

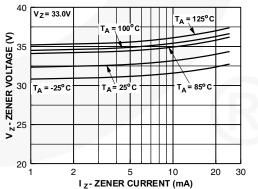


Figure 6. 33 V Zener Voltage vs. Zener Temperature

© 2001 Fairchild Semiconductor Corporation BZX84C3V3 - BZX84C33 Rev. 1.10

V z - ZENER VOLTAGE (V)

10

5

0

1

T۵

= -25° C

2

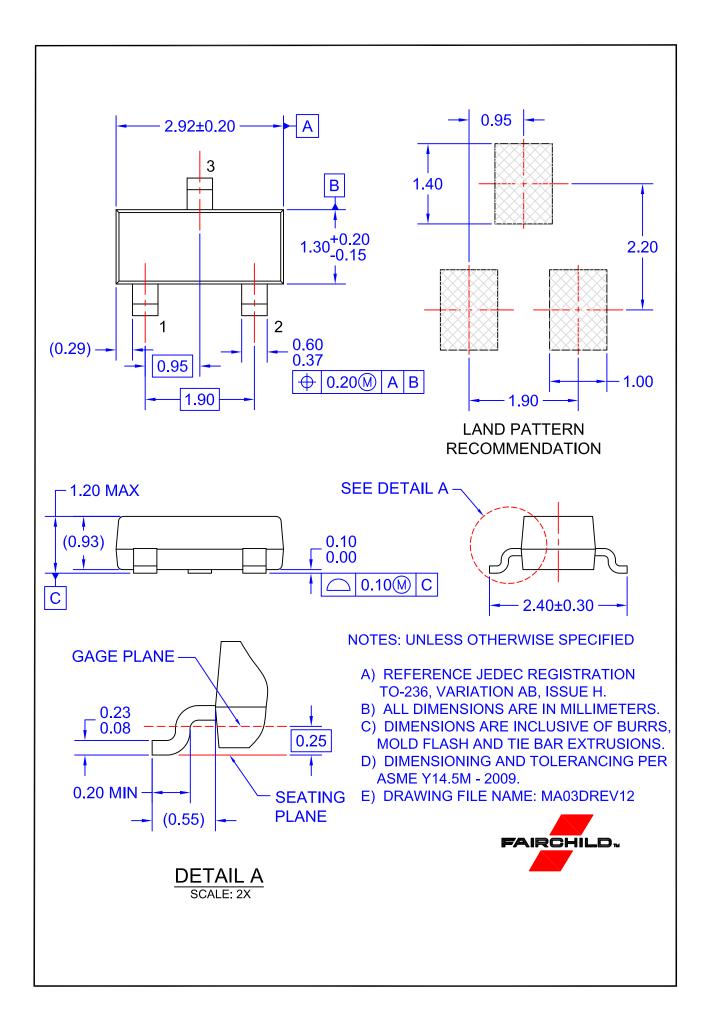
T_A= 25°C

85

5 10 I z- ZENER CURRENT (mA)

Figure 5. 12 V Zener Voltage vs. Zener Temperature

30



ON Semiconductor and are trademarks of Semiconductor Components Industries, LLC dba ON Semiconductor or its subsidiaries in the United States and/or other countries. ON Semiconductor owns the rights to a number of patents, trademarks, copyrights, trade secrets, and other intellectual property. A listing of ON Semiconductor's product/patent coverage may be accessed at <u>www.onsemi.com/site/pdf/Patent-Marking.pdf</u>. ON Semiconductor reserves the right to make changes without further notice to any products herein. ON Semiconductor makes no warranty, representation or guarantee regarding the suitability of its products for any particular purpose, nor does ON Semiconductor assume any liability arising out of the application or use of any product or circuit, and specifically disclaims any and all liability, including without limitation special, consequential or incidental damages. Buyer is responsible for its products and applications using ON Semiconductor products, including compliance with all laws, regulations and safety requirements or standards, regardless of any support or applications information provided by ON Semiconductor. "Typical" parameters which may be provided in ON Semiconductor data sheets and/or specifications can and do vary in different applications and actual performance may vary over time. All operating parameters, including "Typicals" must be validated for each customer application by customer's technical experts. ON Semiconductor does not convey any license under its patent rights of others. ON Semiconductor products are not designed, intended, or authorized for use as a critical component in life support systems or any FDA Class 3 medical devices or medical devices with a same or similar classification in a foreign jurisdiction or any devices intended for implantation in the human body. Should Buyer purchase or use ON Semiconductor has against all claims, costs, damages, and expenses, and reasonable attorney fees arising out of, directly or indirectly, any claim of personal injury or death ass

PUBLICATION ORDERING INFORMATION

LITERATURE FULFILLMENT:

Literature Distribution Center for ON Semiconductor 19521 E. 32nd Pkwy, Aurora, Colorado 80011 USA Phone: 303-675-2175 or 800-344-3860 Toll Free USA/Canada Fax: 303-675-2176 or 800-344-3867 Toll Free USA/Canada Email: orderlit@onsemi.com N. American Technical Support: 800–282–9855 Toll Free USA/Canada Europe, Middle East and Africa Technical Support: Phone: 421 33 790 2910

Japan Customer Focus Center Phone: 81-3-5817-1050 ON Semiconductor Website: www.onsemi.com

Order Literature: http://www.onsemi.com/orderlit

For additional information, please contact your local Sales Representative

© Semiconductor Components Industries, LLC