## imall

Chipsmall Limited consists of a professional team with an average of over 10 year of expertise in the distribution of electronic components. Based in Hongkong, we have already established firm and mutual-benefit business relationships with customers from, Europe, America and south Asia, supplying obsolete and hard-to-find components to meet their specific needs.

With the principle of "Quality Parts, Customers Priority, Honest Operation, and Considerate Service", our business mainly focus on the distribution of electronic components. Line cards we deal with include Microchip, ALPS, ROHM, Xilinx, Pulse, ON, Everlight and Freescale. Main products comprise IC, Modules, Potentiometer, IC Socket, Relay, Connector. Our parts cover such applications as commercial, industrial, and automotives areas.

We are looking forward to setting up business relationship with you and hope to provide you with the best service and solution. Let us make a better world for our industry!



### Contact us

Tel: +86-755-8981 8866 Fax: +86-755-8427 6832 Email & Skype: info@chipsmall.com Web: www.chipsmall.com Address: A1208, Overseas Decoration Building, #122 Zhenhua RD., Futian, Shenzhen, China





## 3M<sup>™</sup> Embedded Capacitance Material (ECM)

#### Utilize a proven solution

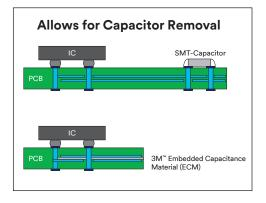
- Laminate is a UL Recognized Component that's RoHS<sup>2</sup> compliant and Halogen free<sup>3</sup> with high capacitance density that can be embedded into PCBs and chip packages as either a power ground plane or a discrete capacitor
- Consists of a very thin layer of ceramic-filled epoxy sandwiched between two layers of copper foil
- Compatible with a large range of PCB material sets and with standard PCB fabrication and assembly processes, including lead-free
- A variety of custom panel sizes and copper thicknesses available
- In production in telecom, computer, test and measurement, military/ aerospace, medical and consumer electronics applications

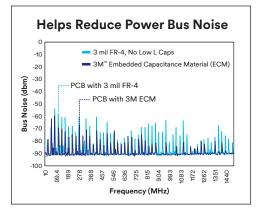
#### Simplify design while amplifying performance

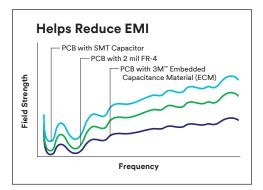
- Helps increase usable board area by allowing for the removal of many, if not all, capacitors equal to or below 0.1  $\mu F$  and their associated solder joints and vias
- Helps improve power integrity by reducing power bus noise and PCB impedance
- Helps reduce EMI by decreasing resonance that causes EMI
- Dissipates heat better than thin FR-4 due to high thermal conductivity and low thermal impedance

#### Enable product roadmaps

- Simplify board layout and routing
- Reduce PCB size, thickness and weight
- Add functionality on fixed form factors
- Lower spreading inductance
- Decrease need for EMC measures such as metal shells, tapes, etc.
- Helps reduce interference from digital circuits to analog/RF circuits in mixed signal applications
- Add PCB layers while maintaining similar PCB thickness
- Helps reduce design spins by solving noise issues early in the design cycle
- Helps improve PCB panel utilization
- Helps improve assembly yields and board reliability due to fewer components







#### 3M<sup>™</sup> Embedded Capacitance Material (ECM)

# CXXXX

	Nominal dieletric thickness (µm)
Capacitance per area	19 = 19 µm
06 = 6.4 nF/in <sup>2</sup>	12 = 12 µm
10 = 10 nF/in²	06 = 6 µm
20 = 20 nF/in <sup>2</sup>	03 = 3 μm
40 = 40 nF/in <sup>2</sup>	-

Property	Test Method	3M <sup>™</sup> Embedded Capacitance Material (ECM)				
		C0619	C1012	C2006	C4003	
Capacitance/Unit Area (1 kHz)	Supplier Method	6.4 nF/in² (1.0 nF/cm²)	10.0 nF/in² (1.6 nF/cm²)	20.0 nF/in² (3.1 nF/cm²)	40.0 nF/in² (6.2 nF/cm²)	
Electrical Test Coupon Size	Supplier Method	approx 350 sq inches	approx 350 sq inches	approx 20 sq inches	approx 12 sq inches	
Electrical Test Frequency	see Note #7	Audit or 100% e-test	Audit or 100% e-test	Audit e-test only	Audit e-test only	
Dielectric Thickness	Ref Only (see Note #5)	19 μm (0.75 mils)	12 μm (0.47 mils)	6 µm (0.24 mils)	3 μm (0.12 mils)	
Copper Thickness	Cross-section #6	18 μm, 25 μm, & 35 μm	18 μm, 25 μm, & 35 μm	18 μm, 25 μm, & 35 μm	25 μm & 35 μm	
Thickness Tolerance	Ref Only (see Note #6)	+/-10%	+/-10%	+/-10%	+/-10%	
Capacitance Tolerance	Supplier Method	+/- 10%	+/- 10%	+/- 10%	+/- 10%	
Dielectric Constant (1 kHz)	Supplier Method	22				
Dissipation Factor (1 kHz)	Supplier Method	0.010				
Temperature Coefficient of Capacitance (TCC)	Supplier Method	Meets X7R requirements				
Dielectric Strength (Volts/Mil)	ASTM D149	3000				
HiPOT Voltage +/- 10% (note #7)	IPC-TM-650 2.5.7.2	100 V	100 V	50 V	10 V	
UL Flammability Rating	UL 94	94 V-0				

#### 3M<sup>™</sup> Embedded Capacitance Material (ECM)

Property	Test Method	3M <sup>™</sup> Embedded Capacitance Material (ECM)					
		C0619	C1012	C2006	C4003		
UL Relative Thermal Index (RTI)	UL 796	90°C4					
UL Solderability Limits	UL 796	288°C/20 sec.					
Glass Transition Temperature	Supplier Method (DSC)	120°C					
Moisture Absorption (wt %)	ASTM D570	0.10					
CTE (ppm/C)	Supplier Method (TMA)	31 (x,y,z)					
Degradation Temperature	IPC-TM-650 2.3.40	375°C					
Peel Strength (pli)	IPC-TM-650 2.4.9 modified	6.0	6.0	3.0	3.0		
Thermal Conductivity (W/m*K)	ASTM F433 modified	0.5					
Halogen Content (ppm)	BS EN 14582:2007	None Detected					

1) All test data provided are typical values and not intended to be specification values.

2) "RoHS 2011/65/EU" means that the product or part does not contain any of the substances in excess of the maximum concentration values ("MCVs") in EU RoHS Directive 2011/65/EU. The MCVs are by weight in homogeneous materials. This information represents 3M's knowledge and belief, which may be based in whole or in part on information provided by third party suppliers to 3M.

In the event any product is proven not to conform with 3M's Regulatory Information Appendix, then 3M's entire liability and Buyer's exclusive remedy will be in accordance with the Warranty stated below.

- 3) Halogen Free is defined as both 1) no halogen compounds that are intentionally added to the product or used in the manufacturing process for the product and 2) any impurities present are less than 900 ppm bromine, less than 900 ppm chlorine and/or less than 1500ppm total bromine and chlorine. The latter are the levels set forth in certain industry standards for printed circuit boards, such as the International Electrotechnical Commission (IEC) 61249-2-21 standard. This information represents 3M/s knowledge and belief which may be based in whole or in part on information provided by 3rd party suppliers to 3M.
- 4) Epoxy default RTI temperature.
- 5) Dielectric thickness is provided for reference only since it correlates to the Capacitance density. Capacitance density is the product parameter that is measured and controlled, and used to calculate the approx dielectric thickness reported on the Certificate of Conformance.
- 6) Copper thickness is not measured directly, but is determined by a "weight per area" factor to calculate thickness.
- 7) 100% electrical test is suggested for PCB applications larger than 2 square inches in area.

For more information, please visit our website to learn more: www.3Mcapacitance.com

3M has a number of patents in the United States and other countries that relate to a variety of structural and functional aspects of the 3M ECM product such as high peel strength, low leakage current at high temperature and humidity, and thermally stable capacitance. Exemplary patents include US Patent Nos. 6,274,224 and 6,577,492, and Korean Patent No. 100597978.

Safety Data Sheet: Consult Safety Data Sheet before use.

Regulatory: For regulatory information about this product, contact your 3M representative.

**Technical Information:** The technical information, recommendations and other statements contained in this document are based upon tests or experience that 3M believes are reliable, but the accuracy or completeness of such information is not guaranteed.

**Product Use:** Many factors beyond 3M's control and uniquely within user's control can affect the use and performance of a 3M product in a particular application. Given the variety of factors that can affect the use and performance of a 3M product, user is solely responsible for evaluating the 3M product and determining whether it is fit for a particular purpose and suitable for user's method of application.

Warranty, Limited Remedy, and Disclaimer: Unless an additional warranty is specifically stated on the applicable 3M product packaging or product literature, 3M warrants that each 3M product meets the applicable 3M product specification at the time 3M ships the product. **3M** MAKES NO OTHER WARRANTIES OR CONDITIONS, EXPRESS OR IMPLIED, INCLUDING, BUT NOT LIMITED TO, ANY IMPLIED WARRANTY OR CONDITION OF MERCHANTABILITY OR FITNESS FOR A PARTICULAR PURPOSE OR ANY IMPLIED WARRANTY OR CONDITION ARISING OUT OF A COURSE OF DEALING, CUSTOM OR USAGE OR TRADE. If the 3M product does not conform to this warranty, then the sole and exclusive remedy is, at 3M's option, replacement of the 3M product or refund of the purchase price.

Limitation of Liability: Except where prohibited by law, 3M will not be liable for any loss or damage arising from the 3M product, whether direct, indirect, special, incidental or consequential, regardless of the legal theory asserted, including warranty, contract, negligence or strict liability.



Electronics Materials Solutions Division 6801 River Place Blvd. Austin, TX 78726-9000

Phone 1-888-845-3393 Web www.3Mcapacitance.com 3M is a trademark of 3M Company. Please recycle. Printed in USA. © 3M 2017. All rights reserved. 80-0011-3700-1