

Chipsmall Limited consists of a professional team with an average of over 10 year of expertise in the distribution of electronic components. Based in Hongkong, we have already established firm and mutual-benefit business relationships with customers from, Europe, America and south Asia, supplying obsolete and hard-to-find components to meet their specific needs.

With the principle of "Quality Parts, Customers Priority, Honest Operation, and Considerate Service", our business mainly focus on the distribution of electronic components. Line cards we deal with include Microchip, ALPS, ROHM, Xilinx, Pulse, ON, Everlight and Freescale. Main products comprise IC, Modules, Potentiometer, IC Socket, Relay, Connector. Our parts cover such applications as commercial, industrial, and automotives areas.

We are looking forward to setting up business relationship with you and hope to provide you with the best service and solution. Let us make a better world for our industry!



Contact us

Tel: +86-755-8981 8866 Fax: +86-755-8427 6832

Email & Skype: info@chipsmall.com Web: www.chipsmall.com

Address: A1208, Overseas Decoration Building, #122 Zhenhua RD., Futian, Shenzhen, China










Cree® 5mm Round LED C503C-WAS/WAN



PRODUCT DESCRIPTION

Round LEDs offer superior light output for excellent readability in sunlight and dependable performance. They provide extremely stable light output over long periods of time.

These lamps are made with an advanced optical-grade epoxy offering superior high-temperature and high-moisture-resistance performance in lighting and illumination applications. This product utilizes an epoxy containing a UV inhibitor. It therefore provides a UV resistance and can be used in outdoor applications.

FEATURES

- Size (mm): 5
- Color Temperatures: Cool White: Min . (4600K) / Typical (9000K)
- Luminous Intensity (mcd) C503C-WAS/WAN: (20150-46100)
- Viewing angle: 15 degree
- Lead-Free
- RoHS Compliant

APPLICATIONS

- Torch
- Channel Letter
- Retail Display Lighting



ABSOLUTE MAXIMUM RATINGS $(T_A = 25^{\circ}C)$

Items	Symbol	Absolute Maximum Rating	Unit	
Forward Current	$I_{_{\rm F}}$	30	mA	
Peak Forward Current Note	$I_{_{FP}}$	100	mA	
Reverse Voltage	V_R	5	V	
Power Dissipation	$P_{_{D}}$	120	mW	
Operation Temperature	T_{opr}	-40 ~ +95	°C	
Storage Temperature	T_{stg}	-40 ~ +100	°C	
Lead Soldering Temperature	T_{sol}	Max. 260° C for 3 sec. max. (3 mm from the base of the epoxy bulb)		

Note: Pulse width ≤ 0.1 msec, duty $\leq 1/10$.

TYPICAL ELECTRICAL & OPTICAL CHARACTERISTICS ($T_A = 25$ °C)

Characteristics	Color	Symbol	Condition	Unit	Minimum	Typical	Maximum
Forward Voltage	WAS/WAN	V _F	$I_F = 20 \text{ mA}$	V		3.2	4.0
Reverse Current	WAS/WAN	I_R	$V_R = 5 V$	μΑ			100
Luminous Intensity	WAS/WAN	I_{V}	$I_F = 20 \text{ mA}$	mcd	20150	35000	
Chromaticity Coordinates	WAS/WAN	x	$I_F = 20 \text{ mA}$			0.2895	
		У	$I_F = 20 \text{ mA}$			0.2905	
50% Power Angle	WAS/WAN	2θ1/2	$I_F = 20 \text{ mA}$	deg		15	



INTENSITY BIN LIMIT ($I_F = 20 \text{ mA}$)

Cool White(C503C-WAS/WAN)

Bin Code	Min.(mcd)	Max.(mcd)
Bb	20150	23500
Ca	23500	28200
Cb	28200	32900
Da	32900	39500
Db	39500	46100

ullet Tolerance of measurement of luminous intensity is $\pm 15\%$

VF BIN LIMIT $(I_F = 20 \text{ mA})$

Cool White(C503C-WAS/WAN)

Bin Code	Min.(V)	Max.(V)
27	2.8	3.0
28	3.0	3.2
29	3.2	3.4
2a	3.4	3.6
2b	3.6	3.8
2c	3.8	4.0

• Tolerance of measurement of VF is ±0.05V.



COLOR BIN LIMIT ($I_F = 20 \text{ mA}$)

Cool White

Cool Willie						
Bin Code	Sub- bin	x	У			
	Wa	0.2545	0.2480			
		0.2633	0.2410			
		0.2545	0.2245			
		0.2450	0.2290			
		0.2633	0.2410			
	Wb	0.2720	0.2340			
	VVD	0.2640	0.2200			
W1		0.2545	0.2245			
VV I		0.2545	0.2480			
	Wc	0.2640	0.2670			
	VVC	0.2720	0.2575			
		0.2633	0.2410			
		0.2633	0.2410			
	Wd	0.2720	0.2575			
		0.2800	0.2480			
		0.2720	0.2340			
		0.2640	0.2670			
	We	0.2735	0.2860			
	we	0.2808	0.2740			
		0.2720	0.2575			
		0.2720	0.2575			
	Wf	0.2808	0.2740			
	VVI	0.2880	0.2620			
W2		0.2800	0.2480			
VVZ		0.2735	0.2860			
	Wg	0.2830	0.3050			
		0.2895	0.2905			
		0.2808	0.2740			
	Wh	0.2808	0.2740			
		0.2895	0.2905			
		0.2960	0.2760			
		0.2880	0.2620			

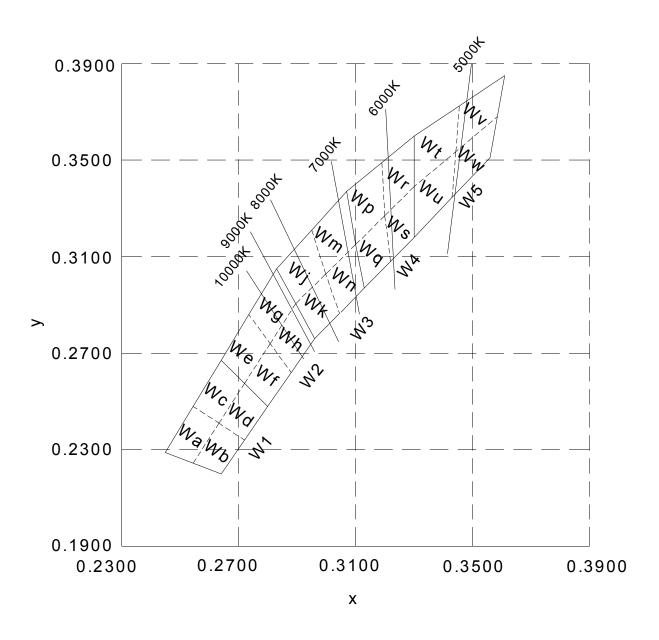
Bin	Sub-			
Code	bin	x	У	
	Wj	0.2830	0.3050	
		0.2950	0.3210	
	۷۷۶	0.2998	0.3028	
		0.2895	0.2905	
		0.2895	0.2905	
	Wk	0.2998	0.3028	
	VVK	0.3045	0.2865	
W3		0.2960	0.2760	
WS		0.2950	0.3210	
	Wm	0.3070	0.3370	
	VVITI	0.3100	0.3150	
		0.2998	0.3028	
		0.2998	0.3028	
	Wh	0.3100	0.3150	
	Wn	0.3130	0.2970	
		0.3045	0.2865	
		0.3070	0.3370	
	14/	0.3185	0.3485	
	Wp	0.3200	0.3270	
		0.3100	0.3150	
		0.3100	0.3150	
	Wa	0.3200	0.3270	
	Wq	0.3215	0.3075	
W4		0.3130	0.2970	
VV4		0.3185	0.3485	
	14/	0.3300	0.3600	
	Wr	0.3300	0.3390	
		0.3200	0.3270	
		0.3200	0.3270	
	Ws	0.3300	0.3390	
		0.3300	0.3180	
		0.3215	0.3075	

Bin Code	Sub- bin	x	У	
	Wt	0.3300	0.3600	
		0.3455	0.3725	
		0.3443	0.3535	
		0.3300	0.3390	
	Wu	0.3300	0.3390	
		0.3443	0.3535	
		0.3430	0.3345	
W5		0.3300	0.3180	
VVJ	Wv	0.3455	0.3725	
		0.3610	0.3850	
		0.3585	0.3680	
		0.3443	0.3535	
	Ww	0.3443	0.3535	
		0.3585	0.3680	
		0.3560	0.3510	
		0.3430	0.3345	

ullet Tolerance of measurement of the color coordinates is ± 0.01 .



CIE CHROMATICITY DIAGRAM





ORDER CODE TABLE*

Color Kit Number		Luminous Intensity (mcd)		Calan Bin Cada		0	
	Kit Number	Viewing Angle	Min.	Max.	Color Bin Code	Package	Standoff
Cool White	C503C-WAS-CBbDb151	15	20150	46100	W1,W2,W3,W4,W5	Bulk	Yes
Cool White	C503C-WAS-CBbDb231	15	20150	46100	W2,W3	Bulk	Yes
Cool White	C503C-WAS-CCaDb231	15	23500	46100	W2,W3	Bulk	Yes
Cool White	C503C-WAN-CBbDb151	15	20150	46100	W1,W2,W3,W4,W5	Bulk	No
Cool White	C503C-WAN-CBbDb231	15	20150	46100	W2,W3	Bulk	No
Cool White	C503C-WAN-CCaDb231	15	23500	46100	W2,W3	Bulk	No
Cool White	C503C-WAS-CBbDb152	15	20150	46100	W1,W2,W3,W4,W5	Ammo	Yes
Cool White	C503C-WAS-CBbDb232	15	20150	46100	W2,W3	Ammo	Yes
Cool White	C503C-WAS-CCaDb232	15	23500	46100	W2,W3	Ammo	Yes
Cool White	C503C-WAN-CBbDb152	15	20150	46100	W1,W2,W3,W4,W5	Ammo	No
Cool White	C503C-WAN-CBbDb232	15	20150	46100	W2,W3	Ammo	No
Cool White	C503C-WAN-CCaDb232	15	23500	46100	W2,W3	Ammo	No

Notes:

- 1. The above kit numbers represent order codes that include multiple intensity-bin and color-bin codes. Only one intensity-bin code and one color-bin code will be shipped on each bulk. Single intensity-bin code and single color-bin codes will not be orderable.
- 2. Please refer to the "Cree LED Lamp Reliability Test Standards" document for reliability test conditions.
- 3. Please refer to the "Cree LED Lamp Soldering & Handling" document for information about how to use this LED product safely.



GRAPHS

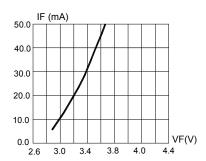


FIG.1 FORWARD CURRENT VS. FORWARD VOLTAGE.

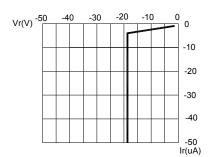
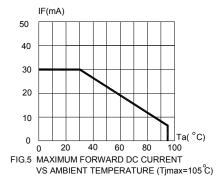


FIG.3 REVERSE CURRENT VS. REVERSE VOLTAGE.



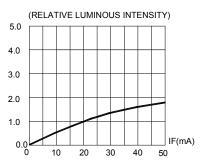


FIG.2 RELATIVE LUMINOUS INTENSITY VS. FORWARD CURRENT

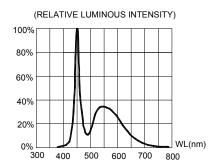
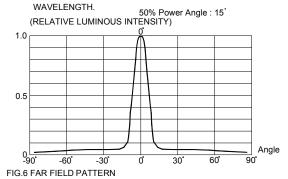


FIG.4 RELATIVE LUMINOUS INTENSITY VS.



The above data are collected from statistical figures that do not necessarily correspond to the actual parameters of each single LED. Hence, these data will be changed without further notice.

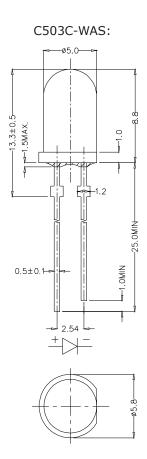


MECHANICAL DIMENSIONS

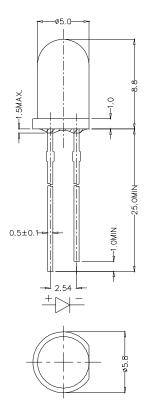
All dimensions are in mm. Tolerance is ± 0.25 mm unless otherwise noted.

An epoxy meniscus may extend about 1.5 mm down the leads.

Burr around bottom of epoxy may be 0.5 mm max.







NOTES

RoHS Compliance

The levels of environmentally sensitive, persistent biologically toxic (PBT), persistent organic pollutants (POP), or otherwise restricted materials in this product are below the maximum concentration values (also referred to as the threshold limits) permitted for such substances, or are used in an exempted application, in accordance with EU Directive 2002/95/EC on the restriction of the use of certain hazardous substances in electrical and electronic equipment (RoHS), as amended through April 21, 2006.

Vision Advisory Claim

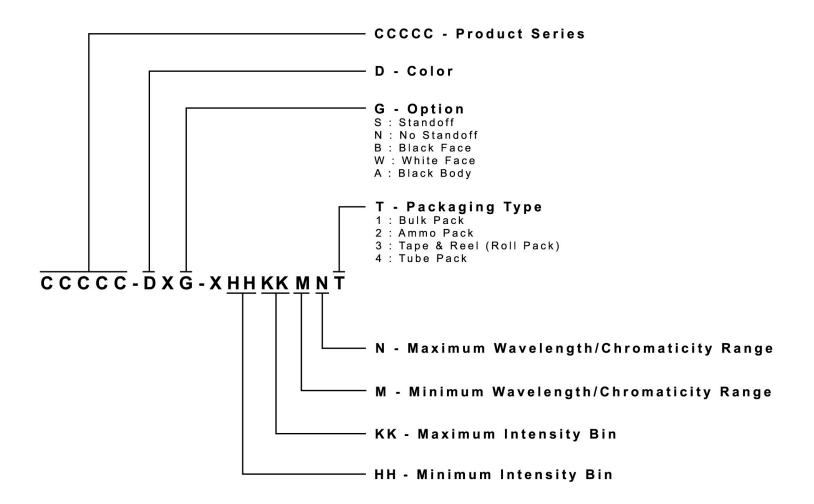
Users should be cautioned not to stare at the light of this LED product. The bright light can damage the eye.



KIT NUMBER SYSTEM

All dimensions in mm.Cree LED lamps are tested and sorted into performance bins. A bin is specified by ranges of color, forward voltage, and brightness. Sorted LEDs are packaged for shipping in various convenient options. Please refer to the "Cree LED Lamp Packaging Standard" document for more information about shipping and packaging options.

Cree LEDs are sold by order codes in combinations of bins called kits. Order codes are configured in the following manner:





PACKAGING

Features:

- The LEDs are packed in cardboard boxes after packaging in normal or anti-electrostatic bags.
- Cardboard boxes will be used to protect the LEDs from mechanical shock during transportation.
- The boxes are not water resistant, and they must be kept away from water and moisture.
- The Bulk Pack types of packaging.
- Max 500 pcs per bulk and Max 2500 pcs per ammo.

Bulk Pack Packaging Type:

Ammo Pack Packaging Type:

