

Chipsmall Limited consists of a professional team with an average of over 10 year of expertise in the distribution of electronic components. Based in Hongkong, we have already established firm and mutual-benefit business relationships with customers from, Europe, America and south Asia, supplying obsolete and hard-to-find components to meet their specific needs.

With the principle of "Quality Parts, Customers Priority, Honest Operation, and Considerate Service", our business mainly focus on the distribution of electronic components. Line cards we deal with include Microchip, ALPS, ROHM, Xilinx, Pulse, ON, Everlight and Freescale. Main products comprise IC, Modules, Potentiometer, IC Socket, Relay, Connector. Our parts cover such applications as commercial, industrial, and automotives areas.

We are looking forward to setting up business relationship with you and hope to provide you with the best service and solution. Let us make a better world for our industry!



Contact us

Tel: +86-755-8981 8866 Fax: +86-755-8427 6832

Email & Skype: info@chipsmall.com Web: www.chipsmall.com

Address: A1208, Overseas Decoration Building, #122 Zhenhua RD., Futian, Shenzhen, China









Cree® 5mm Round LED C512A-WNS/WNN



PRODUCT DESCRIPTION

Round LEDs offer superior light output for excellent readability in sunlight and dependable performance. They provide extremely stable light output over long periods of time.

These lamps are made with an advanced optical grade epoxy offering superior high temperature and high moisture resistance performance in lighting and illumination applications.

FEATURES

- Size (mm): 5
- Color Temperatures:
 Cool White:
 Min . (4600K) / Typical (9000K)
- Luminous Intensity (mcd) C512A-WNS/WNN: (8200-32900)
- Viewing angle: C512A-WNS/WNN: 25 degree
- Lead-Free
- RoHS Compliant

APPLICATIONS

- Torch
- Channel Letter
- Retail Display Lighting



ABSOLUTE MAXIMUM RATINGS $(T_A = 25^{\circ}C)$

Items	Symbol	Absolute Maximum Rating	Unit
Forward Current	$I_{_{\rm F}}$	25	mA
Peak Forward Current Note	$I_{_{FP}}$	100	mA
Reverse Voltage	V_R	5	V
Power Dissipation	$P_{_{\mathrm{D}}}$	100	mW
Operation Temperature	T_{opr}	-40 ~ +95	°C
Storage Temperature	T_{stg}	-40 ~ +100	°C
Lead Soldering Temperature	T_{sol}	Max. 260°C for 3 sec. max. (3 mm from the base of the epoxy bulb)	

Note: Pulse width ≤ 0.1 msec, duty $\leq 1/10$.

TYPICAL ELECTRICAL & OPTICAL CHARACTERISTICS ($T_A = 25$ °C)

Characteristics	Color	Symbol	Condition	Unit	Minimum	Typical	Maximum
Forward Voltage	WNS/WNN	V _F	$I_F = 20 \text{ mA}$	V		3.2	4.0
Reverse Current	WNS/WNN	I_R	$V_R = 5 V$	μΑ			100
Luminous Intensity	WNS/WNN	I_{V}	$I_F = 20 \text{ mA}$	mcd	8200	18000	
Chromaticity	MAIC (MANN	x	$I_F = 20 \text{ mA}$			0.2877	
Coordinates	WNS/WNN	У	$I_F = 20 \text{ mA}$			0.2831	
50% Power Angle	WNS/WNN	2θ1⁄2	$I_F = 20 \text{ mA}$	deg		25	



INTENSITY BIN LIMIT ($I_F = 20 \text{ mA}$)

Cool White(C512A-WNS/WNN)

Bin Code	Min.(mcd)	Max.(mcd)
Z0	8200	12000
A0	12000	16800
В0	16800	23500
C0	23500	32900

 \bullet Tolerance of measurement of luminous intensity is $\pm 15\%$

VF BIN LIMIT ($I_F = 20 \text{ mA}$)

Cool White(C512A-WNS/WNN)

Bin Code	Min.(V)	Max.(V)
27	2.8	3.0
28	3.0	3.2
29	3.2	3.4
2a	3.4	3.6
2b	3.6	3.8
2c	3.8	4.0

• Tolerance of measurement of VF is ±0.05V.



Bin Code	Sub- bin	x	У
		0.2449	0.2288
	Wa1	0.2497	0.2384
	Wal	0.2543	0.2356
		0.2497	0.2267
		0.2497	0.2267
	Wa2	0.2543	0.2356
	vvaz	0.2589	0.2328
		0.2545	0.2245
		0.2497	0.2384
	Wa3	0.2545	0.2480
	Was	0.2589	0.2445
		0.2543	0.2356
		0.2543	0.2356
	VA/= 4	0.2589	0.2445
	Wa4	0.2633	0.2410
W1		0.2589	0.2328
VV I		0.2545	0.2245
	Wb1	0.2589	0.2328
	WDI	0.2635	0.2299
		0.2593	0.2223
		0.2593	0.2223
	Wb2	0.2635	0.2299
	WDZ	0.2680	0.2270
		0.2640	0.2200
		0.2589	0.2328
	Wb3	0.2633	0.2410
	WDS	0.2677	0.2375
		0.2635	0.2299
		0.2635	0.2299
	Wb4	0.2677	0.2375
	WD4	0.2720	0.2340
		0.2680	0.2270

Bin	Sub-	х	у
Code	e bin	0,2545	0,2480
		0.2593	0.2575
	Wc1	0.2635	0.2573
		0.2589	0.2445
		0.2589	0.2445
		0.2635	0.2534
	Wc2	0.2677	0.2493
		0.2633	0.2410
		0.2593	0.2575
		0.2640	0.2670
	Wc3	0.2680	0.2623
		0.2635	0.2534
		0.2635	0.2534
		0.2680	0.2623
	Wc4	0.2720	0.2575
		0.2677	0.2493
W1		0.2633	0.2410
		0.2677	0.2493
	Wd1	0.2718	0.2451
		0.2677	0.2375
		0.2677	0.2375
		0.2718	0.2451
	Wd2	0.2760	0.2410
		0.2720	0.2340
		0.2677	0.2493
		0.2720	0.2575
	Wd3	0.2760	0.2528
		0.2718	0.2451
		0.2718	0.2451
	Wd4	0.2760	0.2528
	Wd4	0.2800	0.2480
		0.2760	0.2410

Bin Code	Sub- bin	x	У
		0.2640	0.2670
	a	0.2688	0.2765
	We1	0.2726	0.2711
		0.2680	0.2623
		0.2680	0.2623
	W-2	0.2726	0.2711
	We2	0.2764	0.2658
		0.2720	0.2575
		0.2688	0.2765
	W-2	0.2735	0.2860
	We3	0.2772	0.2800
		0.2726	0.2711
		0.2726	0.2711
	We4	0.2772	0.2800
	we4	0.2808	0.2740
W2		0.2764	0.2658
VV Z		0.2720	0.2575
	Wf1	0.2764	0.2658
	AALT	0.2802	0.2604
		0.2760	0.2528
		0.2760	0.2528
	Wf2	0.2802	0.2604
	VVIZ	0.2840	0.2550
		0.2800	0.2480
		0.2764	0.2658
	Wf3	0.2808	0.2740
	WIS	0.2844	0.2680
		0.2802	0.2604
		0.2802	0.2604
	Wf4	0.2844	0.2680
	VVT4	0.2880	0.2620
		0.2840	0.2550

• Tolerance of measurement of the color coordinates is ± 0.01 .



Bin Code	Sub- bin	x	у
		0.2735	0.2860
	\\/ - 1	0.2783	0.2955
	Wg1	0.2817	0.2889
		0.2772	0.2800
		0.2772	0.2800
	Wa2	0.2817	0.2889
	Wg2	0.2852	0.2823
		0.2808	0.2740
		0.2783	0.2955
	W-2	0.2830	0.3050
	Wg3	0.2863	0.2978
		0.2817	0.2889
		0.2817	0.2889
	\M4	0.2863	0.2978
	Wg4	0.2895	0.2905
W2		0.2852	0.2823
VV Z		0.2808	0.2740
	Wh1	0.2852	0.2823
	WIT	0.2886	0.2756
		0.2844	0.2680
		0.2844	0.2680
	Wh2	0.2886	0.2756
	VVIIZ	0.2920	0.2690
		0.2880	0.2620
		0.2852	0.2823
	Wh3	0.2895	0.2905
	VVIIS	0.2928	0.2833
		0.2886	0.2756
		0.2886	0.2756
	Wh4	0.2928	0.2833
	VVII4	0.2960	0.2760
		0.2920	0.2690

Bin Code	Sub- bin	x	у
Code	DIII	0,2830	0.3050
		0.2890	0.3130
	Wj1	0.2918	0.3048
		0.2863	0.2978
		0.2863	0.2978
		0.2918	0.3048
	Wj2	0.2947	0.2967
		0.2895	0.2905
		0.2890	0.3130
		0.2950	0.3210
	Wj3	0.2974	0.3119
		0.2918	0.3048
		0.2918	0.3048
	144: 4	0.2974	0.3119
	Wj4	0.2998	0.3028
W/2		0.2947	0.2967
W3		0.2895	0.2905
	14/L-4	0.2947	0.2967
	Wk1	0.2975	0.2890
		0.2928	0.2833
		0.2928	0.2833
	Wk2	0.2975	0.2890
	VVKZ	0.3003	0.2813
		0.2960	0.2760
		0.2947	0.2967
	Wk3	0.2998	0.3028
	WK3	0.3022	0.2946
		0.2975	0.2890
		0.2975	0.2890
	Wk4	0.3022	0.2946
	WK4	0.3045	0.2865
		0.3003	0.2813

Bin Code	Sub- bin	x	У
		0.2950	0.3210
	\\/1	0.3010	0.3290
	Wm1	0.3030	0.3190
		0.2974	0.3119
		0.2974	0.3119
	W/ 2	0.3030	0.3190
	Wm2	0.3050	0.3090
		0.2998	0.3028
		0.3010	0.3290
	W/ 2	0.3070	0.3370
	Wm3	0.3085	0.3260
		0.3030	0.3190
		0.3030	0.3190
	W/ma 4	0.3085	0.3260
	Wm4	0.3100	0.3150
W3		0.3050	0.3090
W3		0.2998	0.3028
	\A/ 4	0.3050	0.3090
	Wn1	0.3070	0.3005
		0.3022	0.2946
		0.3022	0.2946
	\\/m2	0.3070	0.3005
	Wn2	0.3090	0.2920
		0.3045	0.2865
		0.3050	0.3090
	\\/ m 2	0.3100	0.3150
	Wn3	0.3115	0.3060
		0.3070	0.3005
		0.3070	0.3005
	Mr. 4	0.3115	0.3060
	Wn4	0.3130	0.2970
		0.3090	0.2920

ullet Tolerance of measurement of the color coordinates is ± 0.01 .



Bin Code	Sub- bin	x	у
		0.3070	0.3370
	\M/m1	0.3130	0.3430
	Wp1	0.3140	0.3320
		0.3085	0.3260
		0.3085	0.3260
	Wp2	0.3140	0.3320
	WPZ	0.3150	0.3210
		0.3100	0.3150
		0.3130	0.3430
	Wn2	0.3190	0.3490
	Wp3	0.3195	0.3380
		0.3140	0.3320
		0.3140	0.3320
	Wn4	0.3195	0.3380
	Wp4	0.3200	0.3270
W4		0.3150	0.3210
VV4		0.3100	0.3150
	Wq1	0.3150	0.3210
	wqı	0.3163	0.3118
		0.3115	0.3060
		0.3115	0.3060
	Wq2	0.3163	0.3118
	wyz	0.3175	0.3025
		0.3130	0.2970
		0.3150	0.3210
	Ma2	0.3200	0.3270
	Wq3	0.3208	0.3173
		0.3163	0.3118
		0.3163	0.3118
	Wq4	0.3208	0.3173
	wq4	0.3215	0.3075
		0.3175	0.3025

Bin	Sub-	x	у
Code	bin		, , , , , , , , , , , , , , , , , , ,
		0.3190	0.3490
	Wr1	0.3245	0.3545
		0.3248	0.3438
		0.3195	0.3380
		0.3195	0.3380
	Wr2	0.3248	0.3438
	VVIZ	0.3250	0.3330
		0.3200	0.3270
		0.3245	0.3545
	Wr3	0.3300	0.3600
	VVIS	0.3300	0.3495
		0.3248	0.3438
		0.3248	0.3438
	Wr4	0.3300	0.3495
	VV Г-4	0.3300	0.3390
W4		0.3250	0.3330
VV4		0.3200	0.3270
	W-4	0.3250	0.3330
	Ws1	0.3255	0.3230
		0.3208	0.3173
		0.3208	0.3173
	W-2	0.3255	0.3230
	Ws2	0.3260	0.3130
		0.3215	0.3075
		0.3250	0.3330
	W-2	0.3300	0.3390
	Ws3	0.3300	0.3285
		0.3255	0.3230
		0.3255	0.3230
		0.3300	0.3285
	Ws4	0.3300	0.3180
		0.3260	0.3130

Bin Code	Sub- bin	х	у
	Wt1	0.3300	0.3600
		0.3378	0.3663
		0.3375	0.3563
		0.3300	0.3495
	Wt2	0.3300	0.3495
		0.3375	0.3563
		0.3372	0.3463
		0.3300	0.3390
		0.3378	0.3663
	Wt3	0.3455	0.3725
	Wt3	0.3449	0.3630
		0.3375	0.3563
	Wt4	0.3375	0.3563
		0.3449	0.3630
		0.3443	0.3535
W5		0.3372	0.3463
WJ	Wu1	0.3300	0.3390
		0.3372	0.3463
		0.3368	0.3363
		0.3300	0.3285
	Wu2	0.3300	0.3285
		0.3368	0.3363
		0.3365	0.3263
		0.3300	0.3180
	Wu3	0.3372	0.3463
		0.3443	0.3535
		0.3437	0.3440
		0.3368	0.3363
	Wu4	0.3368	0.3363
		0.3437	0.3440
		0.3430	0.3345
		0.3365	0.3263

• Tolerance of measurement of the color coordinates is ± 0.01 .

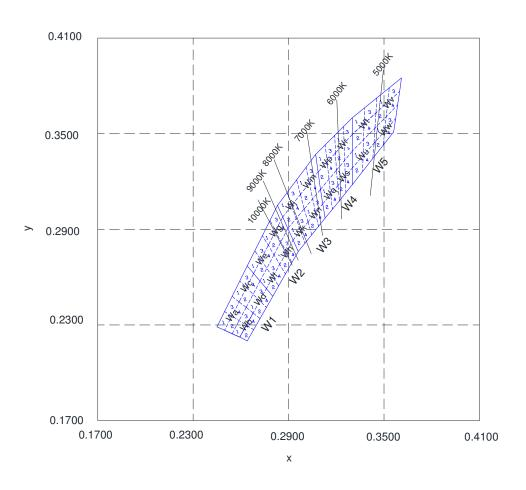


Bin Code	Sub- bin	x	у	
	Wv1	0.3455	0.3725	
		0.3533	0.3788	
		0.3523	0.3698	
		0.3449	0.3630	
	Wv2	0.3449	0.3630	
		0.3523	0.3698	
		0.3514	0.3608	
		0.3443	0.3535	
	Wv3	0.3533	0.3788	
		0.3610	0.3850	
		0.3598	0.3765	
		0.3523	0.3698	
	Wv4	0.3523	0.3698	
		0.3598	0.3765	
		0.3585	0.3680	
W5		0.3514	0.3608	
WS	Ww1	0.3443	0.3535	
		0.3514	0.3608	
		0.3505	0.3518	
		0.3437	0.3440	
	Ww2	0.3437	0.3440	
		0.3505	0.3518	
		0.3495	0.3428	
		0.3430	0.3345	
	Ww3	0.3514	0.3608	
		0.3585	0.3680	
		0.3573	0.3595	
		0.3505	0.3518	
	Ww4	0.3505	0.3518	
		0.3573	0.3595	
		0.3560	0.3510	
		0.3495	0.3428	

ullet Tolerance of measurement of the color coordinates is ± 0.01 .



CIE CHROMATICITY DIAGRAM





ORDER CODE TABLE*

Color	Kit Number	Viewing Angle	Luminous Intensity (mcd)		Calan Bin Cada	De desert	Chan da ff
			Min.	Max.	Color Bin Code	Package	Standoff
Cool White	C512A-WNS-CZ0C0151	25	8200	32900	W1,W2,W3,W4,W5	Bulk	Yes
Cool White	C512A-WNS-CZ0B0151	25	8200	23500	W1,W2,W3,W4,W5	Bulk	Yes
Cool White	C512A-WNS-CA0C0151	25	12000	32900	W1,W2,W3,W4,W5	Bulk	Yes
Cool White	C512A-WNS-CZ0C0152	25	8200	32900	W1,W2,W3,W4,W5	Ammo	Yes
Cool White	C512A-WNS-CZ0B0152	25	8200	23500	W1,W2,W3,W4,W5	Ammo	Yes
Cool White	C512A-WNS-CA0C0152	25	12000	32900	W1,W2,W3,W4,W5	Ammo	Yes
Cool White	C512A-WNN-CZ0C0151	25	8200	32900	W1,W2,W3,W4,W5	Bulk	No
Cool White	C512A-WNN-CZ0B0151	25	8200	23500	W1,W2,W3,W4,W5	Bulk	No
Cool White	C512A-WNN-CA0C0151	25	12000	32900	W1,W2,W3,W4,W5	Bulk	No
Cool White	C512A-WNN-CZ0C0152	25	8200	32900	W1,W2,W3,W4,W5	Ammo	No
Cool White	C512A-WNN-CZ0B0152	25	8200	23500	W1,W2,W3,W4,W5	Ammo	No
Cool White	C512A-WNN-CA0C0152	25	12000	32900	W1,W2,W3,W4,W5	Ammo	No

Notes:

- 1. The above kit numbers represent order codes that include multiple intensity-bin and color-bin codes. Only one intensity-bin code and one color-bin code will be shipped on each bulk. Single intensity-bin code and single color-bin codes will not be orderable.
- 2. Please refer to the "Cree LED Lamp Reliability Test Standards" document for reliability test conditions.
- 3. Please refer to the "Cree LED Lamp Soldering & Handling" document for information about how to use this LED product safely.



GRAPHS

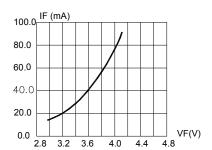


FIG.1 FORWARD CURRENT VS. FORWARD VOLTAGE.

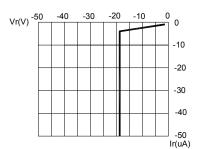
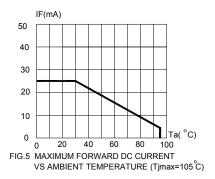


FIG.3 REVERSE CURRENT VS. REVERSE VOLTAGE.



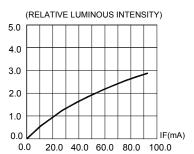


FIG.2 RELATIVE LUMINOUS INTENSITY VS. FORWARD CURRENT

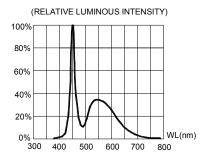
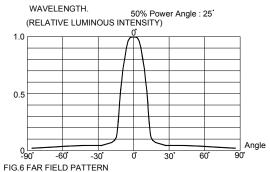


FIG.4 RELATIVE LUMINOUS INTENSITY VS.



The above data are collected from statistical figures that do not necessarily correspond to the actual parameters of each single LED. Hence, these data will be changed without further notice.



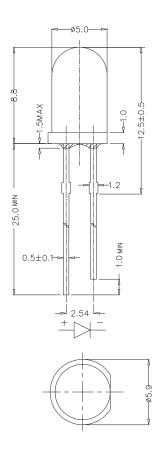
MECHANICAL DIMENSIONS

All dimensions are in mm. Tolerance is ± 0.25 mm unless otherwise noted.

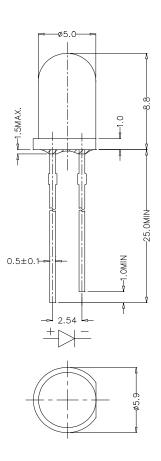
An epoxy meniscus may extend about 1.5 mm down the leads.

Burr around bottom of epoxy may be 0.5 mm max.

C512A-WNS:



C512A-WNN:



NOTES

RoHS Compliance

The levels of environmentally sensitive, persistent biologically toxic (PBT), persistent organic pollutants (POP), or otherwise restricted materials in this product are below the maximum concentration values (also referred to as the threshold limits) permitted for such substances, or are used in an exempted application, in accordance with EU Directive 2002/95/EC on the restriction of the use of certain hazardous substances in electrical and electronic equipment (RoHS), as amended through April 21, 2006.

Vision Advisory Claim

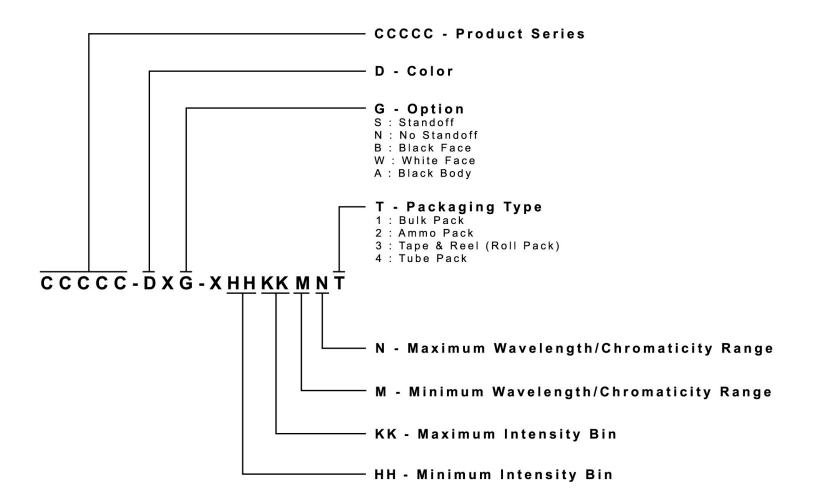
Users should be cautioned not to stare at the light of this LED product. The bright light can damage the eye.



KIT NUMBER SYSTEM

All dimensions in mm.Cree LED lamps are tested and sorted into performance bins. A bin is specified by ranges of color, forward voltage, and brightness. Sorted LEDs are packaged for shipping in various convenient options. Please refer to the "Cree LED Lamp Packaging Standard" document for more information about shipping and packaging options.

Cree LEDs are sold by order codes in combinations of bins called kits. Order codes are configured in the following manner:





PACKAGING

Features:

- The LEDs are packed in cardboard boxes after packaging in normal or anti-electrostatic bags.
- Cardboard boxes will be used to protect the LEDs from mechanical shock during transportation.
- The boxes are not water resistant, and they must be kept away from water and moisture.
- The Bulk Pack types of packaging.
- Max 500 pcs per bulk and Max 2500 pcs per ammo.

Bulk Pack Packaging Type:

Ammo Pack Packaging Type:

