

Chipsmall Limited consists of a professional team with an average of over 10 year of expertise in the distribution of electronic components. Based in Hongkong, we have already established firm and mutual-benefit business relationships with customers from, Europe, America and south Asia, supplying obsolete and hard-to-find components to meet their specific needs.

With the principle of "Quality Parts, Customers Priority, Honest Operation, and Considerate Service", our business mainly focus on the distribution of electronic components. Line cards we deal with include Microchip, ALPS, ROHM, Xilinx, Pulse, ON, Everlight and Freescale. Main products comprise IC, Modules, Potentiometer, IC Socket, Relay, Connector. Our parts cover such applications as commercial, industrial, and automotives areas.

We are looking forward to setting up business relationship with you and hope to provide you with the best service and solution. Let us make a better world for our industry!



Contact us

Tel: +86-755-8981 8866 Fax: +86-755-8427 6832

Email & Skype: info@chipsmall.com Web: www.chipsmall.com

Address: A1208, Overseas Decoration Building, #122 Zhenhua RD., Futian, Shenzhen, China







Introduction

Designed in accordance with EIA standard RS-310, Vector subracks and modules offer versatility within a 19" rackmount format. All racks are adjustable in both height and depth, offering standard product solutions for standard and custom requirements.

All Subrack sizes are compatible with Vector prototyping boards (see Vectorbord section), and can accommodate other sizes as well. Several card quide types (metal or plastic, snap-in, rivet, or screw-down) are available.

Cages

VectorPak® Subrack and Module Subrack Types by Part Number Stem:

- CCK Card Cage frame kit. Kits with no card guides use 'F' in number (e.g., CCK13F/90). Other kits have 21 pair of guides included: 'S'= plastic snap-in type e.g., CCK13S/90; 'M' or 'P'= metal or plastic, fastened with hardware. Guide spacing
- CCA Same as CCK version, but all are assembled with guides.
- CMA Assembled Module Subrack for EFP modules. Modules available separately.
- **CCM** Assembled rack for **Card Mount Modules** (CM type). Modules available separately.

For Rack Accessories see page 41A

For Desktop outer enclosure, see page 42

New Item: CCK19F/90 (For max 11.5" x 13.5" cards)



Subrack Kits (CCK)

Assembled Module Subracks (CMA)



Assembled Subracks with Continuous Guide Plate



<u>/90</u>

Assembled Card Mount Subracks (CCM)

Assembled Subracks with Card Guides (CCA)

> **CCK** <u>S</u> <u>13</u>

Model Type

CCK - Kit only with snap-in card guides CCA - Factory assembled version of

CCK with snap-in card guides

CCM - Factory assembled card mount cage with snap-in card guides

CMA - Assembled module cage with module guides

Series Number (Max. Card Size) 12 - 3U (5.25") X 19" x 9" (4.5" x 4.5") 21 pair Card Guides included

13 - 3U (5.25") X 19" X 9" (4.5" x 6.5") 21 pair Card Guides included

14 - 3U (5.25") X 19" X 12" (4.5" x 9.6")

16 - 3U (5.25") X 19" X 15.75" (4.5" x 13.5") 15 - 4U (7.00") X 19" X 12" (6.25" x 9.6")

20 - 4U (7.00") X 19" X 15.75" (6.25" x 13.5")

17 - 5U (8.75") X 19" X 12" (8.00" x 11.0")

18 - 6U (10.50") X 19" X 15.75" (9.75" x 13.5")

19 - 7U (12.25") X 19" X 15.75" (11.5" x 13.5")

100 -7U (12.25") X 19" X 9.00" (11.5" x 7")

Note: /90 denotes side walls with .200" slot width On CCA, K frames only also denotes snap-in version

- F Frame only, snap-in plastic, metal or plastic screw-down card guides available separately
- C Continuous guide plate, assembled cage only
- Sanp-in guides included
- M Screw-in Aluminum card guides
- P Screw-in plastic card guides

CMA 13 or 14 - XX/90

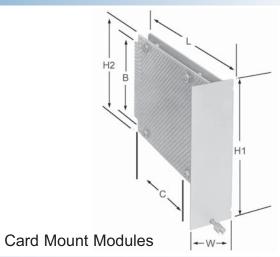
- 16 Designed for 1.6" wide EFP modules 20 - Designed for 2.0" wide EFP modules

30 - Designed for 3.0" wide EFP modules

Cardmount Subracks



- Accepts CM45A65 Card Mount Modules
- Card guide positions are variable at .25" increments
- Assembled module rack plastic snap-in install on 1" centers
- Different width modules may be inserted interchangeable without guide changes
- · Card mount modules (CM Series) with 1" to 4" widths
- · For 3U and 4U applications
- Adjustable rear struts for connection of backplanes (struts available separately)
- .062" thick aluminum plates are inserted into guide; PC Card is attached firmly to plate
- Front panels on card mount may be removed for custom punching, plating and printing
- Modules may be secured by thumb screws (SC10-3A, 10-32 included)
- For Desktop outer enclosure, see page 42



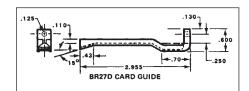
	Part No.	Hei	_		Length			Module	Card
		H1	H2	W	L	В	С	Rack	Guide
	CM45A65-1	5.25"	4.5"	1.0"	6.57"	3.8"	3.6"	CCM13S	CG2-65
	CM45A65-2	5.25"	4.5"	2.0"	6.57"	3.8"	3.6"	CCM13S	CG2-65
	CM45A65-4	5.25"	4.5"	4.0"	6.57"	3.8"	3.6"	CCM13S	CG2-65
	CM45B95-1	5.25"	4.5"	1.0"	9.57"	3.8"	6.6"	CCM14S	CG2-95
	CM45B95-2	5.25"	4.5"	2.0"	9.57"	3.8"	6.6"	CCM14S	CG2-95
	CM45B95-4	5.25"	4.5"	4.0"	9.57"	3.8"	3.6"	CCM14S	CG2-95
	CM62F95-1	7.0"	6.25"	1.0"	9.57"	5.5"	6.6"	CCM15S	CG2-95
	CM62F95-2	7.0"	6.25"	2.0"	9.57"	5.5"	6.6"	CCM15S	CG2-95
	CM62F95-4	7.0"	6.25"	4.0"	9.57"	5.5"	6.6"	CCM15S	CG2-95
	CM90F95-1	10.5"	9.00"	1.0"	9.57"	7.6"	6.6"	CCM18S	CG2-95
)	CM90F95-2	10.5"	9.00"	2.0"	9.57"	7.6"	6.6"	CCM18S	CG2-95
′	CM90F95-4	10.5"	9.00"	4.0"	9.57"	7.6"	6.6"	CCM18S	CG2-95

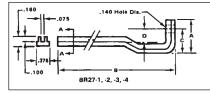
Card Guides

Free Standing Connector Mounted Card Guides

Secure connection, rugged support of 0.062" thick, free standing circuit boards. For applications in which space is at a premium. Several sizes and styles available. Aluminum alloy construction. Mounting hardware included (HD55 Hardware Kit)

Part No.	Use With Connector	Α	В	С	D	For Use With
BR27D	R644	.60"	2.96"	.47"	.25"	4.5" wide Plugbords with centered contacts, such as Vector 3677, 3682 and 3662 series








Typical BR27 mounting

(Ordering Table see page 37)



Module Subracks



- 1.6", 2.0" and 3.0" evenly spaced modules are accepted
- Side Panels -double screw attachment to wide TSW \ (1.75") metal strut
- Rear Struts-adjustable in width and height-BR16-1 bracket
- Special aluminum extruded case guides and spacers provide secure mounting for modules
- Standard 19" width. Other widths available by special order.
- · Filler panels available where mixing widths creates gaps
- Aluminum construction
- · Paint or color anodize options available

CMA Module Racks

These cages provide attractive, sturdy, and mechanically excellent housing to enclose electronic assemblies.

These units have the benefits and features of custom enclosures without the expense.

EFP modules feature aluminum extruded sides to accept PC cards. Extended front panels on modules allow thumb screw locking of module to subrack for easy insertion and extraction. The extended front panel also provides an attractive appearance.

Side panels fasten to sturdy Vector TSW model (1.75" wide) Struts with two screws. Subrack models accept widths of 1.6", 2.0", and 3.0" EFP modules; 4.5" module optional. Rear struts are adjustable in width and height.

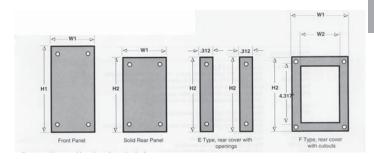
(Ordering Table see page 37)

EFP Modules



- Extended front panels provide thumb screw mounting & flush fit from module to module & with strut line.
- · Modules provide shielding; H.F. shielding optional
- Front panels may be customized -cutouts, print ing & color.
- All covers have locking detent; slides out of groove when released
- · Supplied in Kit form
- Modules with 6.5" depth accept 4.5" x 6.5" cards
- Modules with 9.7" depth accept 4.5" x 9.6" cards

For Side Panels & Mounting Hardware see page 41B



	16'4 T						Full Rea	ar Panel P	iece Parts
Part No.	Kit Type	L	W1	W2	H1	H2	Front	Rear	F
	F						Panel#	Cover	Cutouts
EFP164A66	EFP164A66F	6.5"	1.65"	1.31"	5.22"	4.62	FP16-52	BP13-4	BP13-4F
EFP164A97	EFP164A97F	9.6"	1.65"	1.31"	5.22"	4.62"	FP16-52	BP13-4	BP13-4F
EFP204A66	EFP204A66F	6.5"	2.05"	1.71"	5.22"	4.62"	FP2A52	BP17-4	BP17-4F
FP204A97	EFP204A97F	9.6"	2.05"	1.71"	5.22"	4.62"	FP2A52	BP17-4	BP17-4F
EFP304A66	EFP304A66F	6.5"	3.05"	2.71"	5.22"	4.62"	FP3A52	BP27-4	BP27-4F
EFP304A97	EFP304A97F	9.6"	3.05"	2.71"	5.22"	4.62"	FP3A52	BP27-4	BP27-4F
EFP454A66	EFP454A66F	6.5"	4.55"	4.21"	5.22"	4.62"	FP3A52	BP27-4	BP27-4F
EFP454A97	EFP454A97F	9.6"	4.55"	4.21"	5.22"	4.62"	FP45A52	BP42-4	BP42-4F
panel inounting hole layout	250	-1.10	-	-	1.6	160	-	3.00 - SEE	DETAIL

P/N HA11/2 Handle Pkg 2

08 ELECTRONICS & TECHNOLOGY, INC.
M A Fine Technology Group

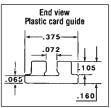
Subracks - VectorPak®


Card Guides

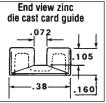


Tapered slot, snap-in card guides provide easy installation/removal

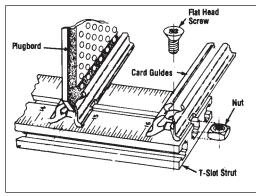








High quality card guides feature tapered slots for easy insertion. Snap-in nylon models provide easy installation and removal without tools, and can be positioned at 0.25" increments when used with Vector-Pak T-struts (TS169-6/90). Screw-mounted models (installation hardware included) are available in metal or plastic and provide variable positioning along entire length of strut. Holes for mounting guides to struts are based on center-to-center multiples of 0.75". All materials are flame retardant.



Metal or plastic screw down card guides attach with SC4-27/25 flat head screw and NT4-7PA square nut

Card Guide Ordering Table

Part No.	Туре	Length	Centers	Card Length	Application
CG2-45P CG2-45S CG2-50P CG2-65M CG2-65P CG2-65S CG2-80M CG2-80P CG2-80S	Plastic, Screw Nylon, Snap-in Plastic, Screw Metal, Screw Plastic, Screw Nylon, Snap-in Metal, Screw Plastic, Screw Nylon, Snap-in	2.89" 3.17" 4.36" 5.42" 5.42" 6.64" 6.64" 6.93"	2.25" 2.25" 3.75" 4.50" 4.50" 6.00" 6.00"	4.50" 4.50" 5.00 6.50" 6.50" 6.50" 8.00" 8.00"	Subrack series 12, 13, 14, 17, 18 & 100 and Vector P series sidewalls Subrack series 14, 15, 17, 18 and 100
CG2-95M	Metal, Screw	8.14"	7.50"	9.50"	and Vector P series sidewalls ending in
CG2-95P	Plastic, Screw	8.14"	7.50"	9.50"	
CG2-95S	Nylon, Snap-in	8.43"	7.50"	9.50"	119 or 156
CG2-135M	Metal, Screw	13.19"	12.55"	13.50"	CCA19

Packages of 12 ea. Screw-down types include installation hardware and are available in custom lengths on request.

