

Chipsmall Limited consists of a professional team with an average of over 10 year of expertise in the distribution of electronic components. Based in Hongkong, we have already established firm and mutual-benefit business relationships with customers from, Europe, America and south Asia, supplying obsolete and hard-to-find components to meet their specific needs.

With the principle of "Quality Parts, Customers Priority, Honest Operation, and Considerate Service", our business mainly focus on the distribution of electronic components. Line cards we deal with include Microchip, ALPS, ROHM, Xilinx, Pulse, ON, Everlight and Freescale. Main products comprise IC, Modules, Potentiometer, IC Socket, Relay, Connector. Our parts cover such applications as commercial, industrial, and automotives areas.

We are looking forward to setting up business relationship with you and hope to provide you with the best service and solution. Let us make a better world for our industry!



Contact us

Tel: +86-755-8981 8866 Fax: +86-755-8427 6832


Email & Skype: info@chipsmall.com Web: www.chipsmall.com

Address: A1208, Overseas Decoration Building, #122 Zhenhua RD., Futian, Shenzhen, China









Features

- RoHS compliant*
- Low power loss and high efficiency
- High current capability
- Low profile package

Applications

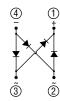
- AC operated products
- Computer monitors
- Set-top boxes
- Cable modems

CD-HD2x(L) Series Surface Mount Schottky Bridge Rectifier Diode

General Information

The markets of portable communications, computing and video equipment are challenging the semiconductor industry to develop increasingly smaller electronic components.

Bourns offers Schottky Bridge Rectifier Diodes for rectification applications in a compact chip package 0.24 " x 0.19 " size format, which offers PCB real estate savings and are considerably smaller than standard parts. The Schottky Bridge Rectifier Diodes offer a forward current of 2 A with a choice of repetitive peak reverse voltages between 40 V and 100 V.



Absolute Maximum Ratings (@ T_A = 25 °C Unless Otherwise Noted)

Parameter	Council of	CD-					1114
	Symbol	HD2004	HD2006	HD201	HD2006L	HD201L	Unit
Maximum Repetitive Peak Reverse Voltage	V _{RRM}	40	60	100	60	100	V
Maximum Average Forward Rectified Current (T _A = 55 °C)	lF(AV)	2.0				Α	
Peak Forward Surge Current 8.3 ms Single Half Sine-Wave Superimposed on Rated Load (JEDEC Method)	IFSM	50.0 60.0			60.0	А	
Operating Temperature Range	TJ	-55 to +125			°C		
Storage Temperature Range	TSTG	-55 to +125			°C		

Electrical Characteristics (@ T_A = 25 °C Unless Otherwise Noted)

Dovometer	Complete	CD-HD2x(L)					1111
Parameter Sym		Test (Conditions Min.		Тур. Мах		Unit
Instantaneous Forward Voltage		IF = 2 A	CD-HD2004		0.49	0.5	V
			CD-HD2006		0.60	0.70	
	V _F		CD-HD201		0.75	0.85	
			CD-HD2006L		0.50	0.55	
			CD-HD201L		0.74	0.80	
Repetitive Peak Reverse Current		VR = VRRM TA = +25 °C	CD-HD2004		0.025	0.20	mA
			CD-HD2006		0.025	0.20	
	IRRM		CD-HD201		0.025	0.20	
			CD-HD2006L		0.03	0.2	
			CD-HD201L		0.001	0.10	
Junction Capacitance	CJ	V _R = 4 V, f = 1.0 MHz	CD-HD2x(L)x			250	pF
Thermal Resistance, Junction to Air		Junction to Ambient (NOTE 1)	CD-HD2004		110		°C/W
			CD-HD2006		110		
	R _{th(JA)}		CD-HD201		110		
			CD-HD2006L		110		
			CD-HD201L		146		
Thermal Resistance, Junction to Lead		Junction to Lead (NOTE 1)	CD-HD2004		15		°C/W
			CD-HD2006		15		
	R _{th(JC)}		CD-HD201		15		
	(50)		CD-HD2006L		15		
			CD-HD201L		30		

NOTE 1: Measured when mounted on PCB with 5.0 mm x 5.0 mm (0.2 " x 0.2 ") copper pad areas.

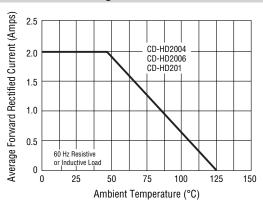
The device characteristics and parameters in this data sheet can and do vary in different applications and actual device performance may vary over time. Users should verify actual device performance in their specific applications.

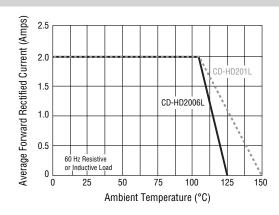
^{*}RoHS Directive 2002/95/EC Jan. 27, 2003 including annex and RoHS Recast 2011/65/EU June 8, 2011. Specifications are subject to change without notice.

CD-HD2x(L) Series Surface Mount Schottky Bridge Rectifier Diode **BOURNS**°

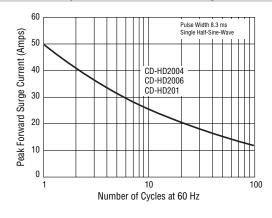
Rating and Characteristic Curves

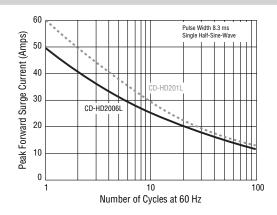
Forward Current Derating Curve



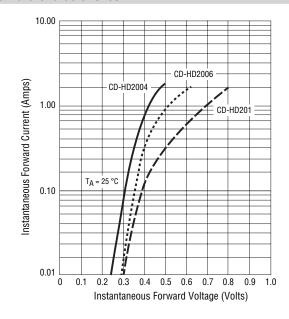


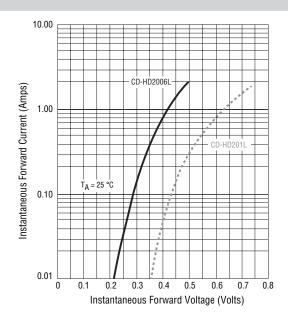
Maximum Non-Repetitive Peak Forward Surge Current





Forward Characteristics

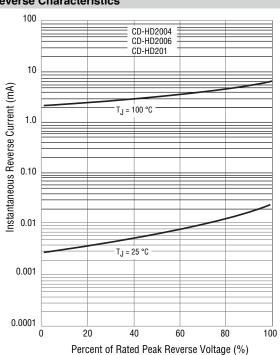


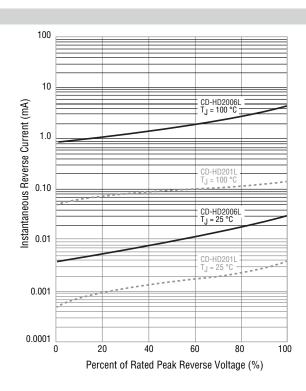


CD-HD2x(L) Series Surface Mount Schottky Bridge Rectifier Diode **FOURNS**®

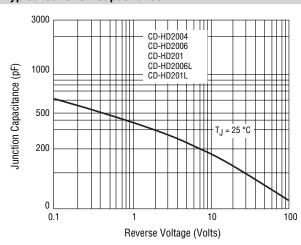
Rating and Characteristic Curves

Reverse Characteristics





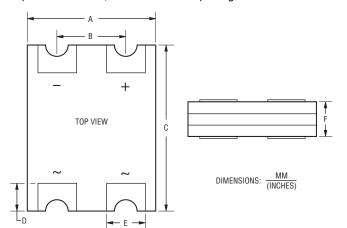
Typical Junction Capacitance



CD-HD2x(L) Series Surface Mount Schottky Bridge Rectifier Diode **BOURNS**°

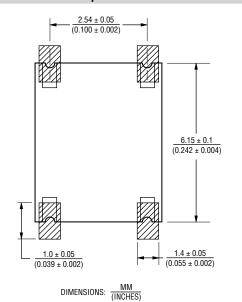
Product Dimensions

This is an RoHS2 compliant product, packaged with FRP substrate and is epoxy underfilled. The terminals are pure tin plated (lead free) and are solderable per MIL-STD-750, Method 2026. The package and dimensions are shown below.



Dimensions		
А	4.65 - 4.85 (0.183 - 0.191)	
В	2.49 - 2.59 (0.098 - 0.102)	
С	6.05 - 6.25 (0.238 - 0.246)	
D	0.95 - 1.05 (0.037 - 0.041)	
E	1.35 - 1.45 (0.053 - 0.057)	
F	0.92 - 1.22 (0.036 - 0.048)	

Recommended Footprint



How to Order

CD - HD 2 004 L

Common Code
Chip Diode

Package
HD = HD Bridge Series

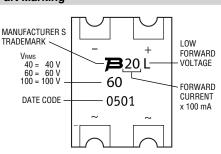
Average Forward Current
2 = 2 A

Reverse Voltage
004 = 40 V
006 = 60 V
01 = 100 V

Forward Voltage Suffix
(blank) = Standard Forward Voltage

Typical Part Marking

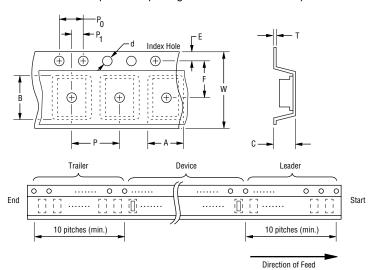
L = Low Forward Voltage

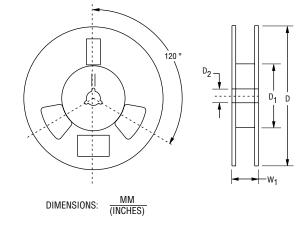


CD-HD2x(L) Series Surface Mount Schottky Bridge Rectifier Diode **BOURNS**°

Packaging Information

The surface mount product is packaged in a 12 mm x 8 mm tape and reel format per EIA-481 standard.





Item	Symbol	CD-HD2x(L)
Carrier Width	А	$\frac{5.20 \pm 0.30}{(0.205 \pm 0.012)}$
Carrier Length	В	$\frac{6.60 \pm 0.30}{(0.260 \pm 0.012)}$
Carrier Depth	С	$\frac{1.65 \pm 0.10}{(0.065 \pm 0.004)}$
Sprocket Hole	d	$\frac{1.50 \pm 0.10}{(0.059 \pm 0.004)}$
Reel Outside Diameter	D	330 (12.992)
Reel Inner Diameter	D ₁	<u>50.0</u> (1.969) MIN.
Feed Hole Diameter	D ₂	$\frac{13.0 \pm 0.50}{(0.512 \pm 0.02)}$
Sprocket Hole Position	Е	$\frac{1.75 \pm 0.10}{(0.069 \pm 0.004)}$
Punch Hole Position	F	$\frac{5.50 \pm 0.05}{(0.217 \pm 0.002)}$
Punch Hole Pitch	Р	$\frac{8.00 \pm 0.10}{(0.315 \pm 0.004)}$
Sprocket Hole Pitch	P ₀	$\frac{4.00 \pm 0.10}{(0.157 \pm 0.004)}$
Embossment Center	P ₁	$\frac{2.00 \pm 0.10}{(0.079 \pm 0.004)}$
Overall Tape Thickness	Т	<u>0.40</u> (0.016)
Tape Width	W	$\frac{12.00 \pm 0.30}{(0.472 \pm 0.012)}$
Reel Width	W ₁	14.4 (0.567) MAX.
Quantity per Reel		5,000

BOURNS®

Asia-Pacific:

Tel: +886-2 2562-4117 Email: asiacus@bourns.com

Europe:

Tel: +36 88 520 390

Email: eurocus@bourns.com

The Americas:

Tel: +1-951 781-5500

Email: americus@bourns.com

www.bourns.com