# imall

Chipsmall Limited consists of a professional team with an average of over 10 year of expertise in the distribution of electronic components. Based in Hongkong, we have already established firm and mutual-benefit business relationships with customers from, Europe, America and south Asia, supplying obsolete and hard-to-find components to meet their specific needs.

With the principle of "Quality Parts, Customers Priority, Honest Operation, and Considerate Service", our business mainly focus on the distribution of electronic components. Line cards we deal with include Microchip, ALPS, ROHM, Xilinx, Pulse, ON, Everlight and Freescale. Main products comprise IC, Modules, Potentiometer, IC Socket, Relay, Connector. Our parts cover such applications as commercial, industrial, and automotives areas.

We are looking forward to setting up business relationship with you and hope to provide you with the best service and solution. Let us make a better world for our industry!



# Contact us

Tel: +86-755-8981 8866 Fax: +86-755-8427 6832 Email & Skype: info@chipsmall.com Web: www.chipsmall.com Address: A1208, Overseas Decoration Building, #122 Zhenhua RD., Futian, Shenzhen, China



### Low VF Schottky Bridge Rectifiers

# CDBHD120L-G Thru 1100L-G

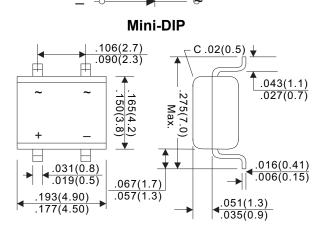
Reverse Voltage: 20 - 100 Volts Forward Current: 1.0 Amp

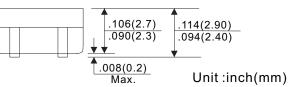
#### Features

- Low Vf Schottky barrier chips in bridge
- Metal-Semiconductor junction with guard ring
- High surge current capability
- Silicon epitaxial planar chips
- For use in low voltage, high efficiency inverters, free wheeling, and polarity protection applications
- · Lead-free part, meet RoHS requirements

#### **Mechanical Data**

- Case: Mini-Dip bridge (TO-269AA) plastic molded case
- Epoxy: UL94-V0 rated flame retardant
- Terminals: Solderable per MIL-STD-750 Method 2026
- Polarity: As marked on body
- Mounting Position: Any
- Weight: 0.0078 ounces, 0.22 grams





#### MAXIMUM RATING AND ELECTRICAL CHARACTERISTICS

Ratings at 25°C ambient temperature unless otherwise specified

CDBHD -	Symbols	120L	140L	160L	180L	1100L	Units
Maximum Recurrent Peak Reverse Voltage	Vrrm	20	40	60	80	100	Volts
Maximum RMS Voltage	Vrms	14	28	42	56	70	Volts
Maximum DC Blocking Voltage	Vdc	20	40	60	80	100	Volts
Maximum Average Forward Rectified Current 0.2x0.2" (5.0x5.0mm) copper pad area, see Figure 1	IAV	1.0					Amps
Peak Forward Surge Current 8.3mS single half sine-wave superimposed on rated load (JEDEC Method)	IFSM	30.0					Amps
Maximum Forward Voltage at 1.0A (Note 1)	Vf	0.44 0.625 0.75			75	Volts	
Maximum DC Reverse CurrentTA= 25°Cat Rated DC Blocking VoltageTA= 100°C	lr	0.5 20.0					mA
Typical Junction Capacitance (Note 2)	Сл	250 125			25	pF	
Typical Thermal Resistance (Note 3)	Røja Røjl	85.0 20.0					°C/W
Operating Junction Temperature Range	TJ	-55 ~ +125					°C
Storage Temperature Range	Tstg	-55 ~ +150				°C	

Note 1. Pulse test:  $300\mu S$  pulse width, 1% duty cycle

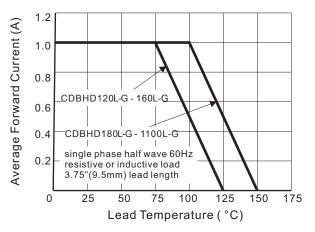
2. Measured at 1.0MHz and applied reverse voltage of 4.0 Volts

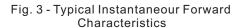
3. Thermal resistance from junction to ambient and from junction to lead P.C.B. mounted on 0.2x0.2"(5.0x5.0mm) copper pad areas.

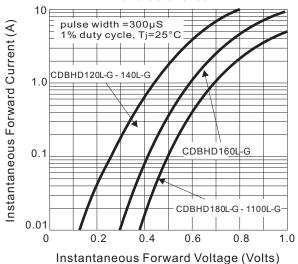


### Low VF Schottky Bridge Rectifiers

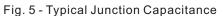
Fig.1 - Forward Current Derating Curve

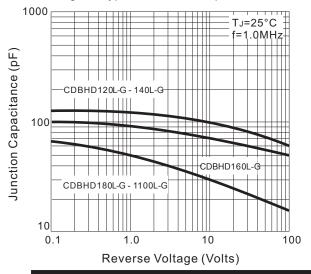


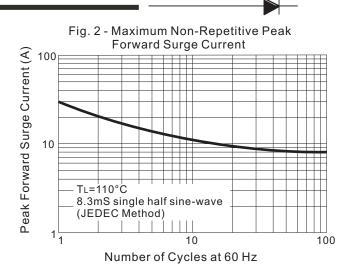




instantaneous i orward voltage (volta)







SMD DIOF

