imall

Chipsmall Limited consists of a professional team with an average of over 10 year of expertise in the distribution of electronic components. Based in Hongkong, we have already established firm and mutual-benefit business relationships with customers from, Europe, America and south Asia, supplying obsolete and hard-to-find components to meet their specific needs.

With the principle of "Quality Parts, Customers Priority, Honest Operation, and Considerate Service", our business mainly focus on the distribution of electronic components. Line cards we deal with include Microchip, ALPS, ROHM, Xilinx, Pulse, ON, Everlight and Freescale. Main products comprise IC, Modules, Potentiometer, IC Socket, Relay, Connector. Our parts cover such applications as commercial, industrial, and automotives areas.

We are looking forward to setting up business relationship with you and hope to provide you with the best service and solution. Let us make a better world for our industry!



Contact us

Tel: +86-755-8981 8866 Fax: +86-755-8427 6832 Email & Skype: info@chipsmall.com Web: www.chipsmall.com Address: A1208, Overseas Decoration Building, #122 Zhenhua RD., Futian, Shenzhen, China



Applications

• Mixer and detector

Features

- Low capacitance for usage beyond 40 GHz
- ZBD and low barrier designs
- P-type and N-type junctions
- Large bond pad chip design
- Chip products are Skyworks Green[™]



🚥 Silicon Schottky Diodes

Skyworks broad product portfolio includes Schottky diodes as packaged and bondable silicon chips, in addition to ceramic hermetic, chip on board, beam-lead, flip chip and plastic surface mount packaged devices for mixer or detector applications.

Skyworks series of Silicon Schottky diodes, CDB7619-000, CDB7620-000, CDB7630-000, CDB7631-000, CDB7621-000 and CDB7623-000 are optimized for use as detector and mixer diodes at frequencies from below 100 MHz to higher than 40 GHz. This family of products includes low and "zero bias detector (ZBD)" barrier height Schottky junctions with low junction capacitance and low series resistance. Schottky junctions are formed by depositing specific metals on either n-type-doped silicon (low barrier height) or on p-type-doped silicon (low or ZBD barrier height). The characteristics of the diode are determined by the type of metal deposited on the semiconductor material as well as the type of dopant in the semiconductor layer, among other parameters

Skyworks "Universal Chip" design features a 4-mil-diameter bond pad that is offset from the Schottky junction, preventing damage to the active junction that might occur as a result of wire bonding.

Applications

As power-sensing detectors, these Schottky diode chips all have the same voltage sensitivity so long as the output video impedance is much higher than the video resistance of the diode. Figure 1 shows the expected detected voltage sensitivity as a function of RF source impedance in an untuned circuit. Note that sensitivity is substantially increased by transforming the source impedance from 50 Ω to higher values. Maximum sensitivity occurs when the source impedance equals the video resistance. In a detector circuit operating at zero bias, depending on the video load impedance, a ZBD device with RV less than 10 k Ω may be more sensitive than a low-barrier diode with RV greater than 100 k Ω . Applying forward bias reduces the diode video resistance as shown in Figure 2. Lower video resistance also increases the video bandwidth but does not increase voltage sensitivity, as shown in Figure 3. Biased Schottky diodes have better temperature stability and also may be used in temperature compensated detector circuits.

P-type Schottky diodes generate lower 1/F noise and are preferred for Doppler mixers and biased detector applications. The bond pad for the P-type Schottky diode is the cathode. N-type Schottky diodes have lower parasitic resistance, R_s, and will perform with lower conversion loss in mixer circuits. The bond pad for the N-type Schottky diode is the anode.



Select products and sample/designer kits available for purchase online. www.skyworksinc.com



Electrical Specifications at 25 °C

			C, ⁽¹⁾ (pF)	R _τ ⁽²⁾ (Ω)	V _F @ 1 mA (mV)	V _B ⁽³⁾ (V)	R _v @ Zero Bias (kΩ)	Outline
Part Number	Barrier	Junction Type	Max.	Max.	Min.–Max.	Min.	Тур.	Drawing
CDC7630-000	ZBD	Р	0.25	30	135–240	1	5.5	571-006
CDC7631-000	ZBD	Р	0.15	80	150–300	2	7.2	571-006
CDB7619-000	Low	Р	0.1	40	275–375	2	735	571-006
CDB7620-000	Low	Р	0.15	30	250-350	2	537	571-006
CDF7621-000	Low	N	0.1	20	270–350	2	680	571-011
CDF7623-000	Low	N	0.3	10	240-300	2	245	571-011

1. C_j for low barrier diodes specified at 0 V. C_j for ZBDs specified at 0.15 V reverse bias.

2. R_{T} is the slope resistance at 10 mA. R_{s} Max. may be calculated from: $R_{s} = R_{T} - 2.6 \text{ x N}$.

3. V_{B}^{i} for low barrier diodes is specified at 10 μ A. V_{B}^{i} for ZBDs is specified at 100 μ A.

Typical Performance Data

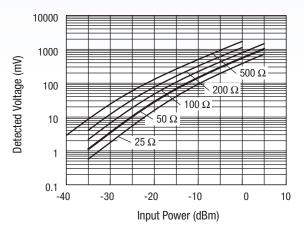


Figure 1. Detected Voltage vs. Input Power and RF Source Impedance

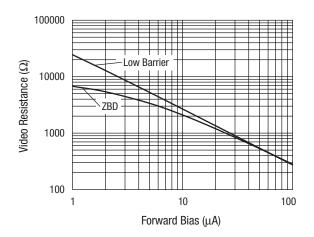


Figure 2. Video Resistance vs. Forward Bias Current

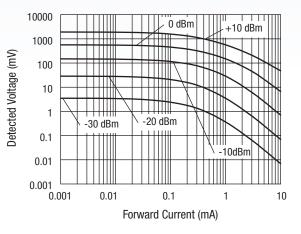
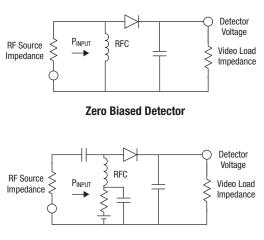


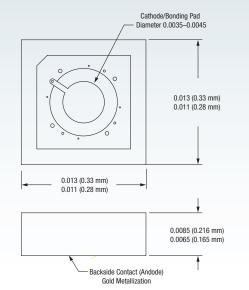
Figure 3. Detected Voltage vs. Forward Current



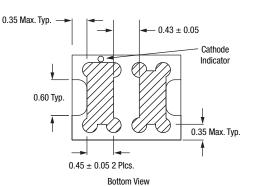
Biased Detector

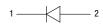
Outline Drawings

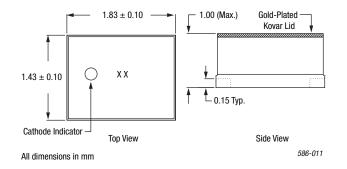
571-006 (Cathode Bond Pad), 571-011 (Anode Bond Pad)

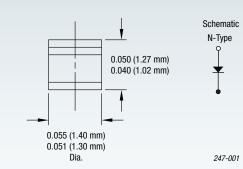




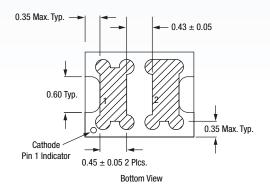


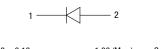


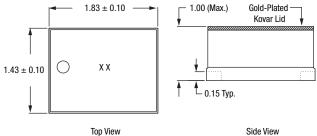




-109



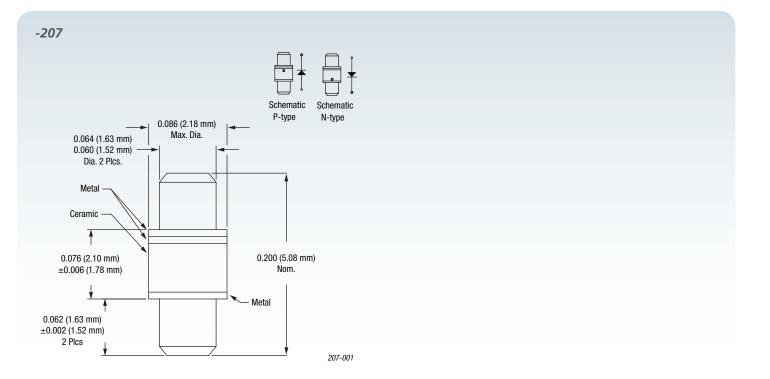




All dimensions in mm

585-006

-203



Application Notes

For additional information, please refer to the following Application Notes.

Diode Chips, Beam-Lead Diodes, Capacitors: Bonding Methods and Packaging

ESD Compliance Testing and Recommended Protection Circuits for GaAs Devices

Handling Precautions for Schottky Barrier Mixer and Detector Diodes

Mixer and Detector Diodes

Quality/Reliability



Through our Green Initiative,[™] we are committed to manufacturing products that comply with global government directives and industry requirements.

Skyworks is continuously innovating RF, analog and mixed-signal ICs. For the latest product introductions and information about Skyworks, visit our Web site at **www.skyworksinc.com**

For additional information on our broad overall product portfolio, please contact your local sales office or email us at **sales@skyworksinc.com**.

Skyworks Solutions, Inc. 20 Sylvan Road, Woburn, MA 01801 USA: (781) 376-3000 • Asia: 886 2 2735 0399 x 990 Europe: 33 (0)1 41443660 • Fax: (781) 376-3100 Email: sales@skyworksinc.com • www.skyworksinc.com

BRO376-09A SPrinted on Recycled Paper.

