

Chipsmall Limited consists of a professional team with an average of over 10 year of expertise in the distribution of electronic components. Based in Hongkong, we have already established firm and mutual-benefit business relationships with customers from, Europe, America and south Asia, supplying obsolete and hard-to-find components to meet their specific needs.

With the principle of "Quality Parts, Customers Priority, Honest Operation, and Considerate Service", our business mainly focus on the distribution of electronic components. Line cards we deal with include Microchip, ALPS, ROHM, Xilinx, Pulse, ON, Everlight and Freescale. Main products comprise IC, Modules, Potentiometer, IC Socket, Relay, Connector. Our parts cover such applications as commercial, industrial, and automotives areas.

We are looking forward to setting up business relationship with you and hope to provide you with the best service and solution. Let us make a better world for our industry!



Contact us

Tel: +86-755-8981 8866 Fax: +86-755-8427 6832

Email & Skype: info@chipsmall.com Web: www.chipsmall.com

Address: A1208, Overseas Decoration Building, #122 Zhenhua RD., Futian, Shenzhen, China







CENB1040

SL

Universal 40 Watt Series

ITE Switch-Mode Power Supply

- •100-240VAC Universal Input
- •Meets EISA2007, CEC Efficiency Level V, EU (EC) No 278/2009 Phase II
- ·Desktop Style
- ·Limited Power Source
- ·Certified to UL/EN60950-1, 2nd Edition
- •5V to 48V Single Output Models, up to 40W
- ·Modified and Custom Designs Available
- ·Regulated Output with Low Ripple
- •No Load Power Consumption <0.3W
- ·Impact-Resistant Polycarbonate Enclosure



3 Year Warranty







Specification	S All Specification	All Specifications are typical at nominal input, full load at 25°C unless otherwise stated.			
AC Input	100-240VAC, -/-10%, 47-63 Hz, 1∅	MTBF	>100,000 hours (calculated)		
Input Current	100VAC: 1.1A	Hold-up Time	18 ms min. @ 115Vac, 60 ms @ 230 Vac		
Inrush Current	60 A peak, 264 V, cold start	Overload Protection	Hiccup Mode		
Input Fuse	3.15A, 250V Internal Primary Current Fuse is provided	Short Circuit Protection	Hiccup Mode		
Efficiency	Meets EISA2007, CEC Efficiency Level V, EU (EC) No 278/2009 Phase II	Topology	Switching – Fixed Frequency Flyback		
Output Voltage	See chart	Safety Standards	EN/IEC/CSA/UL60950-1, 2 nd Edition, LPS		
Output Power	See chart	EMC	See chart below		
Ripple and Noise	1% pk-pk max., 20MHz BW	Dielectric Withstand	Input-Output: 4,242Vdc Input-GND: 1,500 Vac, Output-GND: 500Vdc		
Line & Load Voltage Regulation Line: +/- 1%, Load: +/-5%		Operating Temperature	0° to 40°C, no derating		
Transient Response 500µs max., 50% load step,		Storage Temperature	-30 to +85°C		
Minimum Load	Not required	Relative Humidity	5% to 95%, non-condensing		
Case Material	Black 94V0 Polycarbonate	Altitude	0 to 10,000 ft		
Case Dimension	s 102 x 60 x 32mm. See outline drawing	Output Cable	#18AWG (UL1185), 1,500mm, 2 conductor		
Weight	250g	Output Connector	2.5mm barrel type (Ault #3), center positive (+)		

EMC Specifications						
Conducted Emissions	EN55022 Class B, FCC Part 15, Class B.					
Radiated Emissions	EN55022 Class B, FCC Part 15, Class B.					
Line Frequency Harmonics	EN61000-3-2, Class A					
Voltage Fluctuations/Flicker	EN61000-3-3					
Static Discharge Immunity	EN61000-4-2, 6kV Contact Discharge, 8kV air discharge					
Radiated RF Immunity	EN61000-4-3, 3V/m.					
EFT/Burst Immunity	EN61000-4-4, 2kV/5kHz.					
Line Surge Immunity	EN61000-4-5, 1kV differential, 2kV common-mode					
Conducted RF Immunity	EN61000-4-6, 3Vrms					
Power Frequency Magnetic Field Immunity	EN61000-4-8, 3A/m					
Voltage Dip Immunity	EN61000-4-11, Criteria B					

CENB1040





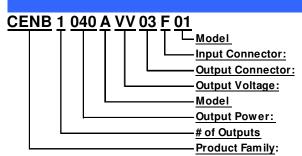
ITE Switch Mode Power Supply

3 Year Warranty

Model Number	Volts (V)	Output Current (max)	Max Watts	Ripple (Vp-p max)
CENB1040A0503F01	5 V	5.00 A	25.0 W	50mV
CENB1040A0903F01	9 V	4.00 A	36.0 W	90mV
CENB1040A1203F01	12 V	3.40 A	40.8 W	120mV
CENB1040A1503F01	15 V	2.76 A	40.5 W	150mV
CENB1040A1803F01	18 V	2.20 A	39.6 W	180mV
CENB1040A2403F01	24 V	1.70 A	40.8 W	240mV
CENB1040A4803F01	48 V	0.83 A	39.8 W	480mV

Notes: Part numbers above include #3 output connector and IEC320 C14 grounded input receptacle. See below for other options.

Model Number Key



"01" = Standard. "02" and higher indicates a modified model.

"F" = IEC320 C14 grounded, Other options available, see next page.

"03" = 2.5mm Barrel Type Connector. Other options available, contact factory.

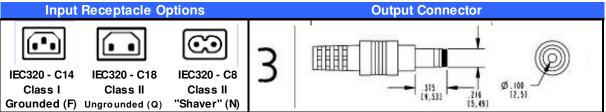
"05" = 5Vdc, "12" = 12Vdc, "24" = 24Vdc, etc.

"A" = Original Configuration

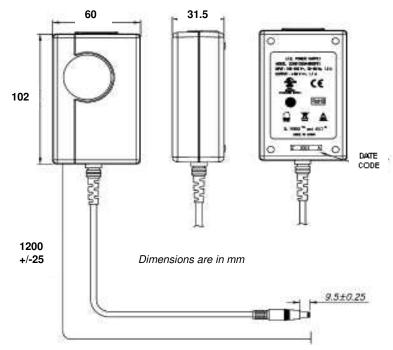
"040" = 40 Watts

"1" = Single Output

"C" = Commercial/ITE/Industrial, "E" = External, "NB" = Model Series Designator



Outline Drawing



Data Sheet © 2014 SL Power Electronics Corp. The information and specifications contained herein are believed to be correct at the time of publication. Rev. 10-30-2014 However, SL Power accepts no responsibility for consequences arising from reproduction errors or inaccuracies. Specifications are subject to change without notice.