

Chipsmall Limited consists of a professional team with an average of over 10 year of expertise in the distribution of electronic components. Based in Hongkong, we have already established firm and mutual-benefit business relationships with customers from, Europe, America and south Asia, supplying obsolete and hard-to-find components to meet their specific needs.

With the principle of "Quality Parts, Customers Priority, Honest Operation, and Considerate Service", our business mainly focus on the distribution of electronic components. Line cards we deal with include Microchip, ALPS, ROHM, Xilinx, Pulse, ON, Everlight and Freescale. Main products comprise IC, Modules, Potentiometer, IC Socket, Relay, Connector. Our parts cover such applications as commercial, industrial, and automotives areas.

We are looking forward to setting up business relationship with you and hope to provide you with the best service and solution. Let us make a better world for our industry!



Contact us

Tel: +86-755-8981 8866 Fax: +86-755-8427 6832

Email & Skype: info@chipsmall.com Web: www.chipsmall.com

Address: A1208, Overseas Decoration Building, #122 Zhenhua RD., Futian, Shenzhen, China









CER0137A

1960 MHz PCS BPF

Rev 0 - Origin Date: July 11, 2005 - Revision Date: July 11, 2005

Features

- Low Loss
- Low Ripple
- High Rejection

Description

Surface mount, silver (Ag) coated barium ceramic filter. Developed for use in 1900 MHz infrastructure applications.

Weight: 1.9 grams typical

Material: Filter is composed of a ceramic

block plated with Ag.

Filter complies with RoHS standards.



Electrical Specifications

Parameter	Frequency (MHz)	Typical @ 25ºC	Spec. @ 25ºC	Spec. 0°C to +70°C
Insertion Loss	1930 - 1990	0.8	1.6	1.8 dB max
Return Loss @ Port 1	1930 - 1990	14	10.5	10.0 dB min
Return Loss @ Port 2	1930 - 1990	14	10.5	10.0 dB min
Passband Ripple	1930 - 1990	0.05	0.3	0.5 dB max / 3.75 MHz
Attenuation:	1780 - 1840	32	30	30.0 dB min
	2080 - 2140	33	30	30.0 dB min
Power into any port			2 Watt max	

Note: Supplier shall test each filter to the critical electrical specifications of the above table. Any subsequent audits may deviate from in value due to measurement repeatability among different test systems. Such deviations shall not exceed the following limits:

Specification Allowance

Insertion Loss 0.1 dB
Return Loss 1.0 dB
Stopbands 1.0 dB

^{**}This product is covered by one or more of the following U.S. and foreign patents including: US 4,692,726;US 4,742,562; US 4,800,348;US 4,829,274;US 5,146,193;EP 0573597;FR 0573597;FR 0573597;JP 508149/92;KR 142171;US 5,162,760;US 5,218,329;US 5,250,916;US 5,221,109;US 5,488,335;CA 2114029;FR 9306297;GB 2273393;JP 3205397;KR 115113;CN 93106228 4;US 5,512,866;EP 0706719;DE 0706719;DE 0706719;CB 0706719;C

[•]CTS Corporation 2006 reserves all copyrights in the layout, design and configuration of the patterns on this product."



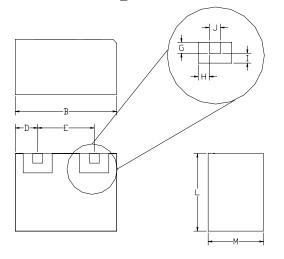
CER0137A

1960 MHz PCS BPF

Rev. X4VH

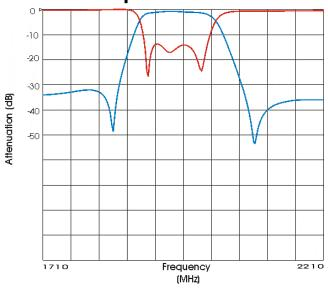
Mechanical Drawing

Rev 0 - Origin Date: July 11, 2005 - Revision Date: July 11, 2005



Dim	Nominal (mm)	Tolerance (mm) +/- or max	
Α			
В	14.74	max	
С			
D	1.61	0.13	
Е	11.38	0.13	
F			
G	1.02	0.13	
Н	0.64	0.13	
ı	0.64	0.13	
J	1.02	0.13	
K			
L	5.28	max	
M	6.0	max	

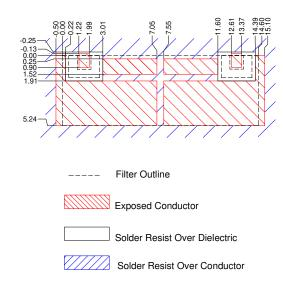
Electrical response



UNITS SPECIFICATI

330

PCB Layout



Packaging and Marking



mm

mm

 $\mathbf{m}\mathbf{m}$

kg

ea.

DIMENSION


PITCH (Po)

WIDTH, (Wo)

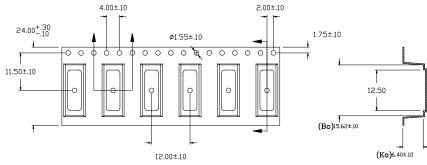
REEL DIAMETER

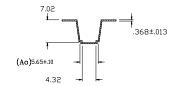
REEL WEIGHT

REEL QUANTITY



į		
ON		





Document No. 008-0256-0 Page 2 of 2